PLANNING GUIDE

# PLANNING GUIDE 610mm COLUMN REFRIGERATOR & FREEZER SINGLE PRODUCT INSTALL

10/10/2018

FISHER & PAYKEL

## **CONTENTS**

# 610mm Integrated Column Refrigerator and Freezer with Stainless Steel Door panels

Model Nos:

Right Hinge Fridge RS6121SR1 / RS6121SRK1 Right Hinge Freezer RS6121FLJ1 / RS6121FLJK1 Stainless Steel Door Panel RD6121R10D Handle AHD3-RD21

Stainless Steel Toekick Panel AKRS06110

Stainless Steel Toekick Panel AKRS06110

Left Hinge Fridge RS6121SL1 / RS6121SLK1 Left Hinge Freezer RS6121FLJ1 / RS6121FLJK1 Stainless Steel Door panel RD6121L10D Handle AHD3-RD21

Product & Cavity Dimensions 3

Door Opening & Clearance Dimensions 4

Hinge Range of Movement 7

Cavity Preparation 9

Max Distance of Hose & Cord 12

# 610mm Integrated Column Refrigerator and Freezer for Custom Door panels

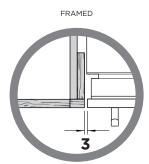
Model Nos:

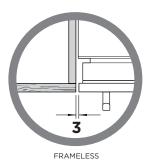
Right Hinge Fridge RS6121SR1 / RS6121SRK1 Right Hinge Freezer RS6121FRJ1 / RS6121FRJK1

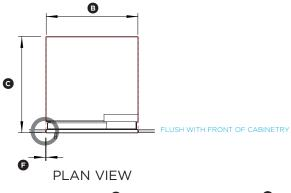
Left Hinge Fridge RS6121SL1 / RS6121SLK1 Left Hinge Freezer RS6121FLJ1 / RS6121FLJK1

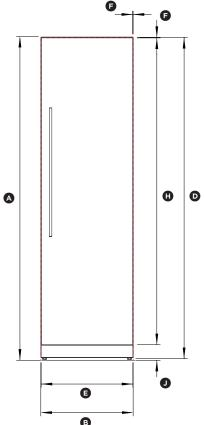
	page
roduct & Cavity Dimensions	5
Poor Opening & Clearance Dimensions	6
linge Range of Movement	7
custom Panel Dimensions	8
avity Preparation	9
custom Panel Preparation	11
1ax Distance of Hose & Cord	12

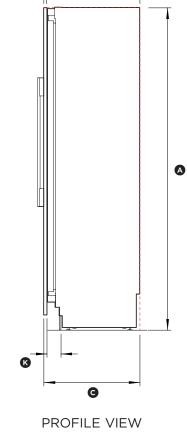
Note: This guide shows specifications for right hinge models. For left hinge models, door related specifications are mirrored.











G

FRONT VIEW

## FISHER & PAYKEL

# PRODUCT & CAVITY DIMENSIONS 610mm Integrated Column Fridge / Freezer

Model nos:

## RS6121SRK1 / RS6121FRJK1

with Stainless Steel Door panel RD6121R10D, Handle AHD3-RD21 and Stainless Steel Toekick Panel AKRS06110

NOTE: Left hand hinge model is a mirrored version of image

## RS6121SLK1 / RS6121FLJK1

with Stainless Steel Door Panel RD6121L10D, Handle AHD3-RD21 and Stainless Steel Toekick Panel AKRS06110

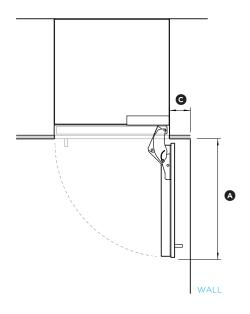
Cavity Dimensions	mm
Overall height of cavity	2134
Overall width of cavity	610
Minimum overall depth (shallow) of cavity when services are located outside of cavity	635
Minimum overall depth (deep) of cavity when services are located at rear of cavity	650

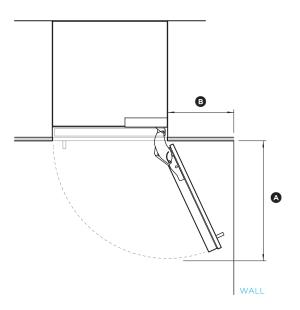
Product Dimensions	mm
Overall height of product	2134
Overall width of product	603
Minimum cabinetry gap clearance from edge of door panel	3
Overall depth of product (excl. door front panel)	610
Height of door front panel	2029
① Depth of door front panel (excludes handles)	19
① Height of toekick*	102
Depth of toekick (excl. door front and toekick panels)	68 - 101

 $<sup>^{*}</sup>$ Standard toe kick height is 102mm with the optional stainless door panel.

## INDICATES CAVITY CLEARANCES -----

DATE: 10.10.2018





90° DOOR OPENING

115° DOOR OPENING [FULL ROTATION]

## FISHER & PAYKEL

# DOOR OPENING CLEARANCE DIMENSIONS 610mm Integrated Column Fridge / Freezer

Model nos:

RS6121SRK1 / RS6121FRJK1 with Stainless Steel Door panel RD6121R10D and Handle AHD3-RD21

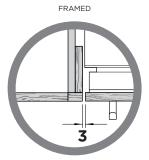
NOTE: Left hand hinge model is a mirrored version of image

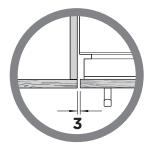
RS6121SLK1 / RS6121FLJK1 with Stainless Steel Door panel RD6121L10D and Handle AHD3-RD21

Door Opening & Clearance Dimensions	mm
(A) Depth of door (90° open) measured from front of door	660
Minimum door clearance to adjacent wall* (115° - full internal access)	356
© Minimum door clearance to adjacent wall* (90° - reduced internal access)	110

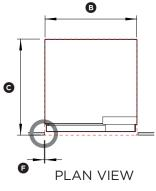
<sup>\*</sup> Measured from front cabinetry edge.

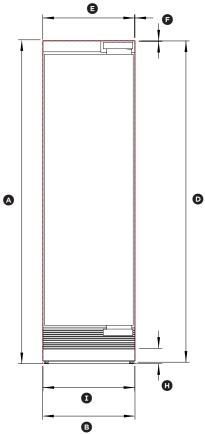
## DATE: 10.10.2018



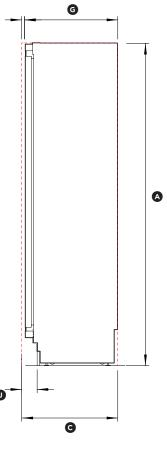


FRAMELESS









PROFILE VIEW

# PRODUCT & CAVITY DIMENSIONS 610mm Integrated Column Fridge / Freezer

Model nos:

## RS6121SRK1 / RS6121FRJK1

NOTE: Left hand hinge model is a mirrored version of image

show

## RS6121SLK1 / RS6121FLJK1

Cavity Dimensions	mm
Overall height of cavity	2134
Overall width of cavity	610
© Minimum overall depth (shallow) of cavity when services are located outside of cavity*	635
Minimum overall depth (deep) of cavity when services are located at rear of cavity*	650

\* Assumes a door panel thickness of 19mm

Total front panel width with required gaps at sides = 610mm (Refer custom panel dimensions – panel width + 2 x  $(\bar{F})$  cabinetry gaps).

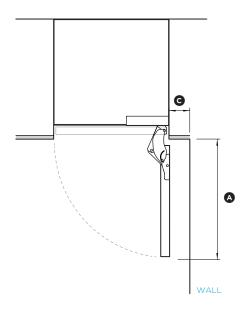
Product Dimensions	mm
Overall height of product	2134
© Overall width of product	603
© Minimum cabinetry gap clearance from edge of custom panels**	3
Overall depth of product (excl. door front panel)	610
Height of toekick**	50 - 152
Width of toekick**	607
① Depth of toekick** (excl. door front and toekick panels)	68 - 101

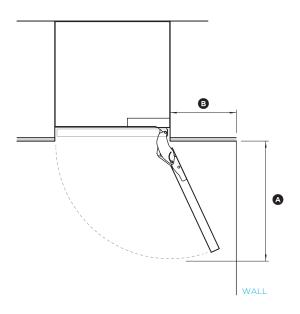
\*\* For custom panel dimensions refer to page 8.

Door panel and custom toekick panel to be manufactured and fitted by cabinetmaker. Door panel thickness min 16mm - max 25mm.

## INDICATES CAVITY CLEARANCES -----

DATE: 10.10.2018





90° DOOR OPENING

115° DOOR OPENING [FULL ROTATION]

## FISHER & PAYKEL

# DOOR OPENING CLEARANCE DIMENSIONS 610mm Integrated Column Fridge / Freezer

Model nos:

## RS6121SRK1 / RS6121FRJK1

NOTE: Left hand hinge model is a mirrored version of image

shown

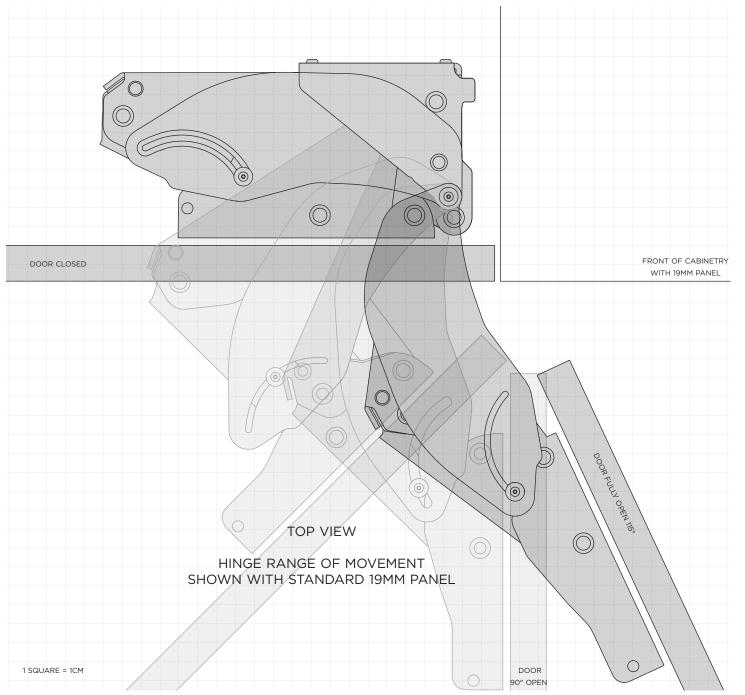
## RS6121SLK1 / RS6121FLJK1

mm
660
356
110

<sup>\*</sup> Does not include the custom door panels or handles to be manufactured and fitted by cabinetmaker.

## DATE: 10.10.2018

<sup>\*\*</sup> Measured from front cabinetry edge.



## CUSTOM PANEL PREPARATION - HINGE 610mm Integrated Column Fridge / Freezer

Model nos:

## RS6121SRK1 / RS6121FRJK1

NOTE: Left hand hinge model is a mirrored version of image

shown

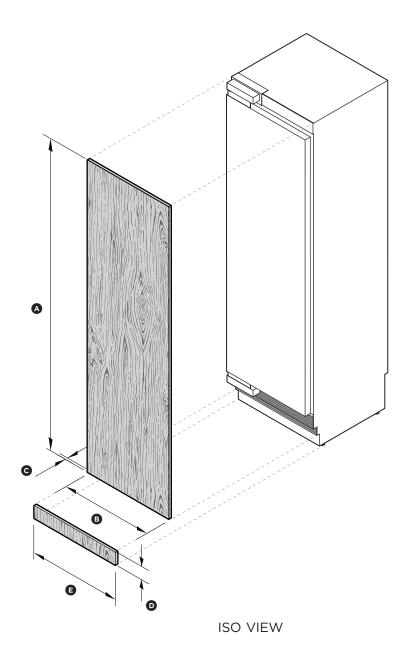
RS6121SLK1 / RS6121FLJK1

#### Dwg & Dxf Files

Dwg and Dxf files of the panel preparation are available within the download folder for this product and can be found on http://thekitchentools.fisherpaykel.com

## Door Hinge - Hettich K05

## DATE: 10.10.2018



# CUSTOM PANEL DIMENSIONS 610mm Integrated Column Fridge / Freezer

Model nos:

## RS6121SLK1 / RS6121FLJK1

NOTE: Right hand hinge model is a mirrored version of image

## RS6121SRK1 / RS6121FRJK1

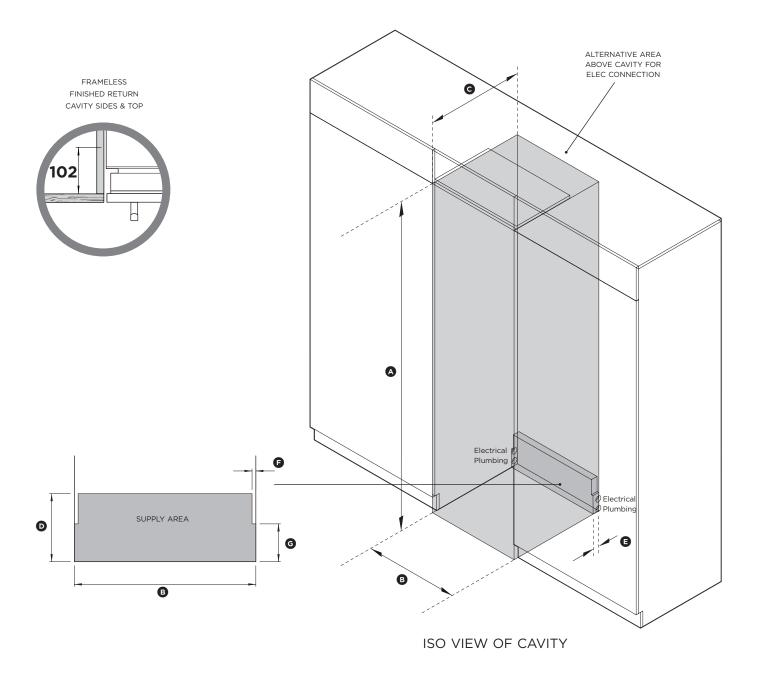
Custom Panel Dimensions*	mn
Height of door panel	1978 - 2080
Width of door panel - single install     Width of door panel - dual install	603 603
Maximum depth of custom panel	min 10 max 25
Height of toekick panel**	50 - 152
© Width of toekick panel	60
Maximum weight of door panel***	

<sup>\*</sup> Custom door panels, toekick and handles to be manufactured / fitted by cabinetmaker.

## DATE: 10.10.2018

<sup>\*\*</sup> The bottom grille can be reduced to allow for a higher toekick. Adjust the height of the door panel accordingly.

<sup>\*\*\*</sup> Includes weight of handle.



## CAVITY PREPARATION - FRAMELESS 610mm Integrated Column Fridge / Freezer

Model nos:

## RS6121SRK1 / RS6121FRJK1

NOTE: Left hand hinge model is a mirrored version of image

show

RS6121SLK1 / RS6121FLJK1

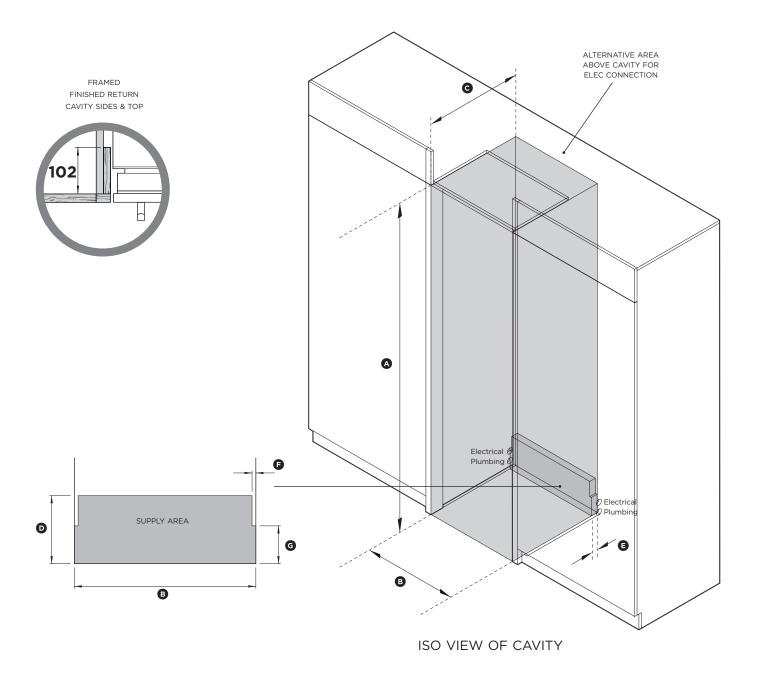
#### IMPORTANT!

For ease of installation, ensure cavity has consistent dimensions top to bottom and left to right.

are located outside of cavity* Minimum overall depth (deep) of cavity when services are located at rear of cavity* Minimum required finished return  *Assumes a door panel depth of 19mm.  Electrical / Plumbing Supply Dimensions	mm 2134 610 635 650
Overall width of cavity     Minimum overall depth (shallow) of cavity when services are located outside of cavity*     Minimum overall depth (deep) of cavity when services are located at rear of cavity*  Minimum required finished return  *Assumes a door panel depth of 19mm.  Electrical / Plumbing Supply Dimensions	610 635 650
Minimum overall depth (shallow) of cavity when services are located outside of cavity*     Minimum overall depth (deep) of cavity when services are located at rear of cavity*  Minimum required finished return  *Assumes a door panel depth of 19mm.  Electrical / Plumbing Supply Dimensions	635
are located outside of cavity* Minimum overall depth (deep) of cavity when services are located at rear of cavity* Minimum required finished return  *Assumes a door panel depth of 19mm.  Electrical / Plumbing Supply Dimensions	650
are located at rear of cavity*  Minimum required finished return  *Assumes a door panel depth of 19mm.  Electrical / Plumbing Supply Dimensions	
*Assumes a door panel depth of 19mm.  Electrical / Plumbing Supply Dimensions	102
Electrical / Plumbing Supply Dimensions	
	mm
Overall height of supply area	229
© Overall depth of supply area	25
Width of notch in supply area (both sides)	13
Height of sides of supply area (both sides)	127
Specifications	
Electrical	
Supply 115 VAC,	60 Hz
Service 10 amp	circuit
Plumbing	
Supply 1/4" (6mm) comp. stainless steel braided with ac	
Pressure min 150 kPa (2 max 827 kPa (120 psi) @ 20°C (	2 nci)

NOTE: Connections may be located in an adjacent cabinet to either side of the fridge.

## DATE: 10.10.2018



## CAVITY PREPARATION - FRAMED 610mm Integrated Column Fridge / Freezer

Model nos:

## RS6121SRK1 / RS6121FRJK1

NOTE: Left hand hinge model is a mirrored version of image

show

RS6121SLK1 / RS6121FLJK1

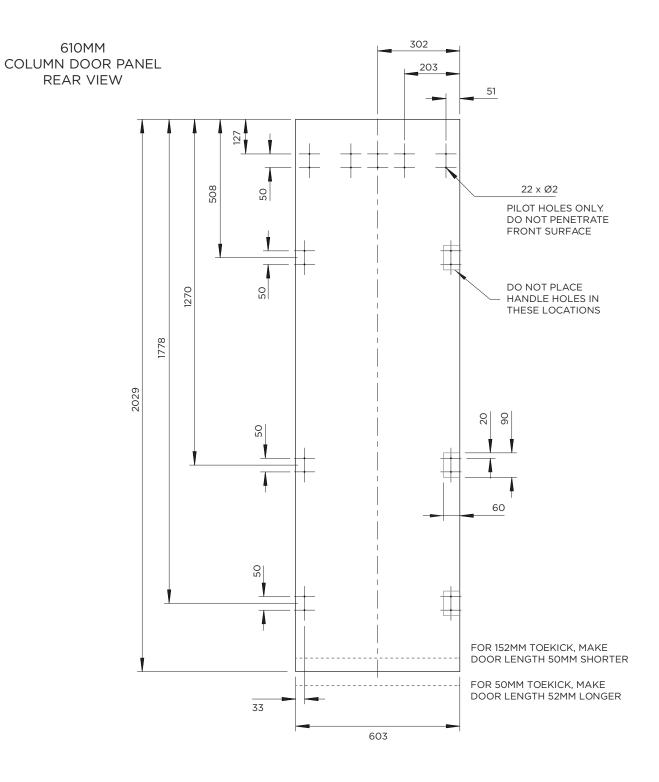
#### IMPORTANT!

For ease of installation, ensure cavity has consistent dimensions top to bottom and left to right.

Minimum Cavity Dimensi	ons	mm
<ul> <li>Overall height of cavit</li> </ul>	у	2134
Overall width of cavity	,	610
are located outside of	th (deep) of cavity when services	635 650
Minimum required finishe	d return	102
*Assumes a door panel d	epth of 19mm.	
Electrical / Plumbing Su	oply Dimensions	
Overall height of supp	ly area	229
© Overall depth of supp	ly area	25
F Width of notch in supply area (both sides)		13
Height of sides of sup	ply area (both sides)	127
Specifications	-	
Electrical		
Supply	11:	5 VAC, 60 Hz
Service	1	0 amp circuit
Plumbing		
Supply	1/4" (6mm) comp. stainless steel	braided hose with adaptor
Pressure	min 150 max 827 kPa (120 psi) @	) kPa (22 psi) 20°C (68°F)

NOTE: Connections may be located in an adjacent cabinet to either side of the fridge.

## DATE: 10.10.2018



# CUSTOM PANEL PREPARATION 610mm Integrated Column Fridge / Freezer

Model nos:

## RS6121SRK1 / RS6121FRJK1

NOTE: Left hand hinge model is a mirrored version of image

show

RS6121SLK1 / RS6121FLJK1

#### **Custom Panel Preparation**

Dimensions are shown in millimetres (mm).

Dimensions apply for the preparation and installation of custom panels

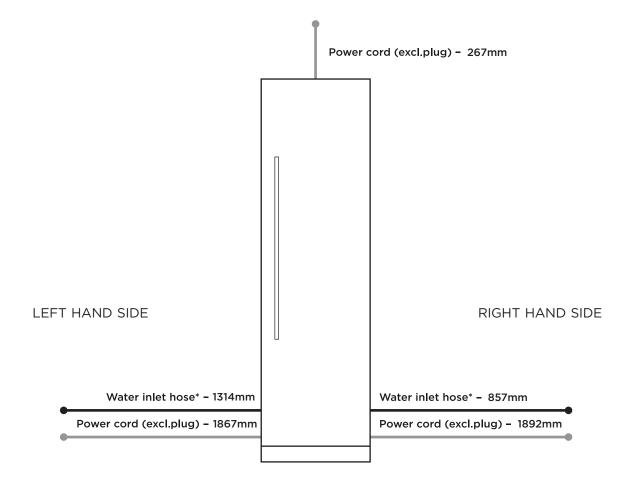
#### Handles

Ensure handle screw heads are countersunk into back of panel to avoid interfering with hanging bracket, and clear of side brackets as indicated.

## Dwg & Dxf Files

Dwg and Dxf files of the panel preparation are available within the download folder for this product and can be found on http://thekitchentools.fisherpaykel.com

## DATE: 10.10.2018



## POWER AND WATER CONNECTIONS 610mm Columns Built-In Fridge

Model nos:

RS6121SRK1 / RS6121FRJK1 RS6121SLK1 / RS6121FLJK1

\* Water inlets apply to freezers only

## DATE: 10.10.2018