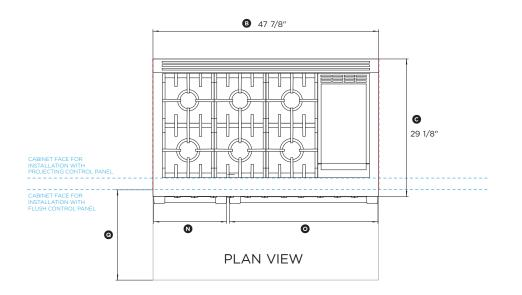
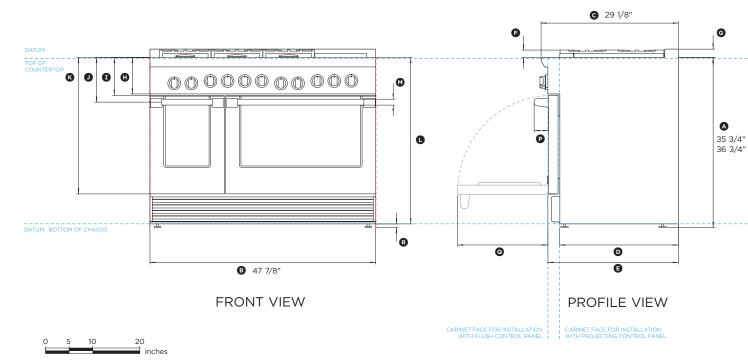
DATA SHEET

48" Professional Range





Model no: RGV2-486GD-N, RGV2-486GD-L RDV2-486GD-N, RDV2-486GD-L

(refer page 3 for metric measurements)

Product Dimensions
Overall height of range (from floor to cooktop, excluding grates and vent trim)
Overall width of range
Overall depth of range (excluding handle and dials)
Depth from rear of chassis to cabinetry face - projecting
Depth from rear of chassis to cabinetry face - flush
B Height from countertop to top of pan supports
B Height from countertop to top of vent trim
Height from countertop to bottom of control panel
D Height from countertop to top of door
D Height from countertop to center of handle
B Height from countertop to bottom of door
D Height from countertop to bottom of chassis
Thickness of handles (not including standoffs)
Width of left handle (including standoffs)
Width of right handle (including standoffs)
Depth of handle (measured from front of door)
Depth of open door to cabinetry face - flush
B Adjustable feet height

Cavity Dimensions	in
Overall height of cavity	min 35 3/4" max 36 3/4"
Overall width of cavity	min 48"
Overall depth of cavity for projecting control panel Overall depth of cavity for flush control panel	max 25 1/8" max 2711/16"

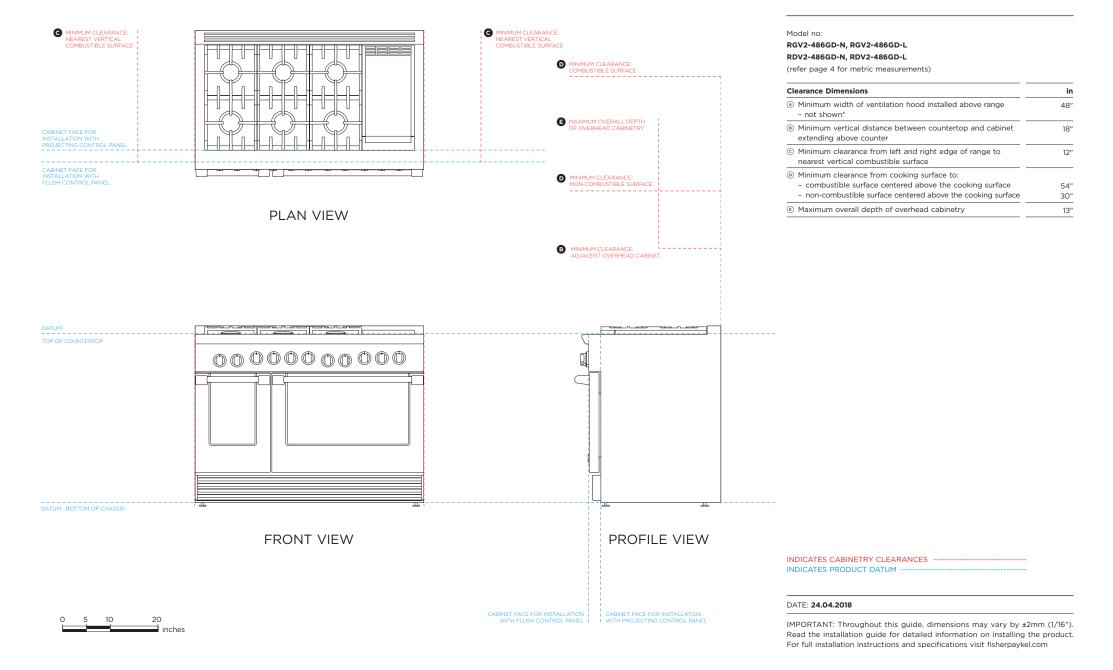
INDICATES PRODUCT DATUM -----

DATE: 24.04.2018

IMPORTANT: Throughout this guide, dimensions may vary by $\pm 2mm$ (1/16"). Read the installation guide for detailed information on installing the product. For full installation instructions and specifications visit fisherpaykel.com

DATA SHEET

48" Professional Range

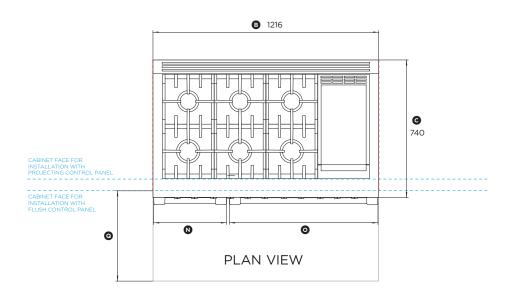


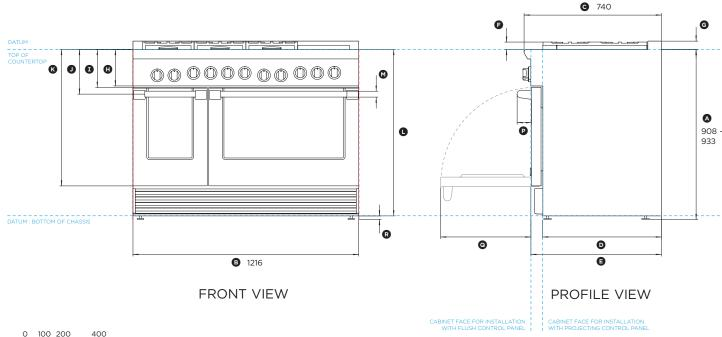
DATA SHEET

48" Professional Range

Model no:

RGV2-486GD-N, RGV2-486GD-L RDV2-486GD-N, RDV2-486GD-L





Product Dimensions	mm
Overall height of range (from floor to cooktop,	min 908
excluding grates and vent trim)	max 933
Overall width of range	1216
Overall depth of range (excluding handle and dials)	740
Depth from rear of chassis to cabinetry face - projecting	638
Depth from rear of chassis to cabinetry face - flush	703
Height from countertop to top of pan supports	40
B Height from countertop to top of vent trim	45
Height from countertop to bottom of control panel	196
D Height from countertop to top of door	204
D Height from countertop to centre of handle	240
B Height from countertop to bottom of door	734
D Height from countertop to bottom of chassis	895
Thickness of handles (not including standoffs)	32
Width of left handle (including standoffs)	393
Width of right handle (including standoffs)	801
Depth of handle (measured from front of door)	77
Depth of open door to cabinetry face - flush	486
8 Adjustable feet height	

Cavity Dimensions	mm
Overall height of cavity	min 908
	max 933
Overall width of cavity	min 1219
Overall depth of cavity for projecting control panel	max 638
Overall depth of cavity for flush control panel	max 703

INDICATES PRODUCT DATUM ------

DATE: 24.04.2018

IMPORTANT: Throughout this guide, dimensions may vary by ±2mm (1/16"). Read the installation guide for detailed information on installing the product. For full installation instructions and specifications visit fisherpaykel.com

DATA SHEET

48" Professional Range

