### FISHER & PAYKEL

### **SPECIFICATION GUIDE**

# SINGLE DISHDRAWER™ DISHWASHER, SANITISE SERIES 7, CONTEMPORARY STYLE





### **OVERVIEW**

With room to fit full-sized plates, this DishDrawer $^{\text{\tiny{M}}}$  can be placed anywhere in your kitchen, for loading dishes with less bending.

### MODELS

Single DishDrawer™ Dishwasher, Sanitise Stainless Steel DD60SCX9

Single DishDrawer™ Dishwasher, Sanitise White DD60SCW9

#### **FEATURES**

- DishDrawer™ Dishwashers are designed to match the
  Fisher & Paykel family of kitchen appliances
- Six wash programs, from delicate to heavy to suit any load
- Quick, Sanitise and Extra Dry provide extra wash options
- 4 Flexible racking allows you to customise internal shelves to suit your needs

### ACCESORIES

- ① Cutlery basket
- 2 Knife clip and multipurpose clip

### SERIES & STYLE

Series 7 Contemporary Style

## FISHER & PAYKEL

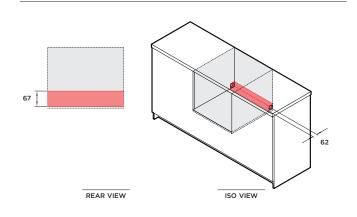
### **SPECIFICATION GUIDE**

# SINGLE DISHDRAWER™ DISHWASHER, SANITISE SERIES 7, CONTEMPORARY STYLE

### **SPECIFICATIONS**

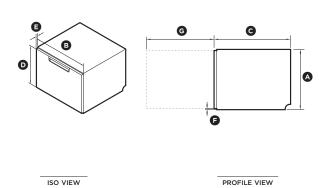
Model No.	DD60SCX9, DD60SCW9
Dimensions	H 410mm x W 599mm x D 573mm
Weight	32kg
Electrical	
Supply	220-240V, 50Hz
Service	4.2A
Receptacle	3 pin earthing-type
Plumbing	
Supply	3/4" BSP (GB20) to suit flat washer.
Pressure	max. 1 MPa (145 psi), min. 0.03 MPa (4.3 psi)

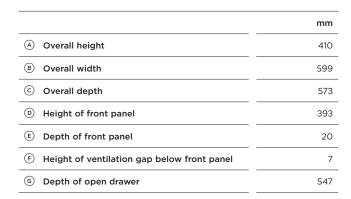
### PLUMBING AND ELECTRICAL



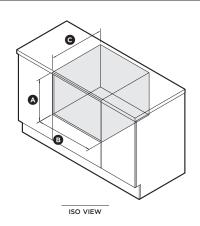
Service outlet at rear extends both sides, hoses and cords can be routed to either or both sides.

### PRODUCT DIMENSIONS





### CAVITY DIMENSIONS: STANDARD INSTALLATION



	mm
Overall height	min 412
Overall width	600
© Overall depth*	580

\*Includes front panels