FISHER & PAYKEL

PRELIMINARY SPECIFICATION GUIDE

INTEGRATED RANGEHOOD SERIES 7





OVERVIEW

High-quality, integrated insert rangehoods seamlessly blend with cabinetry and can be installed in a variety of kitchen layouts. With three fan speeds, plus a boost function, powerful extraction quickly removes odours and steam. Enjoy seamless operation with Wi-Fi enabled remote control and Bluetooth Hood to Hob connectivity.

MODELS

Integrated Rangehood, 60cm HP60IDCHX4

Integrated Rangehood, 90cm HP90IDCHX4

SERIES & STYLE

Series 7 Integrated

FEATURES

- ① Seamlessly integrated
- ② Wi-Fi enabled for remote control and notifications through the SmartHQ[™] app and Bluetooth connectivity
- ③ Powerful 750m3/hr maximum airflow
- Energy-efficient LED lighting creates a warm (or cold), even glow
- (5) Sleek black glass finish with real stainless steel frame
- (6) Three fan speeds plus a boost function
- Automatic alert works as a reminder to clean filters for optimal performance
- (a) Removable, easy-to-clean filters that effectively trap grease
- Delayed turn off

*Selected markets and models

OPTIONAL ACCESSORIES

- ① Roof Ducting PD-RHK150T
- ② Eave Ducting PD-RHK15OE
- ③ Side Wall Ducting PD-RHK15OW
- ④ Recirculation Carbon Filter 792481
- S Aluminium Filter 792942 for HP60IDCHX4
- 6 Aluminium Filter 792943 for HP90IDCHX4

90002739 Date: 15.12.2022 | Product specifications may vary from those shown in this Preliminary Specification Guide. This document is superseded and will become obsolete upon launch of the product. This Preliminary Specification Guide should not be used as installation guidance for any product. Further information is required to safely and correctly install the products featured here. Specific installation guidance will be available with the product on delivery and on our website fisherpaykel.com

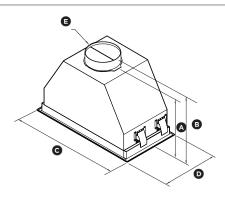
FISHER & PAYKEL

PRELIMINARY SPECIFICATION GUIDE

60CM INTEGRATED RANGEHOOD SERIES 7

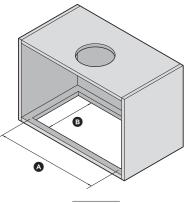
SPECIFICATIONS			
Model No.	HP60IDCHX4		
Dimensions	H 361mm x W 530mm x D 280mm		
Weight	8.2kg		
Minimum distance above cooktops	600 - 750mm		
Electrical			
Supply	220-240VAC, 50Hz		
Receptacle	3-pin plug		
Light source			
Туре	Bi colour LED strip		
Temperature	4000К		

PRODUCT DIMENSIONS



ISO VIEW

CAVITY DIMENSIONS: STANDARD INSTALLATION



ISO VIEW

mm 500 260

mm		
316	Width of cutout	
361	B Depth of cutout	
	Note: We recommend the cabinet has a door or service panel that can	be easily opened

Note: We recommend the cabinet has a door or service panel that can be easily opened to access the power connection.

		mm
A	Overall height of rangehood without ducting adapter	316
в	Overall height of rangehood withducting adapter	361
©	Overall width of rangehood	530
D	Overall depth of rangehood (excl. cabinetry front panel)	280
E	Diameter of ducting adaptor	150

90002739 Date: 28.11.2022 | Product specifications may vary from those shown in this Preliminary Specification Guide. This document is superseded and will become obsolete upon launch of the product. This Preliminary Specification Guide should not be used as installation guidance for any product. Further information is required to safely and correctly install the products featured here. Specific installation guidance will be available with the product on delivery and on our website fisherpaykel.com

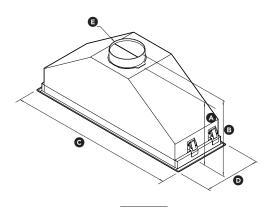
FISHER & PAYKEL

PRELIMINARY SPECIFICATION GUIDE

90CM INTEGRATED RANGEHOOD SERIES 7

SPECIFICATIONS		
Model No.	HP90IDCHX4	
Dimensions	H 361mm x W 830mm x D 280mm	
Weight		
Minimum distance above cooktops	Electric: 600 – 750mm	
Electrical		
Supply	220-240VAC, 50Hz	
Receptacle	3-pin plug	
Light source		
Туре	Bi colour LED strip	
Temperature	4000K	

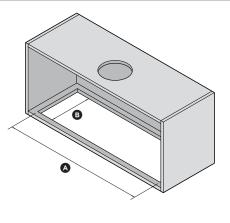
PRODUCT DIMENSIONS



ISO VIEW

		mm
A	Overall height of rangehood without ducting adapter	316
в	Overall height of rangehood withducting adapter	361
©	Overall width of rangehood	830
D	Overall depth of rangehood (excl. cabinetry front panel)	280
E	Diameter of ducting adaptor	150

CAVITY DIMENSIONS: STANDARD INSTALLATION



ISO VIEW

		mm
A	Width of cutout	800
в	Depth of cutout	260

Note: We recommend the cabinet has a door or service panel that can be easily opened to access the power connection.

90002739 Date: 28.11.2022 | Product specifications may vary from those shown in this Preliminary Specification Guide. This document is superseded and will become obsolete upon launch of the product. This Preliminary Specification Guide should not be used as installation guidance for any product. Further information is required to safely and correctly install the products featured here. Specific installation guidance will be available with the product on delivery and on our website fisherpaykel.com