# 91CM FREESTANDING COOKER, INDUCTION

# PLANNING GUIDE

RIV3-915

FISHER & PAYKEL

This comprehensive Planning Guide provides you with the framework and tools to achieve your desired design outcome with Fisher & Paykel appliances. In this guide, you will find a range of conceptual, detailed, and dimensional product information to bring your ideas to life and create spaces that truly reflect your vision.

#### CONTENTS

CONCEPT DESIGN	PAGE	DEVELOPED AND DETAILED DESIGN	PAGE
Specification Guide	3	Data Sheet	6
Freestanding Cooker, Induction, 91cm	4	Freestanding Cooker, Induction, 91cm	7

## **SPECIFICATION GUIDE**



#### OVERVIEW

This 91cm Freestanding Cooker with Induction Cooktop offers the best of both worlds. Enjoy the instant-response, easy to clean and energy efficiency of induction cooking while the generous 136L total capacity oven offers plenty of space to cook multiple dishes at once. Easy-to-use, it has an intuitive touchscreen display, pairing powerful functionality with a singular aesthetic treatment.

#### PRODUCTS

#### RIV3-915

Freestanding Cooker, Induction, 91cm 5 Zones, with SmartZone, Self-cleaning

#### FEATURES

- ① Generous size perfect for larger kitchens
- ② Five induction cooking zones, which can be paired to form two large SmartZones
- Guided cooking using a touchscreen makes it simple to cook by food, function or recipe
- Less heat is wasted during induction cooking as only the cookware is heated, not the cooktop surface
- 5 Single glass cooking surface can be easily wiped clean
- Cooktop remains cool to touch until a pot or pan is placed on the surface
- ② LED halo-illuminated dials provide information at a glance



SERIES & STYLE	ACCESSORIES
Series 9 Professional	(1) Food probe
	Grill pan
	③ Grill rack
	<ul> <li>Full-extension telescopic racks</li> </ul>

The models shown in this Planning Guide may not be available in all markets and are subject to change at any time. Product specifications may vary from those shown. This Planning Guide should not be used as installation guidance for any product. Further information is required to safely and correctly install the products featured here. Specific installation guidance will be available on our website fisherpaykel.com

FISHER & PAYKEL

90003297B

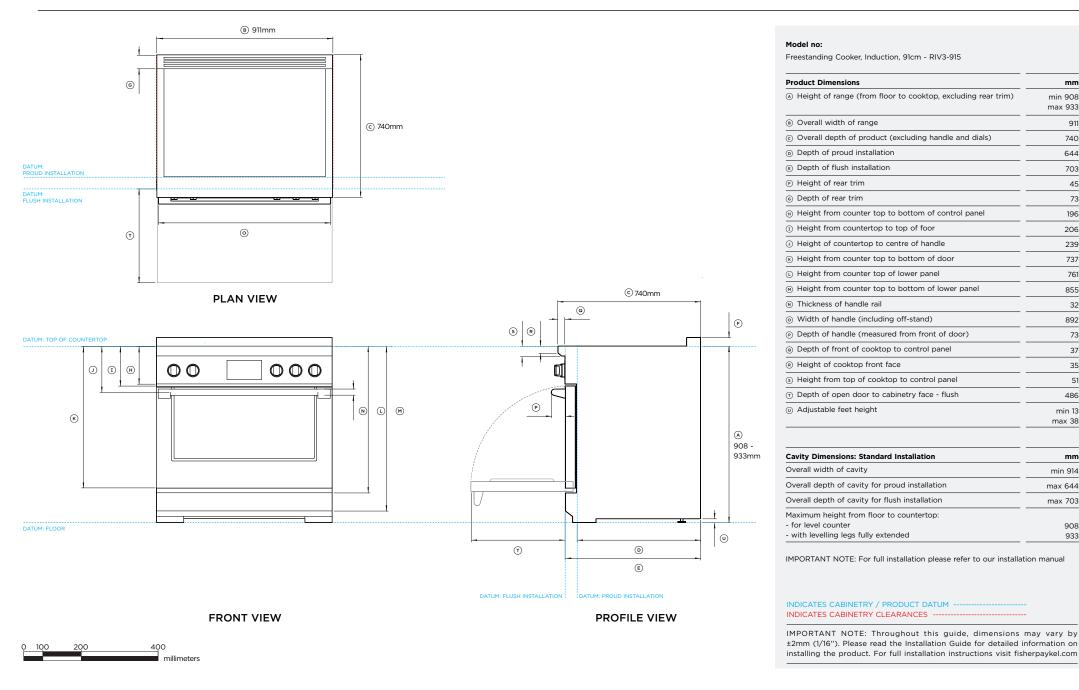
SP		PRODUCT DIMENSIONS		CAVITY DIMENSIONS: STANDARD INSTALL	ATION
Model No. Dimensions Weight Packaged Unpackaged	RIV3-915 H 908 - 933mm W 911mm D 740mm 200kg 176kg				
Total Oven Capacity Door Clearance	136L 486mm				
Electrical	·				
Supply	220-240 V, 50 Hz	$\checkmark$		8	
Service	50 A				
Connection	Terminal Block	ISO VIEW		ISO VIEW	
		<ul> <li>Overall height (from floor to cooktop,</li> </ul>	mm min 908 max 933	Overall height of cavity*	<b>mm</b> 908 933
		excl. vent trim) B Overall width	911	Overall width	914
		© Overall depth (excl. handles and dials)	740	<ul> <li>Minimal depth of cavity</li> <li>Proud installation</li> <li>Flush installation</li> </ul>	644 703
				Service area H152mm x W835mm x D51mm	
				*Depending on height of range.	

The models shown in this Planning Guide may not be available in all markets and are subject to change at any time. Product specifications may vary from those shown. This Planning Guide should not be used as installation guidance for any product. Further information is required to safely and correctly install the products featured here. Specific installation guidance will be available on our website fisherpaykel.com

FISHER & PAYKEL

DATA SHEET

## DATA SHEET | FREESTANDING COOKER, INDUCTION, 91CM



mm

911

740

644

703

45

73

196

206

239

737

761

855

32

892

73

37

35

51

486

min 13

mm

min 914

max 644

max 703

908

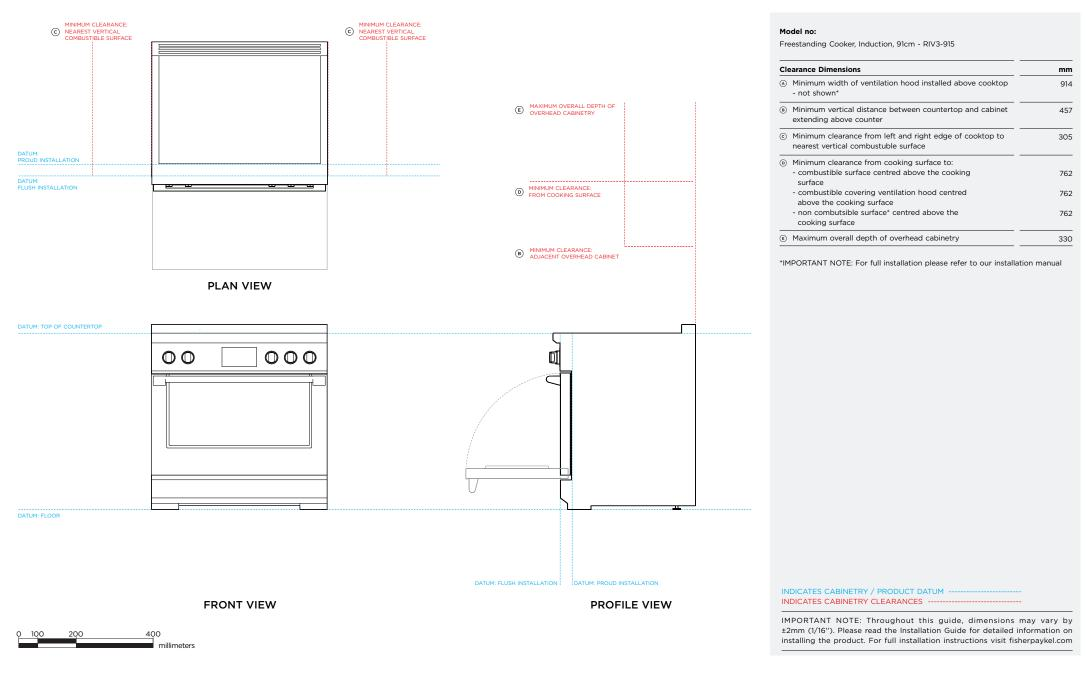
933

max 38

min 908 max 933

FISHER & PAYKEL

## DATA SHEET | FREESTANDING COOKER, INDUCTION, 91CM



FISHER & PAYKEL

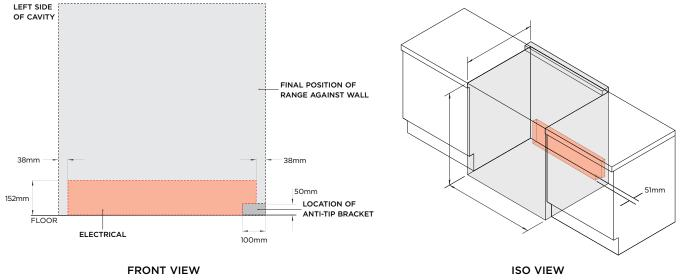
90003297B

#### Model no:

Freestanding Cooker, Induction, 91cm - RIV3-915

Specifcations		
Oven total capacity	136L	
Electrical		
Supply	220-240 V, 50 Hz	
Service	50 A	
Connection	Terminal Block	

IMPORTANT NOTE: For full installation please refer to our installation manual



(REAR OF CAVITY)

IMPORTANT NOTE: Throughout this guide, dimensions may vary by  $\pm 2mm$  (1/16"). Please read the Installation Guide for detailed information on installing the product. For full installation instructions visit fisherpaykel.com

FISHER & PAYKEL

90003297B