DATA SHEET

30" Professional Range

Model no: RGV2-305-N, RGV2-305-L

RDV2-305-N, RDV2-305-L

Supplied with Integral Flat Vent Trim

(refer page 3 for metric measurements)

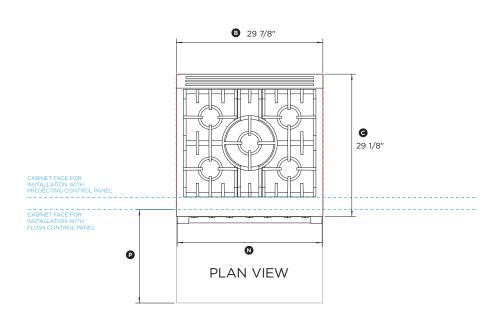
Product Dimensions	in
 Overall height of range (from floor to cooktop, excluding grates and vent trim) 	min 35 3/4" max 36 3/4"
Overall width of range Overall width	29 7/8"
ⓒ Overall depth of range (excluding handle and dials)	29 1/8"
 Depth from rear of chassis to cabinetry face - projecting 	25 1/8"
Depth from rear of chassis to cabinetry face - flush	27 11/16"
F Height from countertop to top of pan supports	1 9/16"
Iteight from countertop to top of vent trim	1 3/4"
Height from countertop to bottom of control panel	7 3/4"
 Height from countertop to top of door 	8 1/16"
 Height from countertop to center of handle 	9 7/16"
Height from countertop to bottom of door	28 7/8"
Height from countertop to bottom of chassis	35 1/4"
Thickness of handle (not including standoffs)	1 1/4"
Width of handle (including standoffs)	29 9/16"
 Depth of handle (measured from front of door) 	3 1/16"
P Depth of open door to cabinetry face - flush	19 1/8"
Adjustable feet height	min 1/2" max 1 1/2"

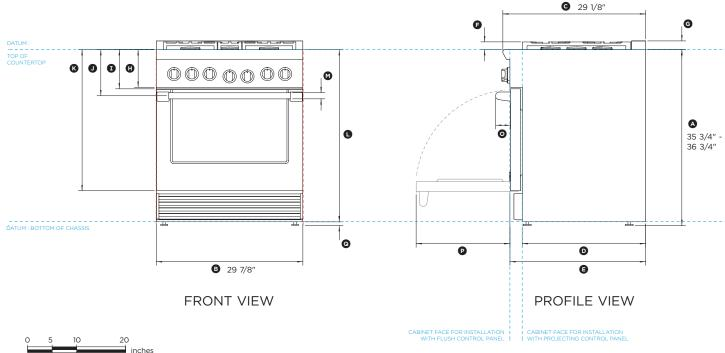
Cavity Dimensions	in
Overall height of cavity	min 35 3/4" max 36 3/4"
Overall width of cavity	min 30"
Overall depth of cavity for projecting control panel Overall depth of cavity for flush control panel	max 25 1/8" max 2711/16"



DATE: 24.04.2018

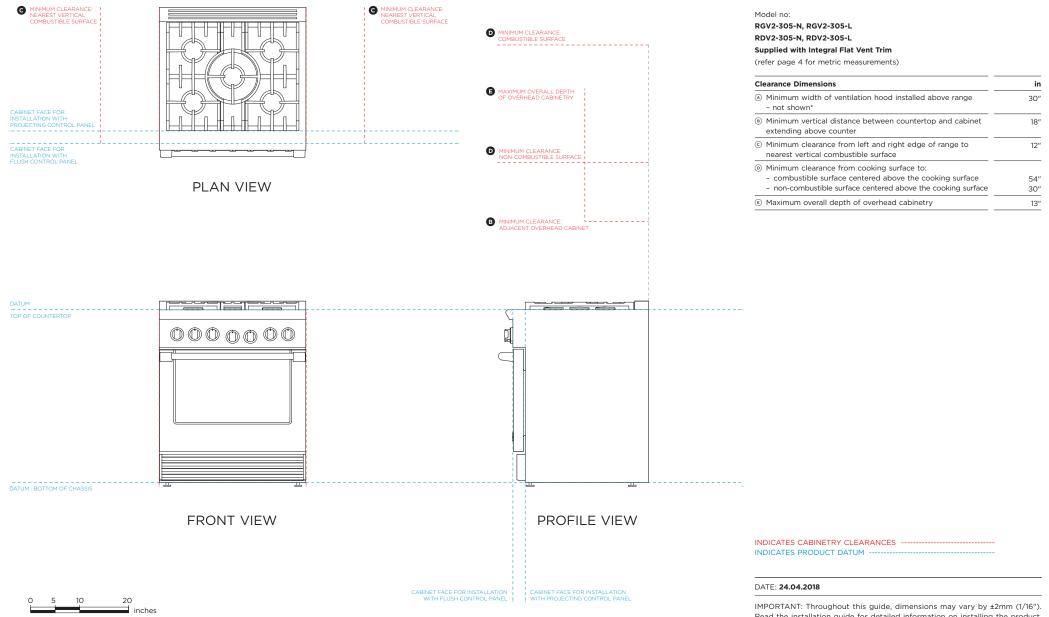
IMPORTANT: Throughout this guide, dimensions may vary by ±2mm (1/16"). Read the installation guide for detailed information on installing the product. For full installation instructions and specifications visit fisherpaykel.com





DATA SHEET

30" Professional Range



Read the installation guide for detailed information on installing the product. For full installation instructions and specifications visit fisherpaykel.com

DATA SHEET

30" Professional Range

Model no: RGV2-305-N, RGV2-305-L

RDV2-305-N, RDV2-305-L

Supplied with Integral Flat Vent Trim

(refer page 1 for imperial measurements)

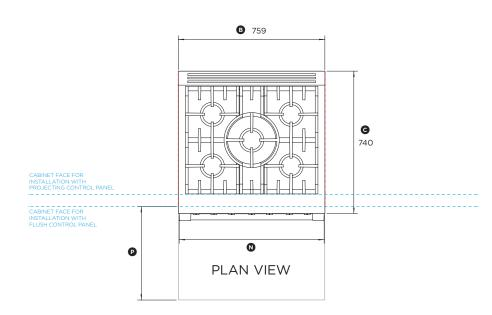
Product Dimensions	mm
 Overall height of range (from floor to cooktop, excluding grates and vent trim) 	min 908 max 933
Overall width of range Overall width	759
ⓒ Overall depth of range (excluding handle and dials)	740
 Depth from rear of chassis to cabinetry face - projecting 	638
Depth from rear of chassis to cabinetry face - flush	703
F Height from countertop to top of pan supports	40
Iteight from countertop to top of vent trim	45
Height from countertop to bottom of control panel	196
 Height from countertop to top of door 	204
 Height from countertop to centre of handle 	240
Height from countertop to bottom of door	734
 Height from countertop to bottom of chassis 	895
Thickness of handle (not including standoffs)	32
 Width of handle (including standoffs) 	751
 Depth of handle (measured from front of door) 	77
P Depth of open door to cabinetry face - flush	486
Adjustable feet height	min 13 max 38

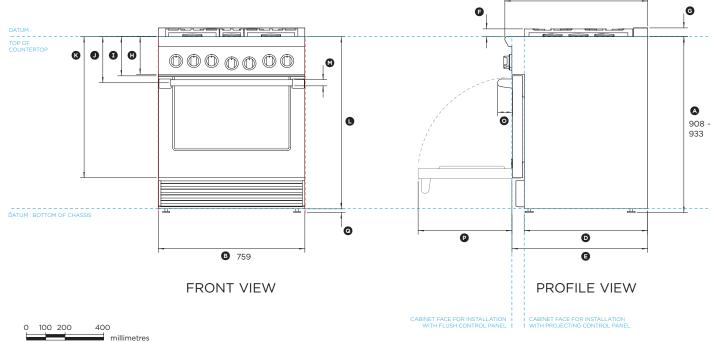
Cavity Dimensions	mm
Overall height of cavity	min 908 max 933
Overall width of cavity	min 762
Overall depth of cavity for projecting control panel Overall depth of cavity for flush control panel	max 638 max 703



DATE: 24.04.2018

IMPORTANT: Throughout this guide, dimensions may vary by ±2mm (1/16"). Read the installation guide for detailed information on installing the product. For full installation instructions and specifications visit fisherpaykel.com

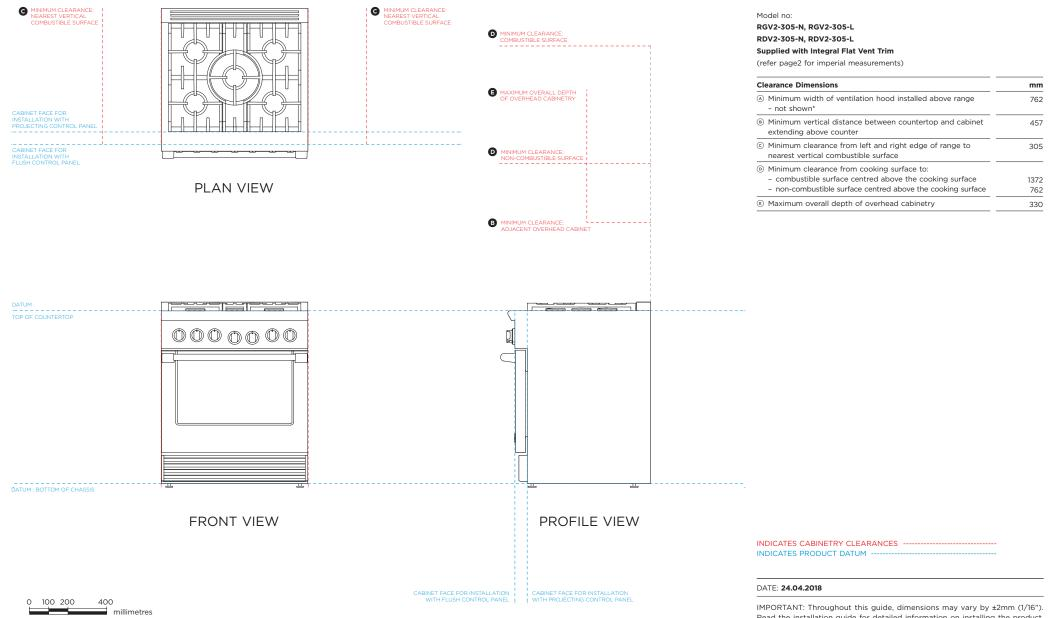




G 740

DATA SHEET

30" Professional Range



Read the installation guide for detailed information on installing the product. For full installation instructions and specifications visit fisherpaykel.com