#### SPECIFICATION GUIDE

# INTEGRATED COLUMN REFRIGERATORS OR FREEZERS





#### OVERVIEW

Mix and match these Integrated Column Refrigerators or Freezers for true design freedom. Designed to fit flush with cabinetry with minimal 3mm gaps, the Columns can be installed separately or paired. Customise with your own panels and handles to integrate into kitchen cabinetry or select our optional stainless steel panels.

#### MODELS\*

457mm Integrated Column Freezer RS4621FRJK1, RS4621FLJK1

610mm Integrated Column Freezer RS6121FRJK1, RS6121FLJK1

610mm Integrated Column Refrigerator RS6121SRK1, RS6121SLK1

762mm Integrated Column Freezer RS7621FRJK1, RS7621FLJK1

762mm Integrated Column Refrigerator RS7621SRK1, RS7621SLK1

\* Left and right hand models available

#### **FEATURES**

- 1 Flush fit design
- 2 Bright LED lighting through entire interior
- (3) Choice of door panel and handle finishes
- 4 Dual independent temperature zones
- 5 Tall door design
- 6 Cantilevered shelves
- (7) Easy to access and use touch-control panel
- (8) Hidden ventilation grille
- 9 Energy efficient
- ActiveSmart™ Food Care helps keep food fresher for longer

#### ACCESSORIES

- $_{ extstyle 1}$  Handle options available or customise your own
- Optional easy-to-install dual joiner kit
- 3 EZKleen stainless steel door panel and handle kit
- 4 Stainless steel kick panel

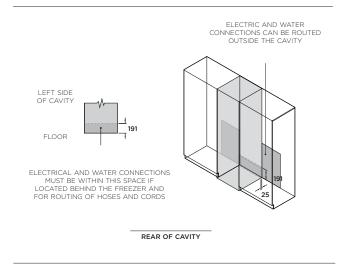
#### **SPECIFICATION GUIDE**

#### 457MM INTEGRATED COLUMN FREEZER

#### **SPECIFICATIONS**

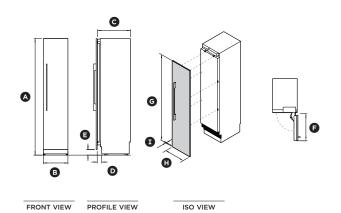
Model No.	RS4621FRJK1: Note — Left hand hinge model is a mirrored version of image shown. RS4621FLJK1
Dimensions	H 2134mm x W 451mm x D 610mm
Door Clearance	508mm
Weight	118kg
Door Hinge	Hettich KO5
Electrical	
Supply	220 - 240 VAC, 50 Hz
Service	10 amp circuit
Outlet	3-prong grounded
Plumbing	
Supply	1/4"
Pressure	Min 150 kPa (22 psi) Max 827 kPa (120 psi) @ 20°C

#### PLUMBING AND ELECTRICAL



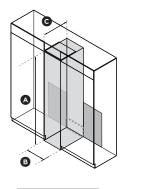
<sup>\*</sup> Please note: Location of services will affect the cavity depth.

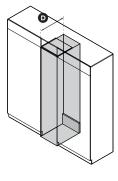
#### PRODUCT DIMENSIONS



		mm
A	Overall height of product	2134
В	Overall width of product	451
©	Overall depth of product (excl. front of door panel)	610
D	Depth of toekick (excl. front of door panel)	68 - 101
E	Height of toekick*	51 - 152
F	Width of door (widest opening) measured from front of door	508
G	Height of product front panel	2029
H	Width of product front panel	451
(I)	Depth of product front panel (excludes handles)	19

<sup>\*</sup> Standard toekick height is 102mm with the optional stainless door panel. For custom door panel installation, a custom toekick 51 – 152mm can be manufactured and fitted by cabinetmaker. The custom door panel height needs to be adjusted accordingly.





ISO VIEW - SHALLOW

ISO VIEW - DEEP

	mm
Overall height of cavity	2134
Overall width of cavity	457
Minimum overall depth (shallow) of cavity when services are located outside of cavity*	635
Minimum overall depth (deep) of cavity when services are located at the rear of cavity*	650
Minimum cabinetry gap clearance from edge of door panels	3
Minimum required finished return, sides and top of cavity	102

<sup>\*</sup> Assumes a door panel thickness of 19mm.

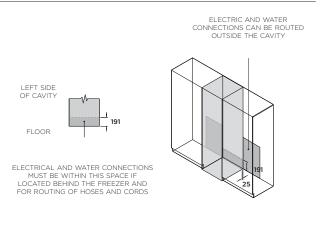
#### **SPECIFICATION GUIDE**

#### 610MM INTEGRATED COLUMN FREEZER

#### **SPECIFICATIONS**

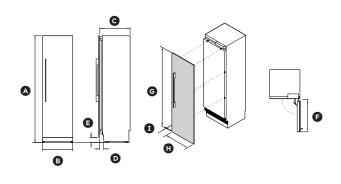
Model No.	RS6121FRJK1: Note — Left hand hinge model is a mirrored version of image shown. RS6121FLJK1	
Dimensions	H 2134mm x W 604mm x D 610mm	
Door Clearance	660mm	
Weight	137kg	
Door Hinge	Hettich KO5	
Electrical		
Supply	220 - 240 VAC, 50 Hz	
Service	10 amp circuit	
Outlet	3-prong grounded	
Plumbing		
Supply	1/4"	
Pressure	Min 150 kPa (22 psi) Max 827 kPa (120 psi) @ 20°C	

#### PLUMBING AND ELECTRICAL



REAR OF CAVITY

#### PRODUCT DIMENSIONS



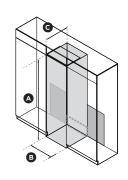
FRONT VIEW

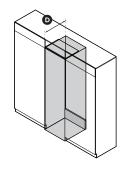
PROFILE VIEW

	mm
Overall height of product	2134
Overall width of product	604
Overall depth of product (excl. front of door panel)	610
Depth of toekick (excl. front of door panel)	68 - 101
Height of toekick*	51 - 152
Depth of door (widest opening) measured from front of door	660
Height of product front panel	2029
Width of product front panel	604
Depth of product front panel (excludes handles)	19

ISO VIEW

PLAN VIEW





ISO VIEW - SHALLOW

ISO VIEW - DEEP

	mm
Overall height of cavity	2134
Overall width of cavity	610
Minimum overall depth (shallow) of cavity when services are located outside of cavity*	635
Minimum overall depth (deep) of cavity when services are located at the rear of cavity*	650
Minimum cabinetry gap clearance from edge of door panels	3
Minimum required finished return, sides and top of cavity	102
	Overall width of cavity  Minimum overall depth (shallow) of cavity when services are located outside of cavity*  Minimum overall depth (deep) of cavity when services are located at the rear of cavity*  Minimum cabinetry gap clearance from edge of door panels  Minimum required finished return, sides and top

<sup>\*</sup> Assumes a door panel thickness of 19mm.

<sup>\*</sup> Please note: Location of services will affect the cavity depth.

 $<sup>^{*}</sup>$  Standard toekick height is 102mm with the optional stainless door panel. For custom door panel installation, a custom toekick 51 - 152mm can be manufactured and fitted by cabinetmaker. The custom door panel height needs to be adjusted accordingly.

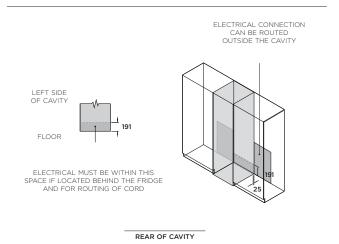
#### **SPECIFICATION GUIDE**

#### 610MM INTEGRATED COLUMN REFRIGERATOR

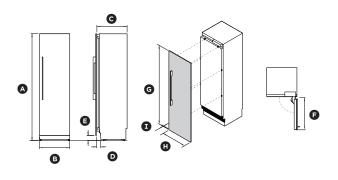
#### **SPECIFICATIONS**

Model No.	RS6121SRK1: Note — Left hand hinge model is a mirrored version of image shown. RS6121SLK1	
Dimensions	H 2134mm x W 604mm x D 610mm	
Door Clearance 660mm		
Weight	137kg	
Door Hinge	Hettich KO5	
Electrical		
Supply 220 - 240 VAC, 50 Hz		
Service	10 amp circuit	
Outlet	3-prong grounded	

#### ELECTRICAL



#### PRODUCT DIMENSIONS



ISO VIEW

PLAN VIEW

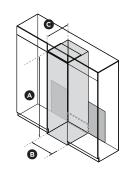
FRONT VIEW

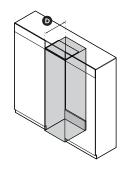
PROFILE VIEW

	mm
Overall height of product	2134
Overall width of product	604
Overall depth of product (excl. front of door panel)	610
Depth of toekick (excl. front of door panel)	68 - 101
Height of toekick*	51 - 152
Depth of door (widest opening) measured from front of door	660
Height of product front panel	2029
Width of product front panel	604
Depth of product front panel (excludes handles)	19

<sup>\*</sup> Standard toekick height is 102mm with the optional stainless door panel. For custom door panel installation, a custom toekick 51 – 152mm can be manufactured and fitted by cabinetmaker. The custom door panel height needs to be adjusted accordingly.

#### CAVITY DIMENSIONS: STANDARD INSTALLATION





ISO VIEW - SHALLOW

ISO VIEW - DEEP

	mm
Overall height of cavity	2134
Overall width of cavity	610
Minimum overall depth (shallow) of cavity when services are located outside of cavity*	635
Minimum overall depth (deep) of cavity when services are located at the rear of cavity*	650
Minimum cabinetry gap clearance from edge of door panels	3
Minimum required finished return, sides and top of cavity	102

<sup>\*</sup> Assumes a door panel thickness of 19mm.

<sup>\*</sup> Please note: Location of services will affect the cavity depth.

#### **SPECIFICATION GUIDE**

#### **762MM INTEGRATED COLUMN FREEZER**

#### **SPECIFICATIONS**

#### RS7621FRJK1: Note — Left hand hinge model Model No. is a mirrored version of image shown. RS7621FLJK1 Dimensions H 2134mm x W 756mm x D 610mm Door Clearance 813mm Weight 156kg Door Hinge Hettich KO5 Electrical Supply 220 - 240 VAC, 50 Hz Service 10 amp circuit Outlet 3-prong grounded Plumbing 1/4" Supply Pressure Min 150 kPa (22 psi) Max 827 kPa (120 psi) @ 20°C

#### PLUMBING AND ELECTRICAL

ELECTRIC AND WATER
CONNECTIONS CAN BE ROUTED
OUTSIDE THE CAVITY

ELECTRICAL AND WATER CONNECTIONS MUST BE WITHIN THIS SPACE IF LOCATED BEHIND THE FREEZER AND FOR ROUTING OF HOSES AND CORDS

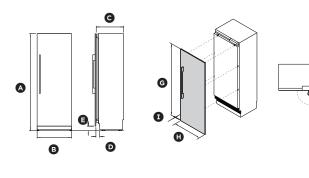
LEFT SIDE OF CAVITY

FLOOR



<sup>\*</sup> Please note: Location of services will affect the cavity depth.

#### PRODUCT DIMENSIONS



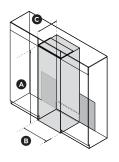
FRONT VIEW

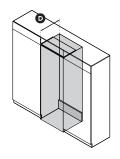
PROFILE VIEW

	mm
Overall height of product	2134
Overall width of product	756
Overall depth of product (excl. front of door panel)	610
Depth of toekick (excl. front of door panel)	68 - 101
Height of toekick*	51 - 152
Depth of door (widest opening) measured from front of door	813
Height of product front panel	2029
Width of product front panel	756
Depth of product front panel (excludes handles)	19

ISO VIEW

PLAN VIEW





ISO VIEW - SHALLOW

ISO VIEW - DEEP

	m
Overall height of cavity	2134
Overall width of cavity	762
Minimum overall depth (shallow) of cavity when services are located outside of cavity*	635
Minimum overall depth (deep) of cavity when services are located at the rear of cavity*	650
Minimum cabinetry gap clearance from edge of door panels	3
Minimum required finished return, sides and top of cavity	102

<sup>\*</sup> Assumes a door panel thickness of 19mm.

<sup>\*</sup> Standard toekick height is 102mm with the optional stainless door panel. For custom door panel installation, a custom toekick 51 - 152mm can be manufactured and fitted by cabinetmaker. The custom door panel height needs to be adjusted accordingly.

#### **SPECIFICATION GUIDE**

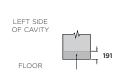
#### **762MM INTEGRATED COLUMN REFRIGERATOR**

#### **SPECIFICATIONS**

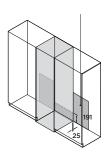
Model No.	RS7621SRK1: Note — Left hand hinge model is a mirrored version of image shown. RS7621SLK1	
Dimensions	H 2134mm x W 756mm x D 610mm	
Door Clearance	rance 813mm	
Weight	156kg	
Door Hinge	Hettich KO5	
Electrical		
Supply	220 - 240 VAC, 50 Hz	
Service	10 amp circuit	
Outlet	3-prong grounded	

#### ELECTRICAL

ELECTRICAL CONNECTION
CAN BE ROUTED
OUTSIDE THE CAVITY

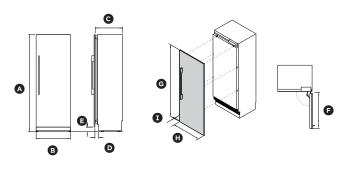


ELECTRICAL AND WATER CONNECTIONS MUST BE WITHIN THIS SPACE IF LOCATED BEHIND THE FREEZER AND FOR ROUTING OF HOSES AND CORDS



REAR OF CAVITY

#### PRODUCT DIMENSIONS



ISO VIEW

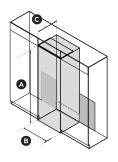
PLAN VIEW

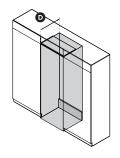
FRONT VIEW

PROFILE VIEW

	mm
Overall height of product	2134
Overall width of product	756
Overall depth of product (excl. front of door panel)	610
Depth of toekick (excl. front of door panel)	68 - 101
Height of toekick*	51 - 152
Depth of door (widest opening) measured from front of door	813
Height of product front panel	2029
Width of product front panel	756
Depth of product front panel (excludes handles)	19

<sup>\*</sup> Standard toekick height is 102mm with the optional stainless door panel. For custom door panel installation, a custom toekick 51 - 152mm can be manufactured and fitted by cabinetmaker. The custom door panel height needs to be adjusted accordingly.





ISO VIEW - SHALLOW

ISO VIEW - DEEP

	mm
Overall height of cavity	2134
Overall width of cavity	762
Minimum overall depth (shallow) of cavity when services are located outside of cavity*	635
Minimum overall depth (deep) of cavity when services are located at the rear of cavity*	650
Minimum cabinetry gap clearance from edge of door panels	3
Minimum required finished return, sides and top of cavity	102

<sup>\*</sup> Assumes a door panel thickness of 19mm.

<sup>\*</sup> Please note: Location of services will affect the cavity depth.