FISHER & PAYKEL

DATA SHEET

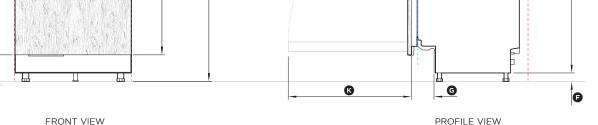
24" Integrated Dishwasher Tall

Model nos: DW24UT4I2, DW24UT2I2

Product Dimensions	in	mm
Overall height of product*	33 3/4" - 36 1/8"	857 - 917
Overall width of product**	23 1/2"	597
© Overall depth of product (incl. inner door)**	21 13/16"	554
Height of chassis	33 3/4"	857
© Depth of chassis (excl. inner door)**	20 1/2"	521
F Height of feet*	0 - 2 3/8"	0-60
© Depth of toe kick recess	4 9/16"	116
Depth of inner door	1 5/16"	33
Height from top of chassis to bottom door panel	30 1/16"	764
① Height from to bottom of door to floor*	5 7/16" - 7 13/16"	138 - 198
Minimum depth of open door	26 1/2"	673
© Minimum width of custom door panel	23 7/16"	595
Minimum height of custom door panel	28 1/8" - 31 1/16"	714 - 789
*Depending on adjustment of levelling feet **Excluding side seals		
Minimum Clearances	in	mm
Minimum inside height of cavity*	33 3/4"	857
Minimum inside width of cavity	23 5/8"	600
Minimum overall depth of cavity	22 13/16"	580
Minimum clearance to corner cupboard	1/2"	13
Height of toe kick area	2 9/16"- 7 7/8"	65 200

*Depending on adjustment of levelling feet

Minimum clearance to adjacent cupboard door



A 33 3/4" - 36 1/8"

•

O

0

5 10 20

DATUM: INNER DOOR

B 23 1/2"

PLAN VIEW

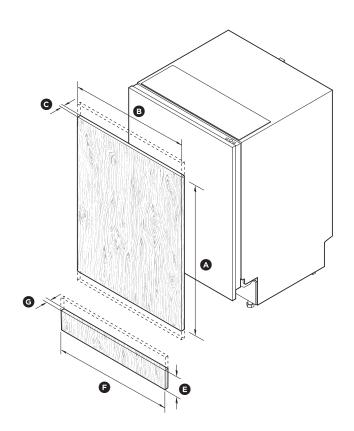
21 13/16"

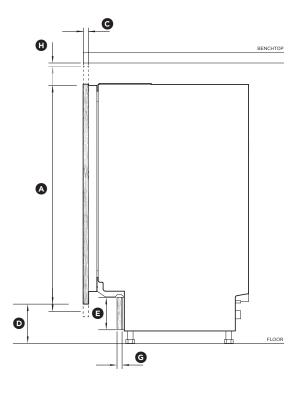
INDICATES PRODUCT DATUM ------INDICATES CABINETRY CLEARANCES ------

DATE: 05.07.2023 90002974A

1/16"

IMPORTANT NOTE: Throughout this guide, dimensions may vary by \$2mm (1/16"). Please read the installation guide for detailed information on installing the product. For full installation instructions & specifications visit fisherpaykel.com





0 5 10 20

FISHER & PAYKEL

DATA SHEET

24" Integrated Dishwasher Tall

Model nos: DW24UT4I2, DW24UT2I2

Electrical requirements

Water pressure

in	mm
28 1/8"	714
31 1/16"	789
23 7/16"	596
5/8" - 1"	16 - 25
2 3/4" - 7 7/8"	70 - 200
2 3/4" - 7 7/8"	70 - 200
23 7/16"	595
1/4"	7
1/16"	2
9 - 20lb	
anual.	
	28 1/8" 31 1/16" 23 7/16" 5/8" - 1" 2 3/4" - 7 7/8" 2 3/4" - 7 7/8" 23 7/16" 1/4" 1/16"

120V, 60Hz, Maximum current 8.9A

0.03-1MPa

INDICATES PRODUCT DATUM -----INDICATES CABINETRY CLEARANCES ------

DATE: 05.07.2023 90002974A

IMPORTANT NOTE: Throughout this guide, dimensions may vary by £2mm (1/16"). Please read the installation guide for detailed information on installing the product. For full installation instructions & specifications visit fisherpaykel.com