FISHER & PAYKEL

DATA SHEET

Drawer Microwave, 24"


Model no:

OMD24SDB1

(refer page 2 for metric measurements)

Product Dimensions	Inc
Overall height	15 15/16
® Overall width	23 7/8
© Overall depth	23 5/16
Height of chassis	14 3/4
© Width of chassis	21 15/16
F Depth of chassis	21 3/4
Height of control panel	3 1/16
Drawer opening distance	13
Gap between door and control panel	3/16
Height from bottom datum to bottom of door	1/4
	12 7/16
© Depth of electrical inlet	
→ Width of electrical inlet	4 13/16
N Control panel depth	1 9/16
Height to bottom of anti tip block	14 13/16

*Anti tip block is not supplied with product. Include in cabinetry design



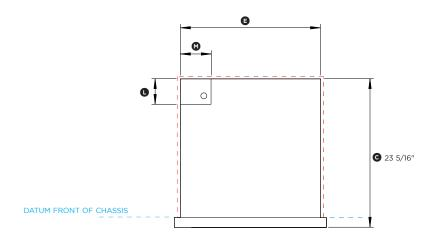
IMPORTANT NOTE: For full installation and clearance details please refer to our installation manual.

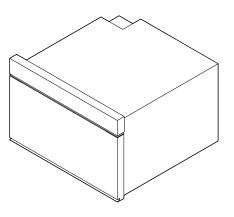


DATE: 18.04.2023

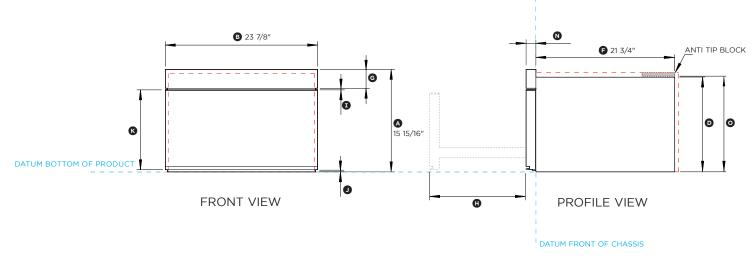
IMPORTANT NOTE: Throughout this guide, dimensions may vary by £2mm (1/16"). Please read the installation manual for detailed information on installing the product. For full installation instructions & specifications visit fisherpaykel.com

90003032B





PLAN VIEW





FISHER & PAYKEL

DATA SHEET

Drawer Microwave, 24"

Model no:

OMD24SDB1

(refer page 1 for imperial measurements)

Product Dimensions	mm
Overall height	405
Overall width	606
© Overall depth	592
Height of chassis	374
Width of chassis	557
E Depth of chassis	552
© Height of control panel	78
Drawer opening distance	330
Gap between door and control panel	5
Height from bottom datum to bottom of door	6
Height of door	316
© Depth of electrical inlet	102
W Width of electrical inlet	122
N Control panel depth	40
Height to bottom of anti tip block	377

*Anti tip block is not supplied with product. Include in cabinetry design



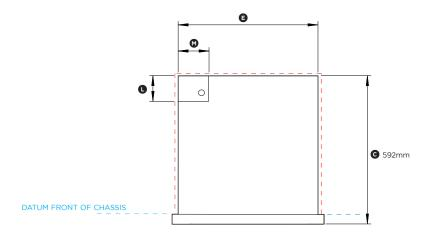
IMPORTANT NOTE: For full installation and clearance details please refer to our installation manual.

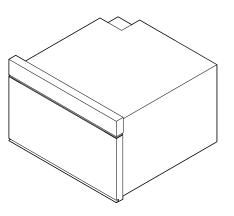


DATE: 18.04.2023

90003032B

IMPORTANT NOTE: Throughout this guide, dimensions may vary by £2mm (1/16"). Please read the installation manual for detailed information on installing the product. For full installation instructions & specifications visit fisherpaykel.com





PLAN VIEW

