FISHER & PAYKEL

DATA SHEET

Freestanding Cooker, Induction, 90cm, 5 Zones with SmartZone, Self-cleaning

Model no:

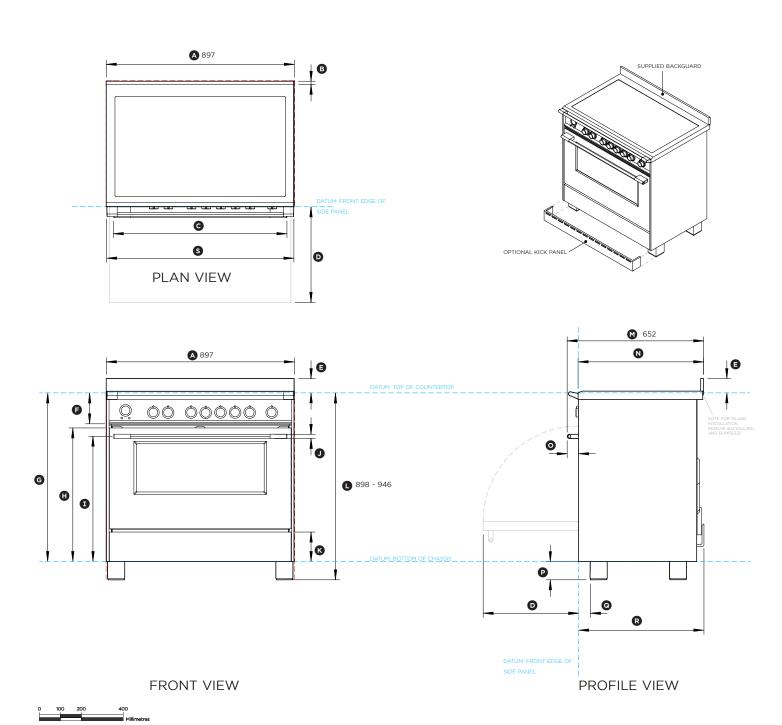
OR90SCI6B1 OR90SCI6X1

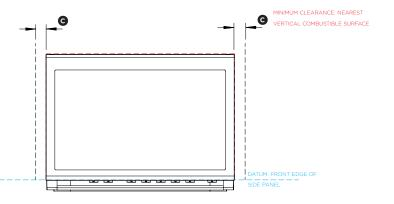
Product Dimensions	mm
Overall width of range	897
Depth optional backguard from top of cooktop (supplied with some models only)	15
© Width of door handle (including standoff)	826
Depth of open door to front of range	
Height from countertop to top of optional backguard	68
Height from countertop to bottom of control panel	148
Height of chassis (excl. adjustable feet)	808
Height from top of door to bottom of chassis	638
① Height from handle to bottom of chassis	598
Thickness of handrail (not including standoff)	20
Height from top of warmer drawer to bottom of chassis	14
© Overall height of product (from floor to top of cooktop, excl. grates and optional backguard	min 898 max 946
Overall depth of range	652
® Overall depth of range (from front of range to rear of backguard, excl. handles and dials)	600
Depth of handle (measured from front of door)	54
Adjustable feet height	min 84 max 132
Toekick depth - With optional kick panel Without optional kick panel	52 56
® Depth from rear of chassis to front of side panel	599
Width of hob rail	893
Cavity Dimensions	mm
Overall width of cavity	min 900
Overall depth of cavity	600
Overall height of cavity	min 898 max 946

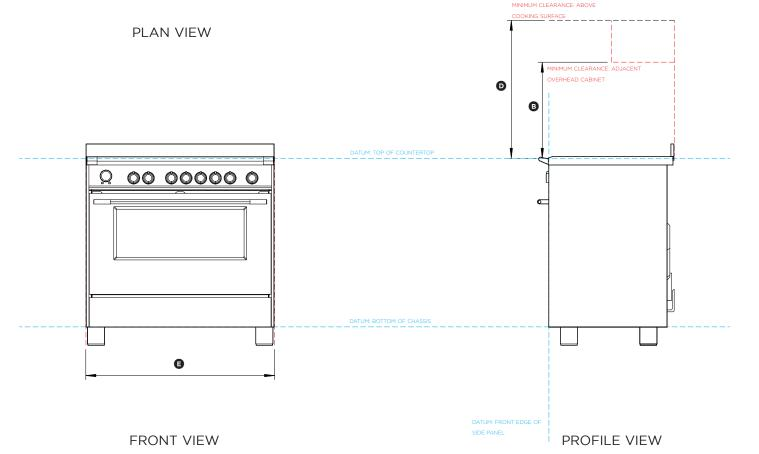
INDICATES CABINETRY / PRODUCT DATUM ------INDICATES CABINETRY CLEARANCES ------

DATE: 28.03.2022

IMPORTANT NOTE: Throughout this guide, dimensions may vary by ±2mm. Please read the installation guide for detailed information on installing the product. For full installation instructions & specifications visit fisherpaykel.com









FISHER & PAYKEL

DATA SHEET

Freestanding Cooker, Induction, 90cm, 5 Zones with SmartZone, Self-cleaning

Model no:

OR90SCI6B1

OR90SCI6X1

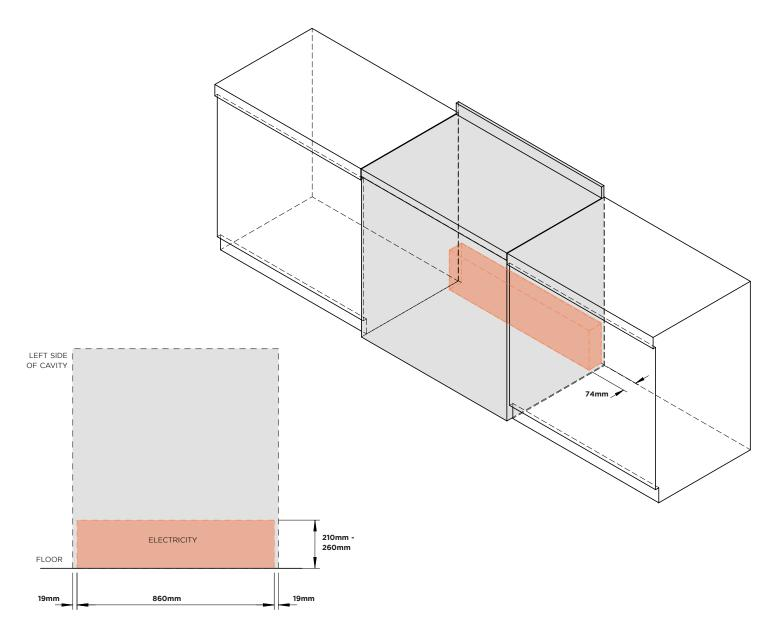
Clearance Dimensions	mm
Minimum width of ventilation hood installed above range (not shown)	900
Minimum vertical distance between countertop and cabinet extending above counter *	450
$\begin{tabular}{ll} \hline \odot & \mbox{Minimum clearance from range to nearest vertical combustible surface *} \\ \hline \end{tabular}$	50
Minimum clearance fron cooking surface to: - combustible surface centred above the cooking surface	650
- non-combustible surface centred above the cooking surface	650
Minimum cavity width	900

*Installation clearances and protection of combustible surfaces shall comply with the current local regulations eg. As/NZ55601. (datest edition) Gas installations guide. The standards aboce specify that where required preotection shall ensure that the surface temperature of the combustible surface does not exceed 650C above the room temperature.

INDICATRES CABINETRY / PRODUCT DATUM ------INDICATES CABINETRY CLEARANCES -----

DATE: 28.03.2022

IMPORTANT NOTE: Throughout this guide, dimensions may vary by ±2mm. Please read the installation guide for detailed information on installing the product. For full installation instructions & specifications visit fisherpaykel.com



FRONT VIEW OF CAVITY



FISHER & PAYKEL

DATA SHEET

Freestanding Cooker, Induction, 90cm, 5 Zones with SmartZone, Self-cleaning

Model no:	
OR90SCI6B1	
OR90SCI6X1	
Specifications	
Oven Capacity	
Total Capacity	140
Useable Capacity	120
Services	
Electrical	
Supply	220-240 VAC 50H
Amp draw	37,

INDICATES CABINETRY / PRODUCT DATUM ------INDICATES CABINETRY CLEARANCES ------

DATE: 28.03.2022

IMPORTANT NOTE: Throughout this guide, dimensions may vary by ±2mm. Please read the installation guide for detailed information on installing the product. For full installation instructions & specifications visit fisherpaykel.com