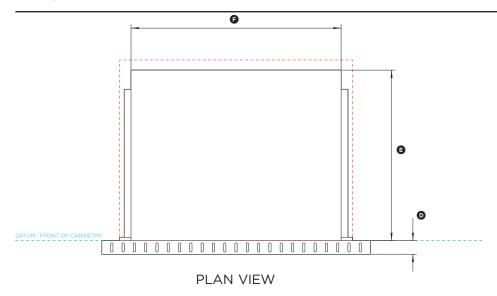
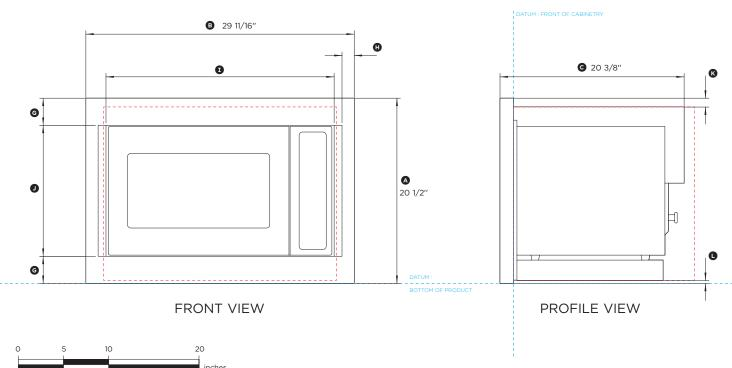
DATA SHEET





24" MICROWAVE OVEN WITH TRIM KIT

Model no:

CMO24SS2 with CMOTTKFP

(refer page 2 for metric measurements)

in
20 1/2"
29 11/16"
20 3/8"
1 1/2"
18 7/8"
23 1/4"
3"
1 3/8"
25 1/4"
14 5/16"
1"
5/16"

Minimum Clearances	in
Minimum inside height of cavity	19 3/16"
Minimum inside width of cavity	25 3/4"
Minimum inside depth of cavity from front datum	min 20"

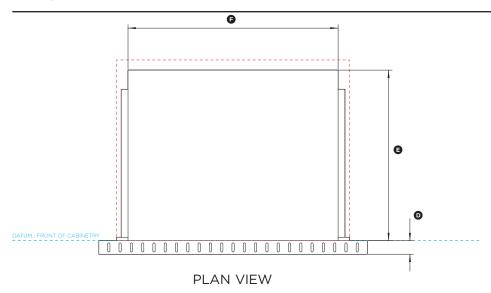
INDICATES PRODUCT DATUM -----INDICATES CLEARANCES ------

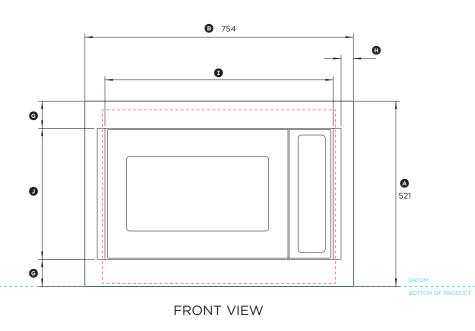
DATE: 17.08.2015

IMPORTANT NOTE: Throughout this guide, dimensions may vary by ± 2 mm (3/32"). Please read the installation manual for detailed information on installing the product. www.fisherpaykel.com

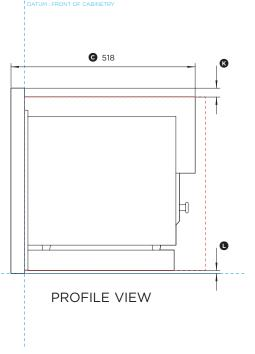


DATA SHEET





400



24" MICROWAVE OVEN WITH TRIM KIT

Model no:

CMO24SS2 with CMOTTKFP

(refer page 1 for imperial measurements)

Product Dimensions	mm
Overall height of trim kit	378
Overall width of trim kit	754
© Overall depth of trim kit	518
Depth of surround	38
© Depth of trim kit venting inside cabinet	480
Width of trim kit venting inside cabinet	591
Height of surround horizontals	76
Width of surround verticals - front faces	34
① Width of surround opening	641
Height of surround opening	368
$\ensuremath{\mathfrak{E}}$ Height from top of surround to top of trim kit venting inside cabinet	25
Height from bottom of surround to bottom of cavity	8

Minimum Clearances	mm
Minimum inside height of cavity	487
Minimum inside width of cavity	654
Minimum inside depth of cavity from front datum	min 508

INDICATES PRODUCT DATUM -----INDICATES CLEARANCES ------

DATE: 17.08.2015

IMPORTANT NOTE: Throughout this guide, dimensions may vary by ± 2 mm (3/32"). Please read the installation manual for detailed information on installing the product. www.fisherpaykel.com

