GAS ON GLASS MODULAR COOKTOP

PLANNING GUIDE

CG391DLPGB5 | CG391DTGGB5 | CG391DLPGG5 | CG391DTGGG5

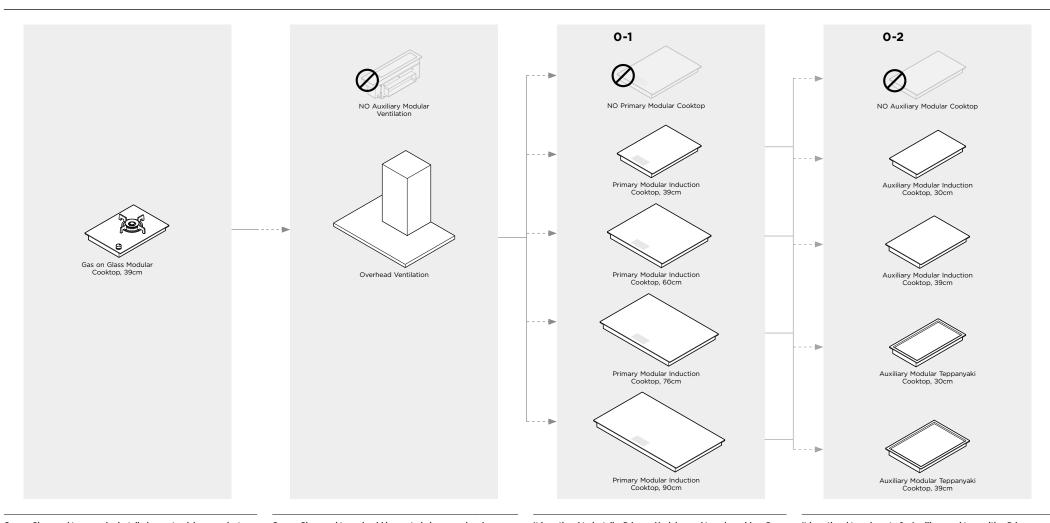
FISHER & PAYKEL

This comprehensive Planning Guide provides you with the framework and tools to achieve your desired design outcome with Fisher & Paykel appliances. In this guide, you will find a range of conceptual, detailed, and dimensional product information to bring your ideas to life and create spaces that truly reflect your vision.

CONTENTS

CONCEPT DESIGN	PAGE	DEVELOPED AND DETAILED DESIGN	PAGE	DEVELOPED AND DETAILED DESIGN	PAGE
Design Choices	3	Planning Guide information for Deve	loped and		
Pairing Guide	4	Detailed Design available in Q2 2024			
Specification Guide	5	3			
Gas on Glass Modular Cooktop, 39cm	6				

DESIGN CHOICES



Gas on Glass cooktops can be installed as a standalone product or paired alongside other modular cooktops.

MODELS		
	Black Glass	Grey Glass
Gas on Glass Modular Cooktop, 39cm, LPG	CG391DLPGB5	CG391DLPGG5
Gas on Glass Modular Cooktop, 39cm, TG	CG391DTGGB5	CG391DTGGG5

Gas on Glass cooktops should be vented via an overhead ventilation unit. Do not use the Auxiliary downdraft ventilation module.

RANGEHOODS	
Refer to website for options	

It is optional to install a Primary Modular cooktop alongside a Gas on Glass module. Primary cooktops have a touchscreen but do not control the Gas on Glass module.

	Black Glass	Grey Glass
Primary Modular Induction Cooktop, 39cm	CI392DTTB1	CI392DTTG1
Primary Modular Induction Cooktop, 60cm	CI604DTTB1	CI604DTTG
Primary Modular Induction Cooktop, 76cm	CI764DTTB1	CI764DTTG1
Primary Modular Induction Cooktop, 90cm	CI905DTTB1	CI905DTTG1

It is optional to pair up to 2x Auxiliary cooktops with a Primary cooktop. Auxiliary units do not have an interface so must be controlled via a Primary module.

AUXILIARY MODULAR COOKTOPS		
	Black Glass	Grey Glass
Auxiliary Modular Induction Cooktop, 30cm	CI302DB1	CI302DG1
Auxiliary Modular Induction Cooktop, 39cm	CI392DB1	CI392DG1
Auxiliary Modular Teppanyaki Cooktop, 30cm	CIT302DX1	
Auxiliary Modular Teppanyaki Cooktop, 39cm	CI392DX1	

The models shown in this Planning Guide may not be available in all markets and are subject to change at any time. Product specifications may vary from those shown. This Planning Guide should not be used as installation guidance for any product. Further information is required to safely and correctly install the products featured here. Specific installation guidance will be available soon on our website fisherpaykel.com

SPECIFICATION GUIDE



CG391DLPGB5 - 39cm, LPG, Black CG391DTGGB5 - 39cm, Town Gas, Black



CG391DLPGG5 - 39cm, LPG, Grey CG391DTGGG5 - 39cm, Town Gas, Grey

OVERVIEW

This modular gas cooktop is designed for precision and versatility, fitting flush or raised in countertops. Compatible with our series of modular cooktops, it allows for customisable configurations to suit any kitchen design. The precise dial and dual flame cater to various cooking techniques, ensuring perfect results every time.

PRODUCTS

CG391DLPGB5 Gas on Glass Modular Cooktop, 39cm, LPG, Black

CG391DTGGB5 Gas on Glass Modular Cooktop, 39cm, Town Gas, Black

CG391DLPGG5 Gas on Glass Modular Cooktop, 39cm, LPG, Grey

CG391DTGGG5 Gas on Glass Modular Cooktop, 39cm, Town Gas, Grey

FEATURES

- 1 Modular design for flexible kitchen layouts
- Choose a grey or black glass finish to complement any kitchen design
- Mix and match with other modular cooktops for complete design freedom
- Independently controlled via a manual dial for flexible cooking options
- ⑤ Option for flush or raised installation to match your benchtop design
- 6 Dual flame wok burner, for specialised cooking needs
- (7) Available in Town Gas and LPG models
- 8 Flame-failure safety device; if the flame goes out, the gas turns off
- Easy cleaning with removable cast iron trivets and wipeable ceramic glass

ACCESSORIES

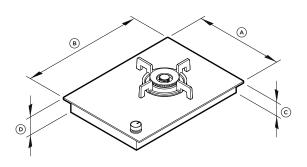
- ① Wok ring
- ② Small pot support

The models shown in this Planning Guide may not be available in all markets and are subject to change at any time. Product specifications may vary from those shown. This Planning Guide should not be used as installation guidance for any product. Further information is required to safely and correctly install the products featured here. Specific installation guidance will be available soon on our website fisherpaykel.com

SPECIFICATIONS

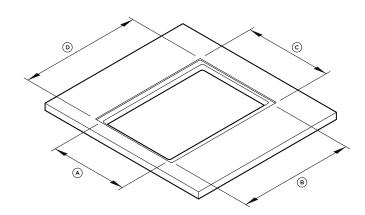
Model No.	CG391DLPGB5, CG391DTGGB5, CG391DLPGG5, CG391DLPGG5
Product Dimensions	H 126mm W 385mm D 530mm
Weight	8kg
Electrical	
Supply	220-240 V, 50 Hz
Service	10 A
Connection	Plug
Gas - LPG	
Supply	1/2" BSP Minimum internal diameter 8.4mm flex line
Inlet	1/2" BSP
Gas - Town	
Supply	1/2" BSP Minimum internal diameter 10mm flex line
Inlet	1/2" BSP

PRODUCT DIMENSIONS



PRODUCT DIMENSIONS	mm
Overall width of cooktop	385
Overall depth of cooktop	530
© Overall height of cooktop	126
Height of chassis (including terminal block)	60

CUTOUT DIMENSIONS



CUTOUT DIMENSIONS	mm
A Cutout width - flush - proud	347
B Cutout depth, proud - flush - proud	509 507
© Recess width	389
Recess depth	534
Recess height (not shown)	6.5

The models shown in this Planning Guide may not be available in all markets and are subject to change at any time. Product specifications may vary from those shown. This Planning Guide should not be used as installation guidance for any product. Further information is required to safely and correctly install the products featured here. Specific installation guidance will be available soon on our website fisherpaykel.com