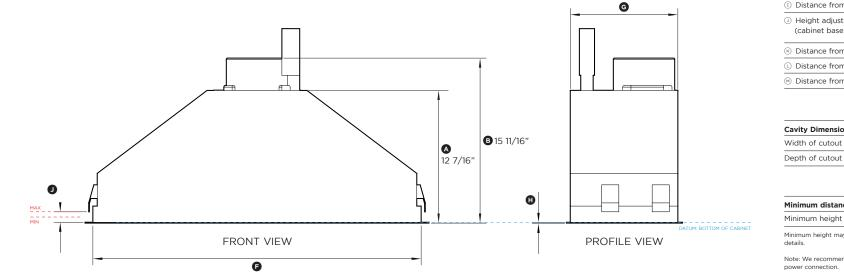
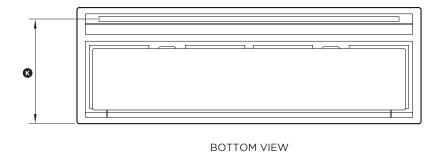


PLAN VIEW





0 5 10 20 Inches

FISHER & PAYKEL

DATA SHEET

Insert Range Hood, 36"

Model nos:

HP36IDCHX4

(refer page 2 for metrical measurements)

Product Dimensions	mm
Overall height of range hood without ducting adapter	12 7/16"
Overall height of range hood with ducting adapter	15 11/16"
© Overall width of range hood	32 11/16"
Overall depth of range hood (excl. cabinetry front panel)	11"
© Diameter of ducting adaptor	6"
Width of range hood chassis	31 3/16"
Depth of range hood chassis	10 3/16"
Thickness of flange	1/16"
① Distance from ducting outlet center to rear of chassis	3 1/4"
Height adjustability of clip that secures cooker hood (cabinet base panel thickness)	min 9/16" max 1 9/16"
Distance from rear to center of light	9 15/16"
© Distance from back of chassis to hard wiring box	8 9/16"
® Distance from center of product to hard wiring box	3 1/4"
Cavity Dimensions Standard Installation	

31 1/2"

10 1/4"

Minimum distance above cooktops	mm
Minimum height from top of cooktop to base of product	24"

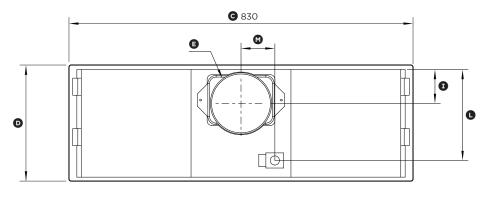
 $\label{eq:minimum} \mbox{Minimum height may be greater if required by your cooktop. Refer to cooktop installation guide for details.}$

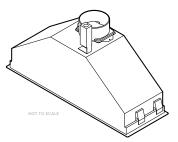
Note: We recommend the cabinet has a door or service panel that can be easily opened to access the power connection.

INDICATES CUTOUT -----INDICATES PRODUCT DATUM ----INDICATES CABINETRY CLEARANCES -----

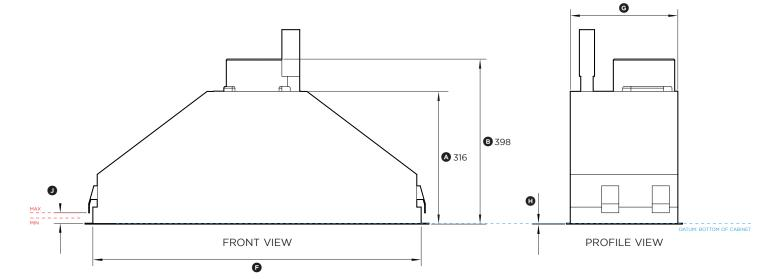
DATE: 23.08.2023 90003056A

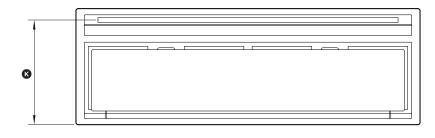
IMPORTANT NOTE: Throughout this guide, dimensions may vary by ± 2 mm (1/16"). Please read the installation guide for detailed information on installing the product. For full installation instructions & specifications visit fisherpaykel.com





PLAN VIEW





BOTTOM VIEW

0 100 200 400 Millimetres

FISHER & PAYKEL

DATA SHEET

Insert Range Hood, 36"

Model nos:

HP36IDCHX4

(refer page 1 for imperial measurements)

Product Dimensions	mm
Overall height of range hood without ducting adapter	316
Overall height of range hood with ducting adapter	398
© Overall width of range hood	830
Overall depth of range hood (excl. cabinetry front panel)	280
Diameter of ducting adaptor	150
© Width of range hood chassis	792
Depth of range hood chassis	258
H Thickness of flange	2
① Distance from ducting outlet center to rear of chassis	82
Height adjustability of clip that secures cooker hood (cabinet base panel thickness)	min 15 max 40
Distance from rear to center of light	253
Distance from back of chassis to hard wiring box	217
Distance from center of product to hard wiring box	82

Cavity Dimensions Standard Installation	mm
Width of cutout	800
Depth of cutout	260

Minimum distance above cooktops	mm
Minimum height from top of cooktop to base of product	610

Minimum height may be greater if required by your cooktop. Refer to cooktop installation guide for details.

Note: We recommend the cabinet has a door or service panel that can be easily opened to access the power connection.

INDICATES CUTOUT -----INDICATES PRODUCT DATUM ----INDICATES CABINETRY CLEARANCES -----

DATE: 23.08.2023

90003056A

IMPORTANT NOTE: Throughout this guide, dimensions may vary by ± 2 mm (1/16"). Please read the installation guide for detailed information on installing the product. For full installation instructions & specifications visit fisherpaykel.com