B 29 7/8" OPTIONAL BACKGUARD DATUM : FRONT EDGE OF SIDE PANEL 0 6 OPTIONAL TOE KICK PANEL NOT TO SCALE PLAN VIEW **G** 26 3/4" **B** 29 7/8" 0 G • DATUM: TOP OF COUNTERTOP SUGGESTED ALIGNMENT 0 9 0000000 0 0 0 M 35 3/4" -37 5/8" 0 DATUM : BOTTOM OF CHASSIS B ELECTRIC CORD ANTI-TIP BRACKET 0 • FRONT VIEW DATUM: FRONT EDGE OF SIDE PANEL **PROFILE VIEW**

20

FISHER & PAYKEL

DATA SHEET 30" Contemporary Freestanding Range

Model no:

OR30SDI6X1, OR30SDE6X1

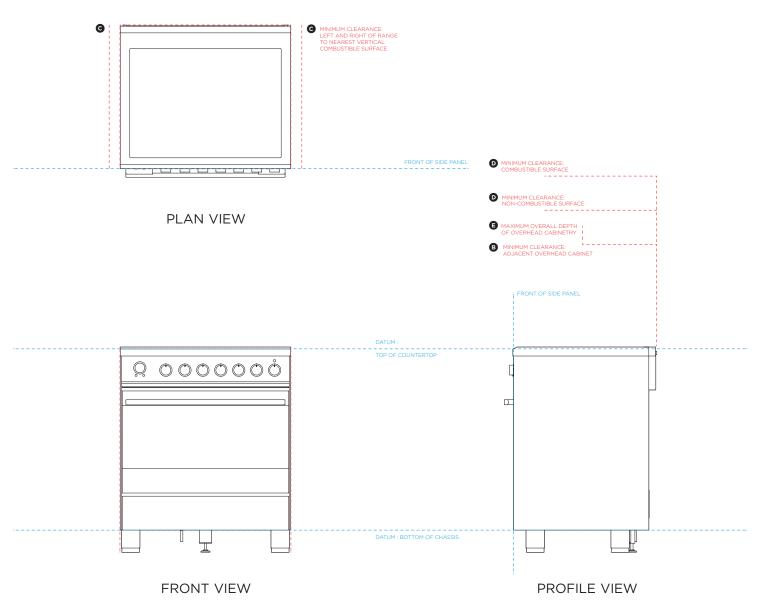
(refer page 4 for metric measurements)

Product Dimensions	in
Overall height of range (from floor to cooktop, excluding trim)	min 35 3/4" max 37 5/8
Overall width of range	29 7/8"
© Overall depth of range including handle and dials	26 3/4"
Depth from front of range to rear (excl. handle and dials)	25 1/4"
© Depth from rear of chassis to front of side panel	24 15/16"
F Height from top of cooktop to top of optional backguard	3"
Height of cooktop front face (excl. chamfer)	1 1/4"
Depth of rear trim / optional backguard	2"
Height from countertop to bottom of chassis	31 13/16"
Height from countertop to bottom of control panel	5 3/4"
Height from top of door to bottom of chassis	25 1/4"
Height from top of warmer drawer to bottom of chassis	5 15/16"
Height from handle to bottom of chassis	22 7/16"
N Thickness of handle rail	15/16"
Width of handle (including standoffs)	27 15/16"
Depth of handle (measured from front of door)	1 5/8"
Depth of open door to front of side panel	16 7/16"
Adjustable feet height	min 3 5/8" max 5 1/2"
 Toekick depth - with optional toe kick panel - without toe kick panel 	2 1/16" 2 3/16"
Width of optional toe kick panel	29 13/16"
Cavity Dimensions	in
Overall width of cavity	min 30"
Overall depth of cavity	25 1/4"
Overall height of cavity	min 35 3/4" max 37 5/8"

IMPORTANT NOTE: For full installation and clearance details please refer to our installation manual.

INDICATES CAVITY CLEARANCES ------INDICATES PRODUCT DATUM ------

DATE: 12.03.2019



5 10

20

FISHER & PAYKEL

DATA SHEET 30" Contemporary Freestanding Range

Model no:

OR30SDI6X1, OR30SDE6X1

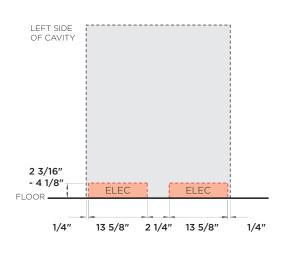
(refer page 5 for metric measurements)

in
30′′
18''
2"
30''
24'' 24''
13''

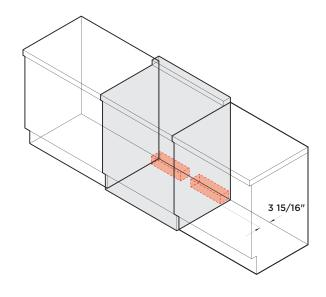
*IMPORTANT NOTE: For full installation and clearance details please refer to our installation manual.

INDICATES CLEARANCES ------INDICATES PRODUCT DATUM ------

DATE: 12.03.2019



REAR OF CAVITY



FISHER & PAYKEL

DATA SHEET 30" Contemporary Freestanding Range

Model no:

OR30SDI6X1, OR30SDE6X1

(refer page 6 for metric measurements)

Specifications	
Oven Total Capacity	3.5 cu.fl
 Electrical	
Supply	120 VAC, 60Hz
Service	50 amp circuit
Receptacle	4-prong grounding type [NEMA 14-50P plug
Weight	

*IMPORTANT NOTE: For full installation and clearance details please refer to our installation manual.

DATE: 12.03.2019

B 759 OPTIONAL BACKGUARD DATUM : FRONT EDGE OF SIDE PANEL 0 6 OPTIONAL TOE KICK PANEL NOT TO SCALE PLAN VIEW **G** 679 **B** 759 0 G • DATUM: TOP OF COUNTERTOP SUGGESTED ALIGNMENT 0 9 0000000 0 0 M 908 - 956 0 DATUM: BOTTOM OF CHASSIS B ELECTRIC CORD ANTI-TIP BRACKET 0

FRONT VIEW

0 100 200

400

FISHER & PAYKEL

DATA SHEET 30" Contemporary Freestanding Range

Model no:

OR30SDI6X1, OR30SDE6X1

(refer page 1 for metric measurements)

Product Dimensions	mm
Overall height of range (from floor to cooktop, excluding trim)	min 908 max 956
® Overall width of range	759
© Overall depth of range including handle and dials	679
Depth from front of range to rear (excl. handle and dials)	641
© Depth from rear of chassis to front of side panel	638
E Height from top of cooktop to top of optional backguard	76
Height of cooktop front face (excl. chamfer)	32
Depth of rear trim / optional backguard	51
① Height from countertop to bottom of chassis	808
Height from countertop to bottom of control panel	147
Height from top of door to bottom of chassis	641
Height from top of warmer drawer to bottom of chassis	151
Height from handle to bottom of chassis	570
N Thickness of handle rail	23
Width of handle (including standoffs)	710
Depth of handle (measured from front of door)	41
Depth of open door to front of side panel	417
Adjustable feet height	min 92 max 140
Toekick depth - with optional toe kick panel- without toe kick panel	52 56
① Width of optional toe kick panel	757
Cavity Dimensions	
Overall width of cavity	min 762
Overall depth of cavity	641
Overall height of cavity	min 908 max 956

IMPORTANT NOTE: For full installation and clearance details please refer to our installation manual.

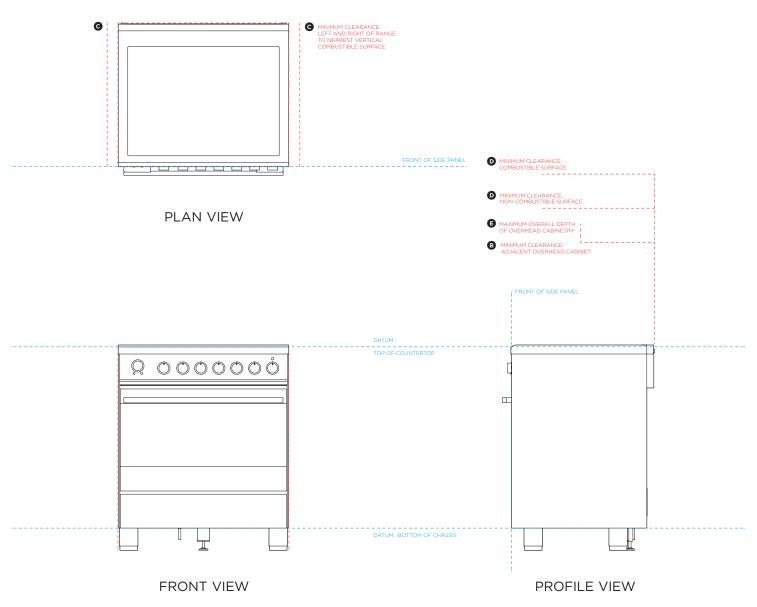
INDICATES CAVITY CLEARANCES ------INDICATES PRODUCT DATUM ------

DATE: 12.03.2019

•

PROFILE VIEW

DATUM: FRONT EDGE OF SIDE PANEL



0 100 200

400

millimetres

FISHER & PAYKEL

DATA SHEET 30" Contemporary Freestanding Range

Model no:

OR30SDI6X1, OR30SDE6X1

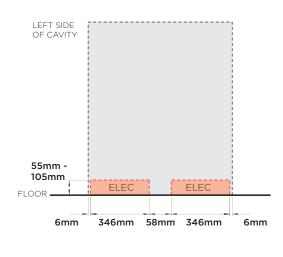
(refer page 5 for metric measurements)

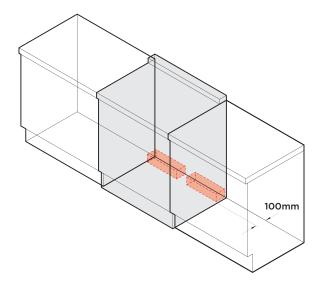
Clearance Dimensions	mm
 Minimum width of ventilation hood installed above range - not shown* 	762
Minimum vertical distance between countertop and cabinet extending above counter	457
Minimum clearance from left and right of range to nearest vertical combustible surface	50
Minimum clearance from cooking surface to: overhead cabinet centred above the cooktop (combustible / unprotected)	762
 overhead cabinet centred above the cooktop (non-combustible / protected) ventilation hood centred above the cooktop 	610
Maximum overall depth of overhead cabinetry	330

*IMPORTANT NOTE: For full installation and clearance details please refer to our installation manual.

INDICATES CLEARANCES ------INDICATES PRODUCT DATUM ------

DATE: 12.03.2019





REAR OF CAVITY

FISHER & PAYKEL

DATA SHEET 30" Contemporary Freestanding Range

м	aha	l no

OR30SDI6X1, OR30SDE6X1

(refer page 3 for imperial measurements)

100L
120 VAC, 60Hz
50 amp circuit
4-prong grounding type [NEMA 14-50P plug
109kgs

*IMPORTANT NOTE: For full installation and clearance details please refer to our installation manual.

DATE: 12.03.2019