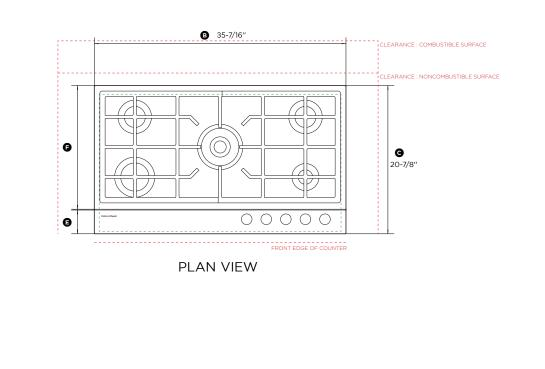
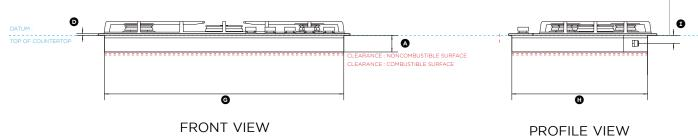
# **DATA SHEET**







### 36" GAS ON STEEL COOKTOP

Model no:

CLEARANCE : COMBUSTIBLE SURFACE

#### CG365DNGX1, CG365DLPX1

(refer page 2 for metric measurements)

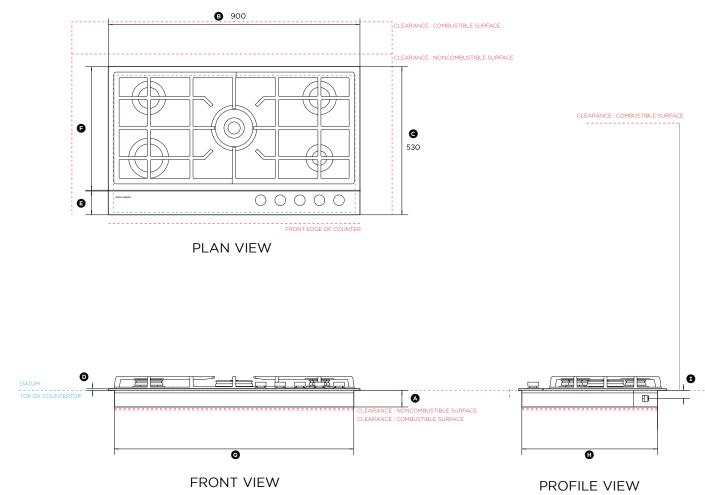
Dimensions	in
Height of chassis (below top of countertop)	2 5/16"
Overall width of cooktop	35 7/16"
© Overall depth of cooktop	20 7/8"
Height from counter datum to top of cooktop surface	1/4′′
© Depth of front control panel	3 11/32"
© Depth of cooktop cooking area	17 13/32"
© Width of chassis	33 11/16"
Depth of chassis	19 1/8"
① Distance from top of counter to centre of gas inlet on product	1 3/16"
Minimum Clearances	in
Minimum clearance from left edge of product to nearest vertical surface	5 1/8"
Minimum clearance from right edge of product to nearest vertical surface	4 17/32"
Minimum clearance from rear edge of product to nearest combustible surface	6 5/16"
Minimum clearance from rear edge of product to nearest non- combustible surface	1 25/32"
Minimum clearance from front edge of counter to front edge of product	1 1/4"
Minimum clearance from cooking surface to combustible surface centered above the cooking surface	30"
Maximum overall depth of overhead cabinetry	13"
Minimum clearance below top of countertop to nearest combustible surface	2 3/4"
Minimum clearance below top of countertop to Fisher & Paykel oven or nearest non-combustible surface	2 9/16"
Cutout Dimensions	in
Overall width of cutout*	34 1/16"
Overall depth of cutout*	19 9/32"

\* Note cutout position is centred to the cooktop width but offset to the cooktop depth. Cutout front depth is 3/8" from the front edge of the product.

DATE: 9.11.2023 90001654B

IMPORTANT NOTE: Throughout this guide, dimensions may vary by  $\pm 2mm$  (3/32"). Please read the installation manual for detailed information on installing the product. www.fisherpaykel.com

# **DATA SHEET**



## 0 100 200 400 Millimeti

### 36" GAS ON STEEL COOKTOP

Model no:

#### CG365DNGX1, CG365DLPX1

(refer page 1 for imperial measurements)

Dimensions	mm
A Height of chassis (below top of countertop)	59
Overall width of cooktop	900
© Overall depth of cooktop	530
Height from counter datum to top of cooktop surface	$\epsilon$
© Depth of front control panel	85
© Depth of cooktop cooking area	442
Width of chassis	856
H Depth of chassis	486
① Distance from top of counter to centre of gas inlet on product	30
Minimum Clearances	mm
Minimum clearance from left edge of product to nearest vertical surface	130
Minimum clearance from right edge of product to nearest vertical surface	115
Minimum clearance from rear edge of product to nearest combustible surface	160
Minimum clearance from rear edge of product to nearest non- combustible surface	45
Minimum clearance from front edge of counter to front edge of product	32
Minimum clearance from cooking surface to combustible surface centered above the cooking surface	762
Maximum overall depth of overhead cabinetry	330
Minimum clearance below top of countertop to nearest combustible surface	70
Minimum clearance below top of countertop to Fisher & Paykel oven or nearest non-combustible surface	65
Cutout Dimensions	mm
Overall width of cutout*	865
Overall depth of cutout*	490

\* Note cutout position is centred to the cooktop width but offset to the cooktop depth. Cutout front depth is 9mm from the front edge of the product.

DATE: 9.11.2023 90001654B

IMPORTANT NOTE: Throughout this guide, dimensions may vary by  $\pm 2mm$  (3/32"). Please read the installation manual for detailed information on installing the product. www.fisherpaykel.com