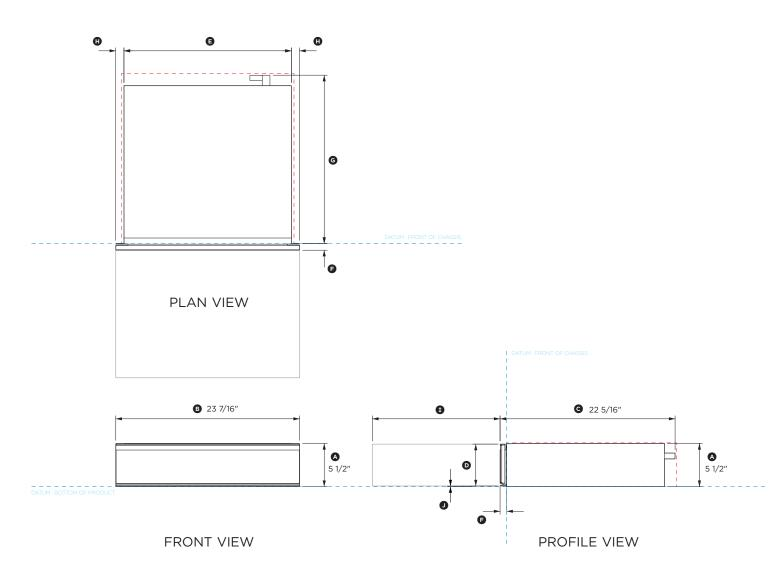
FISHER & PAYKEL

DATA SHEET

Warmer Drawer, 24" - Contemporary style



Model no: WB24SDEX2

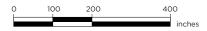
(refer page 2 for metric measurements)

Product Dimensions	in
Overall height of warmer drawer	5 1/2"
Overall width of warmer drawer	23 7/16"
© Overall depth of drawer (includes front panel & power plug, excludes stainless cap)	22 5/16"
 Height of drawer front panel 	5 3/8"
© Width of chassis	21 3/8″
© Depth of drawer front panel and flange (excludes stainless cap)	13/16″
© Depth of chassis (includes power plug, excludes flange)	21 9/16″
O Distance from side of chassis to side of drawer front	1 1/16″
③ Depth of open drawer (measured from front of drawer panel)	16 5/16"
 Height from bottom of chassis to bottom of front panel 	1/16″

Clearance Dimensions	in
Minimum inside height of cavity	5 9/16"
Minimum inside width of cavity	22 1/16"
Minimum inside depth of cavity	21 5/8"
Overall width of cabinetry	23 5/8"
Minimum clearance between top of front panel and upper cabinetry panel	1/8"
Minimum clearance between bottom of front panel and lower cabinetry panel	1/16"

DATE: 06.04.2021

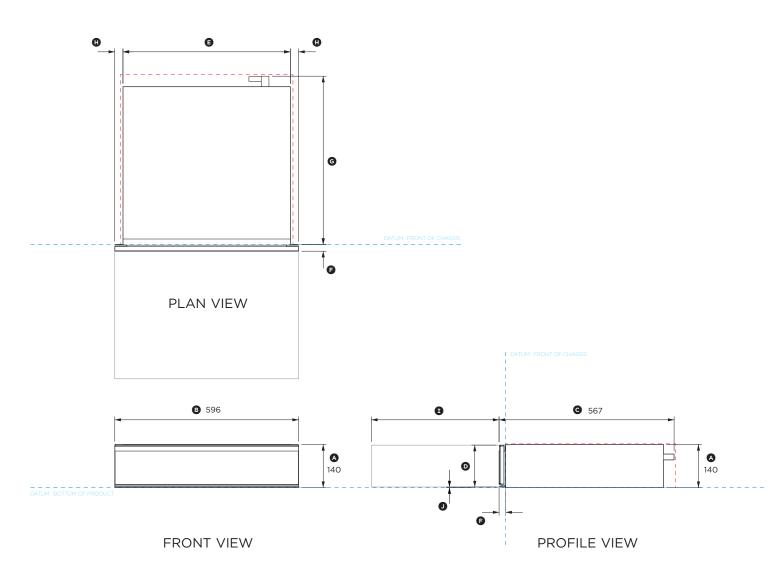
IMPORTANT NOTE: Throughout this guide, dimensions may vary by ±2mm (1/16"). Please read the installation manual for detailed information on installing the product. For full installation instructions & specifications visit fisherpaykel.com



FISHER & PAYKEL

DATA SHEET

Warmer Drawer, 24" - Contemporary style



Model no: WB24SDEX2

(refer page 1 for imperial measurements)

Product Dimensions	mm
Overall height of warmer drawer	140
Overall width of warmer drawer	596
© Overall depth of drawer (incl. front panel & power plug, excludes stainless cap)	567
 Height of drawer front panel 	136
© Width of chassis	543
© Depth of drawer front panel and flange (excludes stainless cap)	20
© Depth of chassis (incl. power plug)	547
Distance from side of chassis to side of drawer front	26.5
① Depth of open drawer (measured from front of drawer panel)	414
 Height from bottom of chassis to bottom of front panel 	2

Clearance Dimensions	mm
Minimum inside height of cavity	142
Minimum inside width of cavity	560
Minimum inside depth of cavity	550
Overall width of cabinetry	600
Minimum clearance between top of front panel and upper cabinetry panel	3
Minimum clearance between bottom of front panel and lower cabinetry panel	2

DATE: 06.04.2021

IMPORTANT NOTE: Throughout this guide, dimensions may vary by $\pm 2mm$ (1/16"). Please read the installation manual for detailed information on installing the product. For full installation instructions & specifications visit fisherpaykel.com

