FISHER & PAYKEL

DATA SHEET Integrated Rangehood

Model no:

HPB3011-4, HPB3011-6

(refer page 2 for metric measurements)

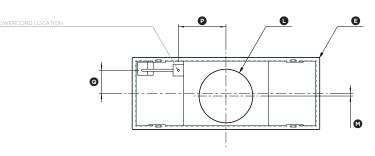
Product Dimensions	inches	
Overall height of rangehood including duct adapter	16 1/4	
Overall width of rangehood Overall width of rangeh	28 3/4	
© Overall depth of rangehood	11	
 Thickness of flange 	3/32	
© Corner radius of flange	1/8	
© Overall height of chassis excluding duct adapter	15	
I Height of chassis at side	4 1/4	
Overall width of chassis	27 9/16	
③ Width of chassis blower housing	13	
 Depth of chassis including mounting brackets 	10 5/16	
	9 15/16	
© Outside diameter of duct adapter	8 1/4	
 Ø Offset of duct outlet forward from centre 	3/8	
N Distance from front of flange to LED strip	13/16	
 Depth of LED strip 	1 1/4	
Width from centreline to powercord	7 5/16	
Depth from centreline to powercord	3 11/16	
Cutout Dimensions	inches	
Width of cutout (centred to product)	27 3/4	
Depth of cutout (centred to product)	10 1/16	
Thickness of cabinetry surface	5/8 - 1 1/2	
Height from base of product to cooking surface	inches	
Minimum - refer to cooktop/range specifications		
Maximum recommended	42	
Electrical Requirements		
Supply	120V 60Hz	
Service	15 amp circuit	
LED color temperature	3000K	
Unit Weight	46lb	

INDICATES PRODUCT DATUM ------

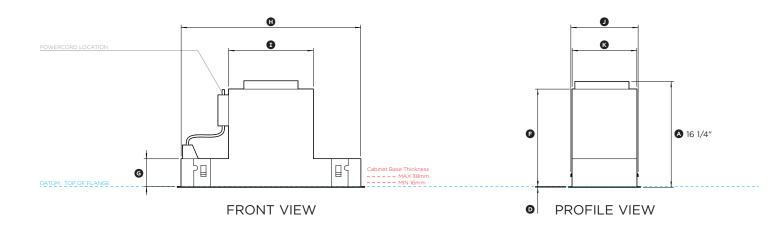
INDICATES CABINETRY CLEARANCES ------

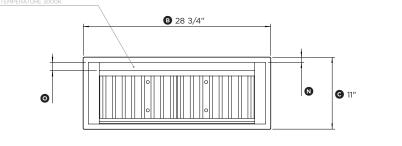
DATE: 18.05.2021

IMPORTANT NOTE: Throughout this guide, dimensions may vary by ±2mm (1/16"). Please read the installation manual for detailed information on installing the product. For full installation instructions & specifications visit fisherpaykel.com



PLAN VIEW





BOTTOM VIEW

FISHER & PAYKEL

DATA SHEET Integrated Rangehood

Model no:

HPB3011-4, HPB3011-6

(refer page 1 for imperial measurements)

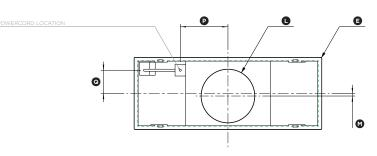
Product Dimensions	mm	
Overall height of rangehood including duct adapter	412	
Overall width of rangehood	730	
© Overall depth of rangehood	280	
 Thickness of flange 	2.5	
© Corner radius of flange	3.5	
© Overall height of chassis excluding duct adapter	380	
 G Height of chassis at side 	108	
Overall width of chassis	700	
③ Width of chassis blower housing	330	
 Depth of chassis including mounting brackets 	262	
© Depth of chassis excluding mounting brackets	252	
© Outside diameter of duct adapter	210	
Offset of duct outlet forward from centre	10	
Distance from front of flange to LED strip	20	
 Depth of LED strip 	32	
 Width from centreline to powercord 	186	
Depth from centreline to powercord	93	
Cutout Dimensions	mm	
Width of cutout (centred to product)	705	
Depth of cutout (centred to product)	255	
Thickness of cabinetry surface	16-38	
Height from base of product to cooking surface	mm	
Minimum - refer to cooktop/range specifications		
Maximum recommended	1067	
Electrical Requirements		
Supply	120V 60Hz	
Service	15 amp circuit	
LED color temperature	3000K	
Unit Weight	17kg	

DATE: 18.05.2021

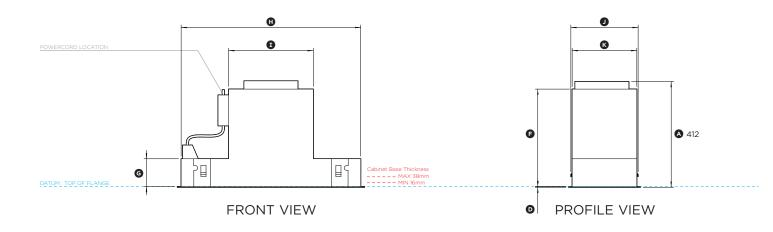
100 200

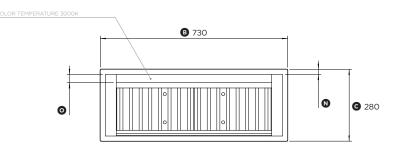
400 Millimetres

> IMPORTANT NOTE: Throughout this guide, dimensions may vary by ±2mm (1/16"). Please read the installation manual for detailed information on installing the product. For full installation instructions & specifications visit fisherpaykel.com



PLAN VIEW





BOTTOM VIEW