FABRIC CARE SOLUTION

PLANNING GUIDE

WH1160H1 | WH1160HG1 | DH9060H1 | DH9060HG1 | DH9060HL1 | DH9060HLG1 | FC1260H1 | FC1260HG1

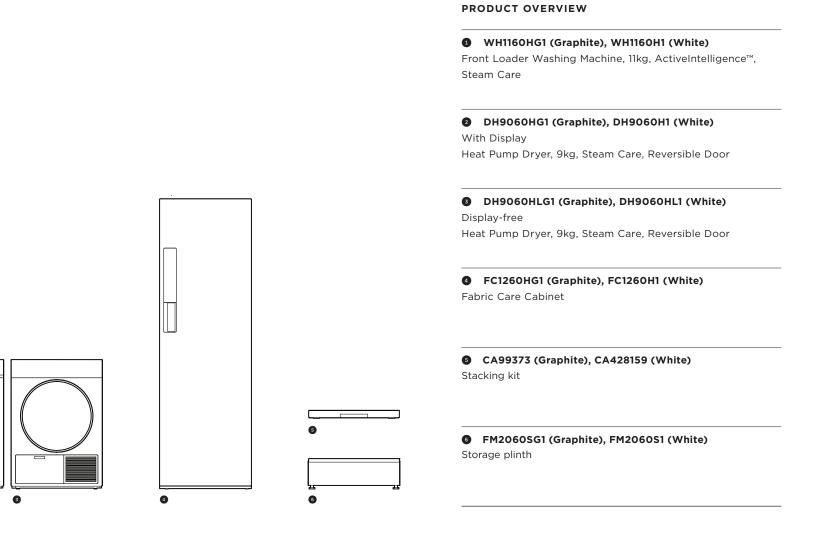
FISHER & PAYKEL

This comprehensive planning guide provides you with the framework and tools to achieve your desired design outcome with Fisher & Paykel appliances. In this guide, you will find a range of conceptual, detailed, and dimensional product information to bring your ideas to life and create spaces that truly reflect your vision.

CONTENTS

CONCEPT DESIGN	PAGE	DEVELOPED AND DETAILED DESIGN	PAGE	DEVELOPED AND DETAILED DESIGN	PAGE
Design choices	4 - 5	Data Sheets		Door Opening & Door Swing	33-34
Specification Guide	7- 12	Washing Machine	14		
		Heat Pump Dryer - Display	15	Service	
		Heat Pump Dryer - Display-free	16	Washing Machine	36
		Fabric Care Cabinet	17	Heat Pump Dryer	37
		Storage Plinth	18	Fabric Care Cabinet	38
		Gap Considerations	20		
		Flush & Proud Installation	22		
		Multiple Installation	24-25		
		Stacked	26		
		Stacked with Plinth	27		
		Side by side with Fabric Care Cabinet	28		
		Side by side with Plinths Fabric Care Cabinet	29		
		Stacked with Plinth and Fabric Care Cabinet	30		
		Stacked with Plinth and 2x Fabric Care Cabinet	31		

DESIGN CHOICES

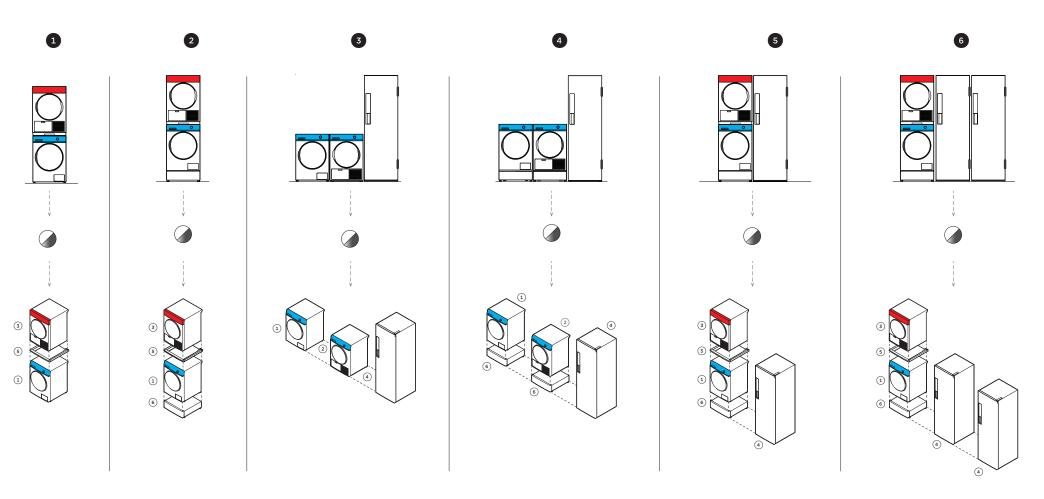


0

0

6

0



MODELS	HINGE	GRAPHITE	
9 Front Load Washing Machine	Left Hinge	WH1160HG1	WH1160H1
Heat Pump Dryer - With Display	Left/Right Hinge	DH9060HG1	DH9060H1
e Heat Pump Dryer - Display-free	Left/Right Hinge	DH9060HLG1	DH9060HL1
Fabric Care Cabinet	Right Hinge	FC1260HG1	FC1260H1
(s) Stacking Kit		CA99373	CA428159
6 Storage Plinth		FM2060SG1	FM2060S1

SPECIFICATION GUIDE



OVERVIEW

Care for every corner of the wardrobe with an ecosystem of fabric care products that combine diverse functions to deliver exceptional results. From precision sensing to autonomous technologies, the fabric care suite removes the guesswork, delivering the perfect balance across each product to ensure optimal care for every garment.

FEATURES

- ① With multiple configurations from compact to large, this modular fabric care solution is designed to work for every space of the evolving home.
- ② From delicates to durables, and everyday to occasional, there is a specialist cycle that ensures optimal care for every type of garment.
- ③ Featuring a range of specialised environments and cycles, designed to lengthen the life of a garment and care for them with minimal environmental impact.
- ④ Timeless in design, the fabric care suite is engineered with premium materials and precise manufacturing, enabling long-lasting care for both product and garment.

PRODUCTS

Front Loader Washing Machine, 11kg, ActiveIntelligence™,

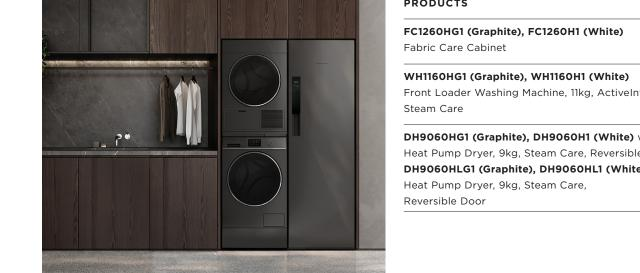
DH9060HG1 (Graphite), DH9060H1 (White) with display, Heat Pump Dryer, 9kg, Steam Care, Reversible Door DH9060HLG1 (Graphite), DH9060HL1 (White) Display-free, Heat Pump Dryer, 9kg, Steam Care,

ACCESSORIES

FM2060SG1 (Graphite), FM2060S1 (White) Storage Plinth

CA99373(Graphite), CA428159 (White)

Stacking kit



The models shown in this Specification Guide may not be available in all markets and are subject to change at any time. Product specifications may vary from those shown. This Specification Guide should not be used as installation guidance for any product. Further information is required to safely and correctly install the products featured here. Specific installation guidance will be available with the product on delivery and on our website fisherpaykel.com



OVERVIEW

Enjoy ready-to-wear convenience with the luxury Fabric Care Cabinet, designed to bring tailored care to all corners of the modern wardrobe. Its unique features include gentle refreshing, deodorising, sanitising and drying, making it suitable for delicate fabrics like silk, wool and leather.

PRODUCTS

FC1260HG1 (Graphite) FC1260H1 (White) Fabric Care Cabinet

ACCESSORIES

Shoe Rack (included)

Five hangers (included)

FEATURES

- Designed to help change laundry habits with four core functions for refreshing, drying, deodorising or sanitising special items
- ② Pair with our Front Loader Washing Machine and Heat Pump Dryer, for a cohesive fabric care ecosystem
- ③ Choose from a sleek Graphite or classic White finish for a clean, considered laundry
- ④ Connected Home and Wi-Fi enabled. The cabinet connects with the Fisher & Paykel SmartHQ[™] app for seamless control
- S Non-plumbed design makes it adaptable to various spaces within the home
- Specialised care for structured garments, including leather, woollen coats, delicate fabrics and outerwear
- Help extend the life of delicate silks, woollens, cottons and linens by reducing their frequency of washing
- Spacious capacity with multiple loading configurations, and four adjustable folding racks
- Dedicated shoe care cycle, coupled with a shoe rack, provides a convenient and hygienic way to care for footwear
- Designed to minimise energy and water usage by reducing the reliance on traditional washing methods

The models shown in this Specification Guide may not be available in all markets and are subject to change at any time. Product specifications may vary from those shown. This Specification Guide should not be used as installation guidance for any product. Further information is required to safely and correctly install the products featured here. Specific installation guidance will be available with the product on delivery and on our website fisherpaykel.com

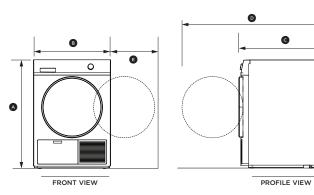
	SPECIFICATIONS	PRODUCT DIMENSIONS		CAVITY DIMENSIONS: STANDARD INSTALLA	TION
Model No.	WH1160H1, WH1160HG1				
imensions	H 850mm W 600mm D 665mm		Θ		
Weight	82kg		►	G	
Electrical					
Supply	220-240V, 50Hz		H N		
Service	10 Amps				
Outlet	3-prong grounding-type				
Plumbing			4		
Supply	Hose set provided				
Pressure	Max. 1MPa (150psi); Min. 50KPa (7psi); Min 6 litres/min	FRONT VIEW	PROFILE VIEW	ISO VIEW	
		Overall height		Minimum height	
		Overall height Height of adjustable mounted feet		Minimum height B Minimum width	
			850		
		Height of adjustable mounted feet	850 min -5 max +10	Minimum width C Minimum overall cavity depth	
		Height of adjustable mounted feet Overall width 	850 min -5 max +10 600	 Minimum width Minimum overall cavity depth Flush with front panel of the product 	

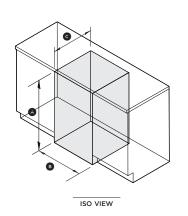
The models shown in this Specification Guide may not be available in all markets and are subject to change at any time. Product specifications may vary from those shown. This Specification Guide should not be used as installation guidance for any product. Further information is required to safely and correctly install the products featured here. Specific installation guidance will be available with the product on delivery and on our website fisherpaykel.com

SPECIFICATIONS			
Model No.	DH9060H1, DH9060HG1		
Dimensions	H 850mm W 600mm D 655mm		
Weight	53kg		
Electrical			
Supply	220-240V, 50Hz		
Service	10 Amps		
Outlet	3-prong grounding-type		
Plumbing			
Supply	Hose set provided		
Pressure	Max. 1MPa (150psi); Min. 50KPa (7psi); Min 6 litres/min		

PRODUCT DIMENSIONS

CAVITY DIMENSIONS: STANDARD INSTALLATION





		mm
A	Overall height	850
	Height of adjustable mounted feet	min -5 max +5
B	Overall width	600
C	Overall depth*	655
D	Depth with the door open**	1080
E	Door clearance to adjacent wall**	min 344

Includes	dial	and	door	whon	closed
includes	ala	and	door	when	ciosed

**Left hinge and right hinge capable

mm (A) Minimum height 862 (B) Overall width 624 © Overall cavity depth • Flush with front panel of the product 650 In cupboard 715 Minimum gap clearance to adjacent 12 product or cabinetry*

* Applies to sides and top

The models shown in this Specification Guide may not be available in all markets and are subject to change at any time. Product specifications may vary from those shown. This Specification Guide should not be used as installation guidance for any product. Further information is required to safely and correctly install the products featured here. Specific installation guidance will be available with the product on delivery and on our website fisherpaykel.com

	SPECIFICATIONS
Model No.	DH9060HL1, DH9060HLG11
Dimensions	H 850mm W 600mm D 655mm
Weight	53kg
Electrical	
Supply	220-240V, 50Hz
Service	10 Amps
Outlet	3-prong grounding-type
Plumbing	
Supply	Hose set provided
Pressure	Max. 1MPa (150psi); Min. 50KPa (7psi); Min 6 litres/min

FRONT VIEW PROFILE VIEW

PRODUCT DIMENSIONS

	mm
Overall height	850
Height of adjustable mounted feet	min -5 max +5
Overall width	600
ⓒ Overall depth*	655
Depth with the door open**	1080
© Door clearance to adjacent wall**	min 344

CAVITY DIMENSIONS: STANDARD INSTALLATION

ISO VIEW

	mm
Minimum height	862
B Overall width	624
© Overall cavity depth	
 Flush with front panel of the product 	650
In cupboard	715
Minimum gap clearance to adjacent product or cabinetry*	12
and the second sec	

* Applies to sides and top

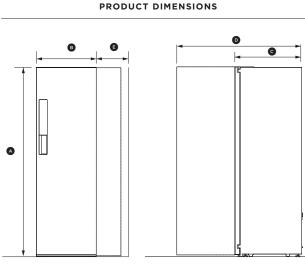
* Includes door when closed

**Left hinge and right hinge capable

The models shown in this Specification Guide may not be available in all markets and are subject to change at any time. Product specifications may vary from those shown. This Specification Guide should not be used as installation guidance for any product. Further information is required to safely and correctly install the products featured here. Specific installation guidance will be available with the product on delivery and on our website fisherpaykel.com

Model No.	FC1260HG1, FC1260H1
Dimensions	H 1900mm W 600mm D 700mm
Weight	130kg
Electrical	
Supply	220-240V, 50Hz
Service	10 Amps
Outlet	3-prong grounding-type

SPECIFICATIONS



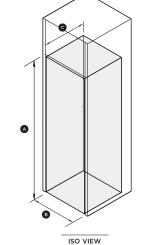
FRONT VIEW

PROFILE VIEW

	mm
Overall height	1900
Height of adjustable mounted feet	min -5 max +5
Overall width	600
© Overall depth	700
Depth with the door open	1285
© Door clearance to adjacent wall	min 235

mm Minimum height 1920 Overall width 640 Overall cavity depth 700 Minimum gap clearance to adjacent product or cabinetry*

* Applies to sides and top

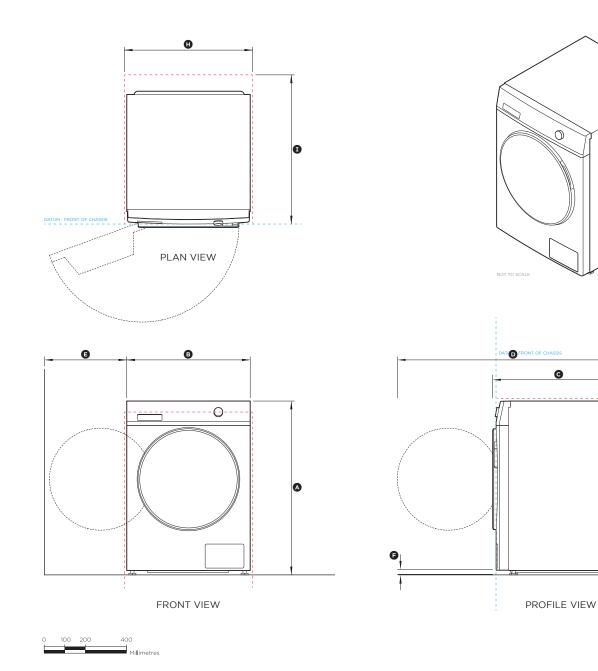


CAVITY DIMENSIONS: STANDARD INSTALLATION

-The models shown in this Specification Guide may not be available in all markets and are subject to change at any time. Product specifications may vary from those shown. This Specification Guide should not be used as installation guidance for any product. Further information is required to safely and correctly install the products featured here. Specific installation guidance will be available with the product on delivery and on our website fisherpaykel.com

DATA SHEETS

DATA SHEET | FRONT LOADER WASHING MACHINE



Model no:

Front Loader Washing Machine, White - WH1160H1 Front Loader Washing Machine, Graphite - WH1160HG1

Product Dimensions	mm
Overall height*	850
Overall width	600
© Overall depth**	665
 Depth with the door open 	1080
Door clearance to adjacent wall	min 355
© Height of adjustable mounted feet	min -5 max 10

* Includes adjustable mounted feet and the range of movement ** Includes dial and door when closed

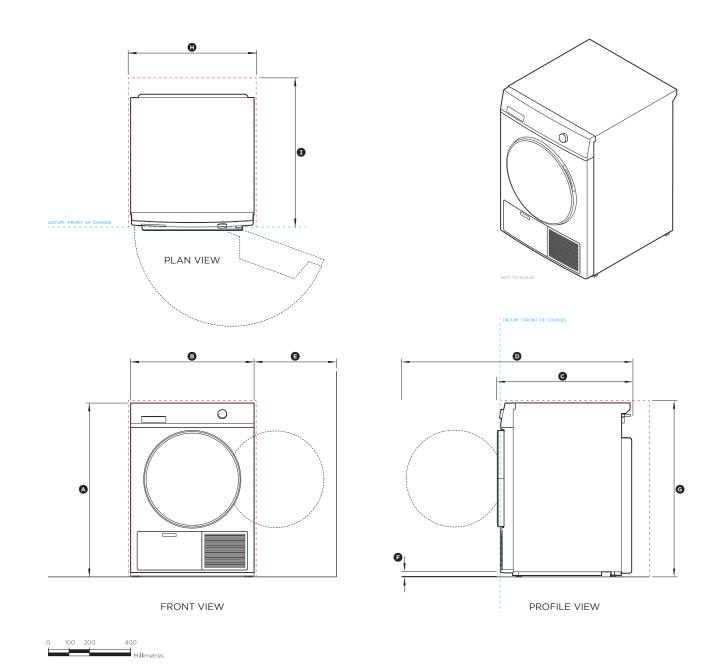
Cavity Dimensions: Standard Installation	mm
© Overall height of cavity*	862
(*) Minimum width	624
③ Minimum overall cavity depthFlush with front panel of the product	665
Minimum gap clearance to adjacent product or cabinetry**	12

* Depends on feet adjustment ** Applies to sides and top

G

IMPORTANT NOTE: For installation instructions please refer to our installation manual.

IMPORTANT NOTE: Throughout this guide, dimensions may vary by ±2mm (1/16"). Please read the installation manual for detailed information on installing the product. For full installation instructions & specifications visit fisherpaykel.com



Model no:

Heat Pump Dryer, Display, White - DH9060H1 Heat Pump Dryer, Display, Graphite - DH9060HG1

Product Dimensions	mm
Overall height*	850
Overall width	600
© Overall depth**	655
Depth with the door open	1080
© Door clearance to adjacent wall***	min 344
(F) Height of adjustable mounted feet	min -5 max 5

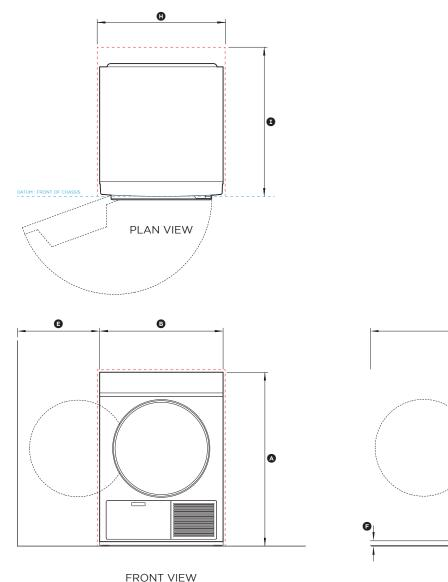
* Includes adjustable mounted feet and the range of movement ** Includes dial and door when closed ****Left hinge and right hinge capable

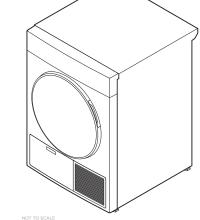
Cavity Dimensions: Standard Installation	mm
© Overall height of cavity*	862
Minimum width	624
① Minimum overall cavity depthFlush with front panel of the product	665
Minimum gap clearance to adjacent product or cabinetry**	12

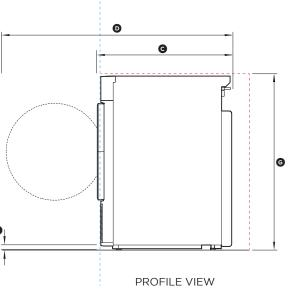
* Depends on feet adjustment ** Applies to sides and top

IMPORTANT NOTE: For installation instructions please refer to our installation manual.

IMPORTANT NOTE: Throughout this guide, dimensions may vary by ±2mm (1/16"). Please read the installation manual for detailed information on installing the product. For full installation instructions & specifications visit fisherpaykel.com







DATUM : FRONT OF CHASSIS

Model no:

Heat Pump Dryer, Display-free, White - DH9060HL1 Heat Pump Dryer, Display-free, Graphite - DH9060HLG1

Product Dimensions	mm
Overall height*	850
® Overall width	600
© Overall depth**	665
 Depth with the door open 	1080
© Door clearance to adjacent wall***	min 344
© Height of adjustable mounted feet	min -5 max 5

* Includes adjustable mounted feet and the range of movement ** Includes dial and door when closed ***Left hinge and right hinge capable

Cavity Dimensions: Standard Installation	mm
© Overall height of cavity*	862
Minimum width	624
Minimum overall cavity depthFlush with front panel of the product	665
Minimum gap clearance to adjacent product or cabinetry**	12

* Depends on feet adjustment

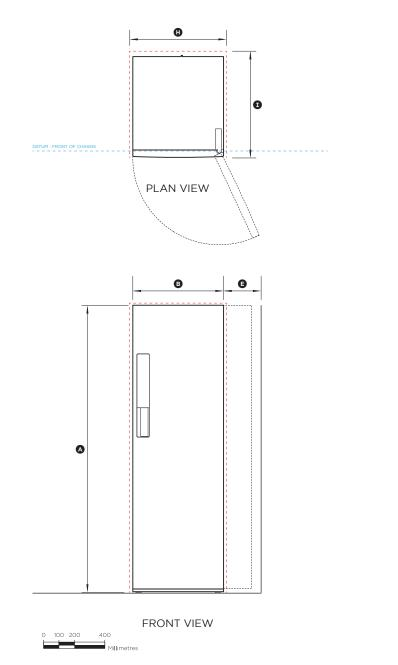
** Applies to sides and top

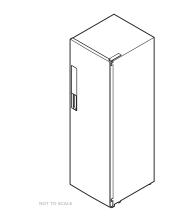
IMPORTANT NOTE: For installation instructions please refer to our installation manual.

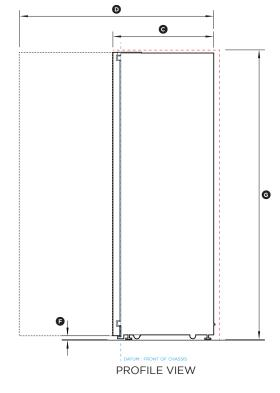
IMPORTANT NOTE: Throughout this guide, dimensions may vary by ±2mm (1/16"). Please read the installation manual for detailed information on installing the product. For full installation instructions & specifications visit fisherpaykel.com

90003059A

DATA SHEET | FABRIC CARE CABINET







Model no:

Fabric Care Cabinet, White - FC1260H1 Fabric Care Cabinet, Graphite - FC1260HG1

Product Dimensions	mm
Overall height*	1900
® Overall width	600
© Overall depth	700
Depth with the door open	1285
© Door clearance to adjacent wall	min 235
© Height of adjustable mounted feet	min -5 max 5

* Includes adjustable mounted feet and the range of movement

Cavity Dimensions: Standard Installation	mm
© Overall height of cavity*	1920
(*) Minimum width	640
 Minimum overall cavity depth 	700
Minimum gap clearance to adjacent product or cabinetry**	20

* Depends on feet adjustment ** Applies to sides and top

IMPORTANT NOTE: For installation instructions please refer to our installation manual.

IMPORTANT NOTE: Throughout this guide, dimensions may vary by ±2mm (1/16"). Please read the installation manual for detailed information on installing the product. For full installation instructions & specifications visit fisherpaykel.com

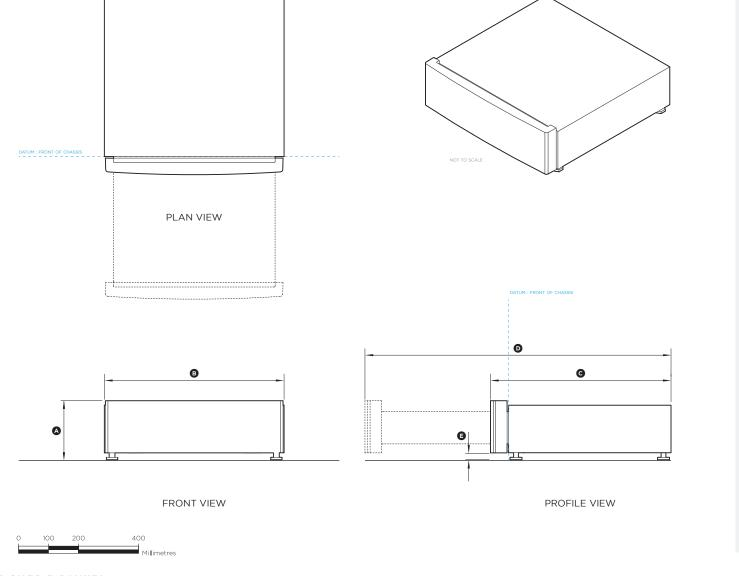


Storage Plinth, Graphite - FM2060SG1 Storage Plinth, White - FM2060S1

Product Dimensions	mm
Overall height	200
Overall width	600
© Overall depth	603
 Depth with the drawer open 	1040
(E) Height of adjustable mounted feet	min -5 max 10

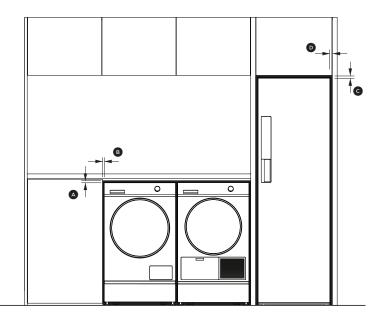
IMPORTANT NOTE: For installation instructions please refer to our installation manual.

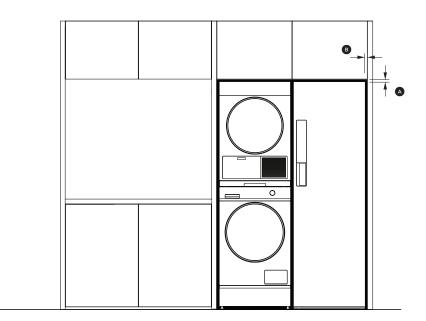
IMPORTANT NOTE: Throughout this guide, dimensions may vary by ±2mm (1/16"). Please read the installation manual for detailed information on installing the product. For full installation instructions & specifications visit fisherpaykel.com



FISHER & PAYKEL

GAP CONSIDERATION





GAP CONSIDERATIONS

FABRIC CARE CABINET AND LAUNDRY IN SEPERATE CABINETS

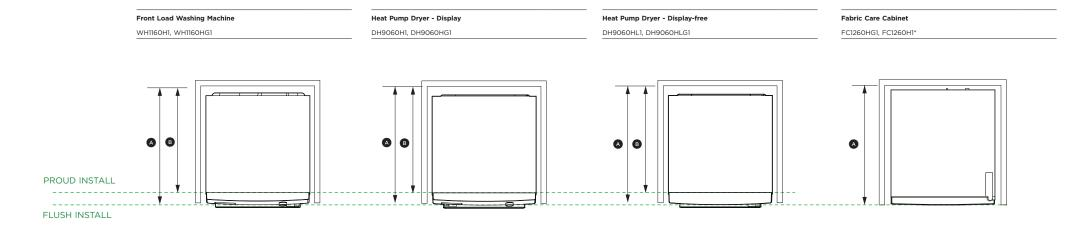
A	Horizontal gap Washing Machine and Heat Pump Dryer	12
B	Vertical gap Washing Machine and Heat Pump Dryer	12
G	Horizontal gap Fabric Care Cabinet	20
D	Vertical gap Fabric Care Cabinet	20

GAP CONSIDERATIONS

FABRIC CARE CABINET AND LAUNDRY IN JOINED CABINET

A Horizontal gap Washing Machine and Heat Pump Dryer and Fabric Care Cabinet	20
Vertical gap Washing Machine and Heat Pump Dryer and Fabric Care Cabinet	20

FLUSH & PROUD INSTALLATION



Installation Depth	mm	Installat
Iush install cabinet depth	725	A Flus
Proud install cabinet depth	665	B Prou

Installation Depth	mm
 Flush install cabinet depth 	725
Proud install cabinet depth	665

Ins	tallation Depth	
A	Flush install cabinet depth	
в	Proud install cabinet depth	

Installation Depth	mm
 Flush install cabinet depth 	700

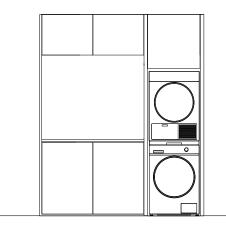
*IMPORTANT NOTE

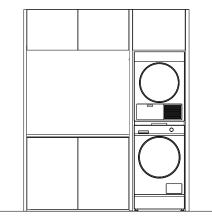
mm

725 665

> This version of our Fabric Care Cabinet uses steam to treat the clothes, some of which will escape the product. It was designed to have a good ventilation around itself, as in a laundry space, so moisture will not build up. If installed within a wardrobe, ventilation (similar to the requirement for laundry spaces) must be ensured, mainly during operation.

MULTIPLE INSTALLATION





STACKED

WH1160HG1, WH1160H1 Front Loader Washing Machine

DH9060HLG1, DH9060HL1 (Display-free*) Heat Pump Dryer

CA99373, CA428159

Stacking Kit

*Heat Pump controlled through Washer interface

2 STACKED WITH PLINTH

WH1160HG1, WH1160H1 Front Loader Washing Machine

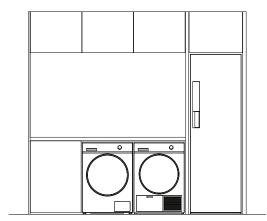
DH9060HLG1, DH9060HL1 (Display-free*) Heat Pump Dryer

FM2060SG1, FM2060S1 Storage Plinth

CA99373, CA428159

Stacking Kit

*Heat Pump controlled through Washer interface



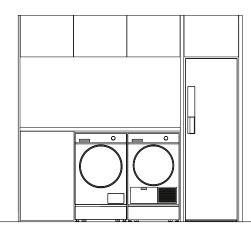
3 SIDE BY SIDE WITH FABRIC CARE CABINET

WH1160HG1, WH1160H1 Front Loader Washing Machine

DH9060HG1, DH9060H1 (Display)

Heat Pump Dryer

FC1260HG1, FC1260H1 Fabric Care Cabinet



SIDE BY SIDE WITH PLINTHS AND FABRIC CARE CABINET

WH1160HG1, WH1160H1 Front Loader Washing Machine

DH9060HG1, DH9060H1 (Display)

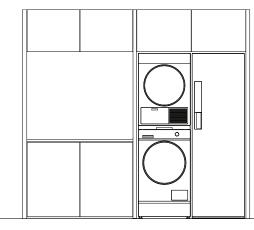
Heat Pump Dryer

FC1260HG1, FC1260H1

Fabric Care Cabinet

FM2060SG1, FM2060S1

Storage Plinth x 2



5 STACKED WITH PLINTH AND FABRIC CARE CABINET

WH1160HG1, WH1160H1 Front Loader Washing Machine

DH9060HLG1, DH9060HL1 (Display-free*) Heat Pump Dryer

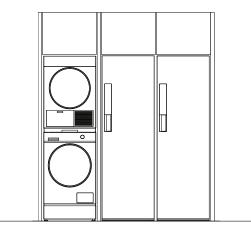
FC1260HG1, FC1260H1 Fabric Care Cabinet

FM2060SG1, FM2060S1 Storage Plinth

CA99373, CA428159

Stacking Kit

*Heat Pump controlled through Washer interface



6 STACKED WITH PLINTH AND 2X FABRIC CARE CABINET

WH1160HG1, WH1160H1 Front Loader Washing Machine

DH9060HLG1, DH9060HL1 (Display-free*) Heat Pump Dryer

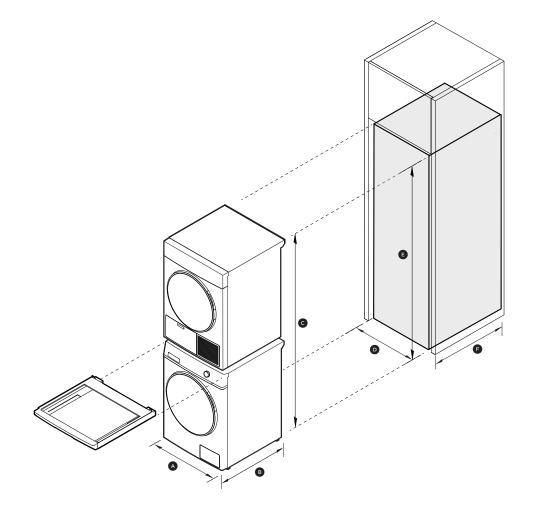
FC1260HG1, FC1260H1 Fabric Care Cabinet x 2

FM2060SG1, FM2060S1 Storage Plinth

CA99373, CA428159

Stacking Kit

*Heat Pump controlled through Washer interface



Model nos:

Front Loader Washing Machine - WH1160HG1/WH1160H1 Heat Pump Dryer - DH9060HG1/DH9060H1 Stacking Kit - CA99373/CA428159

IMPORTANT!

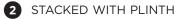
For ease of installation, ensure cavity has consistent dimensions top to bottom and left to right.

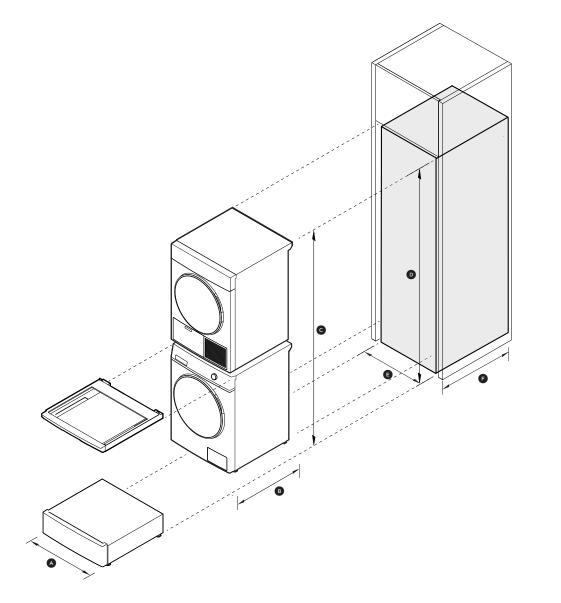
Product Dimensions	mm
Overall width Washer, Dryer and Stacking Kit	600
(B) Overall height Washer, Dryer and Stacking Kit	850
© Overall depth Washer, Dryer and Stacking Kit	665

Cavity Dimensions Washer + Dryer + Stacking Kit (Flush Installation)	mm
Overall width*	624
© Overall height*	1742
© Overall depth	665
*Includes 12 mm surrounding gap	

IMPORTANT NOTE: Throughout this guide, dimensions may vary by ±2mm (1/16"). Please read the installation manual for detailed information on installing the product. For full installation instructions & specifications visit fisherpaykel.com

FISHER & PAYKEL





Model nos:

Front Loader Washing Machine - WH1160HG1/WH1160H1 Heat Pump Dryer - DH9060HG1/DH9060H1 Stacking Kit - CA99373/CA428159 Storage Plinth - FM2060SG1/FM2060S1

IMPORTANT!

E

For ease of installation, ensure cavity has consistent dimensions top to bottom and left to right.

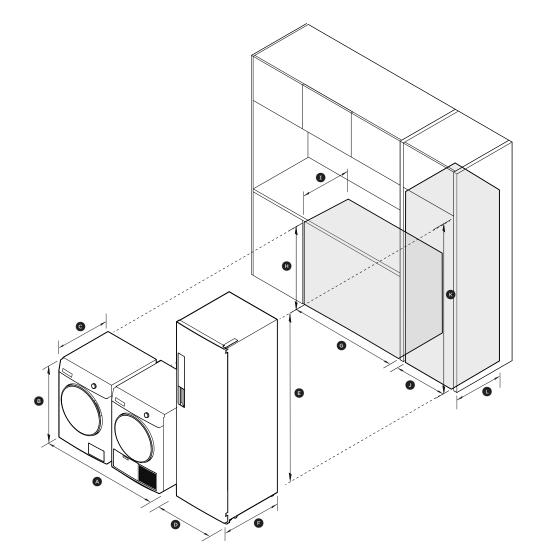
Product Dimensions	mm
Overall width Washer, Dryer, Plinth and Stacking Kit	600
Overall height Washer, Dryer, Plinth and Stacking Kit	1900
© Overall depth Washer, Dryer, Plinth and Stacking Kit	665

Cavity Dimensions Washer + Dryer + Storage Plinth + Stacking Kit (Flush Installation)	mm
Overall width*	624

9 Overall width*	624
) Overall height*	1912
Overall depth	665
naludas 12 mm surrounding gan	

*Includes 12 mm surrounding gap

IMPORTANT NOTE: Throughout this guide, dimensions may vary by ±2mm (1/16"). Please read the installation manual for detailed information on installing the product. For full installation instructions & specifications visit fisherpaykel.com



Model nos:

Front Loader Washing Machine - WH1160HG1/WH1160H1 Heat Pump Dryer - DH9060HG1/DH9060H1 Fabric Care Cabinet - FC1260HG1/FC1260H1

IMPORTANT!

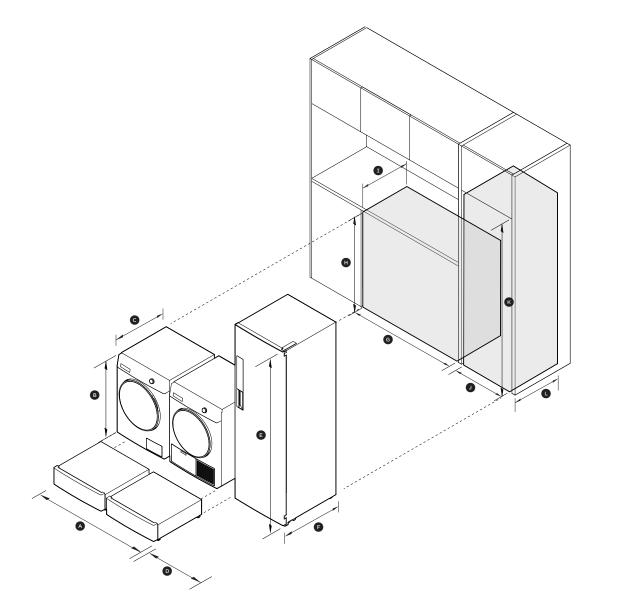
For ease of installation, ensure cavity has consistent dimensions top to bottom and left to right.

Product Dimensions	mm
Overall width Washer and Dryer	1212
Overall height Washer and Dryer	850
© Overall depth Washer and Dryer	665
Overall width Fabric Care Cabinet	600
© Overall height Fabric Care Cabinet	1900
© Overall depth Fabric Care Cabinet	700

Cavity Dimensions Washer + Dryer (Flush Installation)	mm
© Overall width*	1236
(ii) Overall height*	862
 Overall depth 	665
*Includes 12 mm surrounding gap	

Cavity Dimensions Fabric Care Cabinet (Flush Installation)	mm
Overall width*	640
© Overall height*	1920
© Overall depth	700
*Includes 20 mm surrounding gap	

IMPORTANT NOTE: Throughout this guide, dimensions may vary by ±2mm (1/16"). Please read the installation manual for detailed information on installing the product. For full installation instructions & specifications visit fisherpaykel.com



Model nos:

Front Loader Washing Machine - WH1160HG1/WH1160H1 Heat Pump Dryer - DH9060HG1/DH9060H1 Fabric Care Cabinet - FC1260HG1/FC1260H1 Storage Plinth - FM2060SG1/FM2060S1

IMPORTANT!

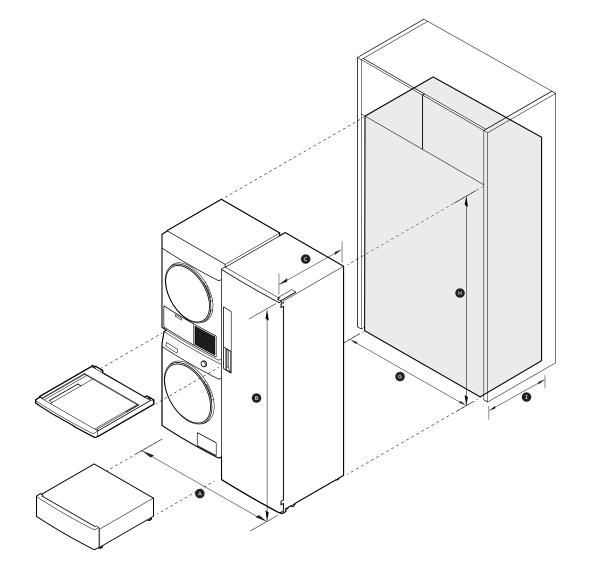
For ease of installation, ensure cavity has consistent dimensions top to bottom and left to right.

Product Dimensions	mm
Overall width Washer, Dryer and Storage Plinth	1212
Overall height Washer, Dryer and Storage Plinth	1030
© Overall depth Washer, Dryer and Storage Plinth	665
 Overall width Fabric Care Cabinet 	600
Overall height Fabric Care Cabinet	1900
© Overall depth Fabric Care Cabinet	700

	vity Dimensions Washer + Dryer + Storage Plinth ush Installation)	mm
6	Overall width*	1236
Ю	Overall height*	1042
I	Overall depth	700
*Inc	cludes 12 mm surrounding gap	

Cavity Dimensions Fabric Care Cabinet (Flush Installation)	mm
③ Overall width*	640
© Overall height*	1920
① Overall depth	700

IMPORTANT NOTE: Throughout this guide, dimensions may vary by $\pm 2mm$ (1/16"). Please read the installation manual for detailed information on installing the product. For full installation instructions & specifications visit fisherpaykel.com



Model nos:

Front Loader Washing Machine - WH1160HG1/WH1160H1 Heat Pump Dryer - DH9060HG1/DH9060H1 Fabric Care Cabinet - FC1260HG1/FC1260H1 Stacking Kit - CA99373/CA428159 Storage Plinth - FM2060SG1/FM2060S1

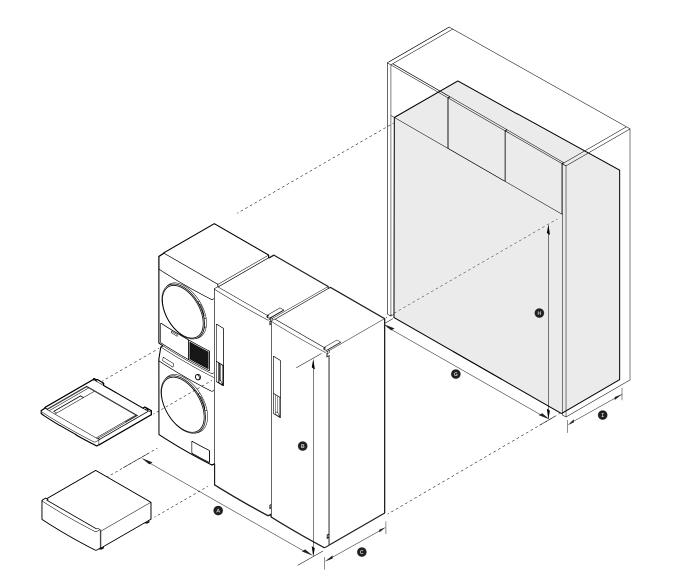
IMPORTANT!

For ease of installation, ensure cavity has consistent dimensions top to bottom and left to right.

	mm
 Overall width Washer, Dryer, Plinth, Stacking Kit and Fabric Care Cabinet 	1220
 Overall height Washer, Dryer, Plinth, Stacking Kit and Fabric Care Cabinet 	1900
 Overall depth Washer, Dryer, Plinth, Stacking Kit and Fabric Care Cabinet 	700
	mm
Cavity Dimensions Washer + Dryer + Plinth + Stacking Kit + Fabric Care Cabinet (Flush Installation)	mm
Fabric Care Cabinet (Flush Installation)	

*Includes 20mm surrounding gap

IMPORTANT NOTE: Throughout this guide, dimensions may vary by ±2mm (1/16"). Please read the installation manual for detailed information on installing the product. For full installation instructions & specifications visit fisherpaykel.com



Model nos:

Front Loader Washing Machine - WH1160HG1/WH1160H1 Heat Pump Dryer - DH9060HG1/DH9060H1 2x Fabric Care Cabinets - FC1260HG1/FC1260H1 Stacking Kit - CA99373/CA428159 Storage Plinth - FM2060SG1/FM2060S1

IMPORTANT!

For ease of installation, ensure cavity has consistent dimensions top to bottom and left to right.

Product Dimensions	mm
 Overall width Washer, Dryer, Plinth, Stacking Kit and 2x Fabric Care Cabinets 	1840
Overall height Washer, Dryer, Plinth, Stacking Kit and 2x Fabric Care Cabinets	1900
© Overall depth Washer, Dryer, Plinth,Stacking Kit and Fabric Care Cabinet	700

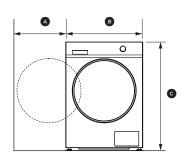
Cavity Dimensions Washer + Dryer + Plinth + Stacking Kit + 2x Fabric Care Cabinets (Flush Installation)	mm

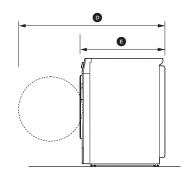
6	Overall width*	1880
Ю	Overall height*	1920
(I)	Overall depth	700

*Includes 20mm surrounding gap

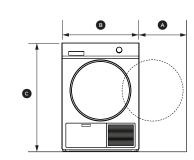
IMPORTANT NOTE: Throughout this guide, dimensions may vary by $\pm 2mm$ (1/16"). Please read the installation manual for detailed information on installing the product. For full installation instructions & specifications visit fisherpaykel.com

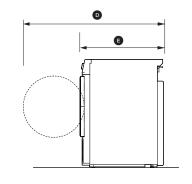
DOOR OPENING & DOOR SWING



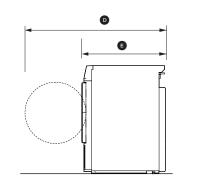


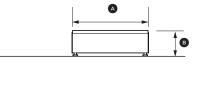
Front Loader Washing Machine WH1160H1, WH1160HG1	
	mm
Overall width	600
B Door clearance to adjacent wall	min. 355
© Overall height	850
Depth with door open	1080
© Overall depth	665

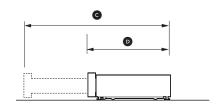




••••	8	
		•







Door opening clearance Heat Pump Drver - Display	
DH9060H1, DH9060HG1	
	mm
Overall width	600
B Door clearance to adjacent wall	min. 344
© Overall height	850
Depth with door open	1080
© Overall depth	655

Door opening clearance Heat Pump Dryer - Display-free DH9060HL1, DH9060HLG1	
	mn
Overall width	600
B Door clearance to adjacent wall	min. 344
© Overall height	850
 Depth with door open 	1080

Door opening clearance

Storage Plinth FM2060S1, FM2060SG1

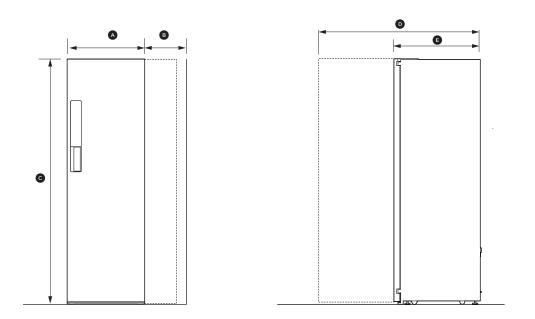
655

	mm
 Overall width 	600
Overall height	200
© Depth with drawer open	1040
 Overall depth 	603

FISHER & PAYKEL

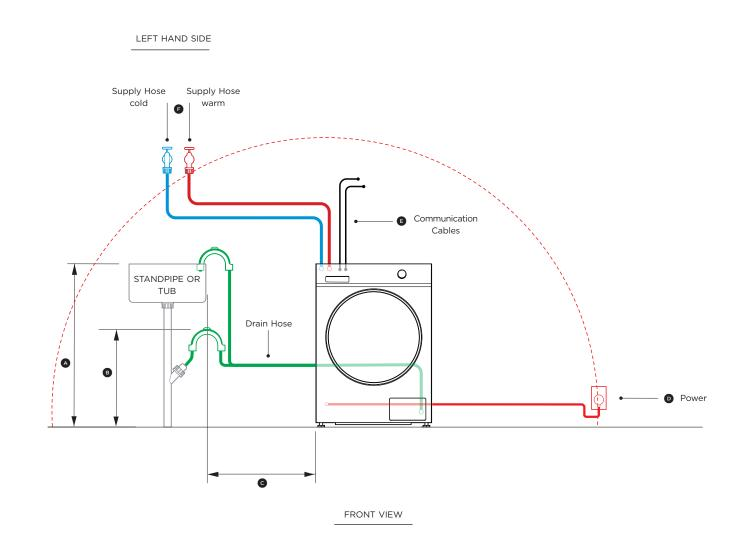
Door opening clearance

Overall depth



Door opening clearance	mn
Fabric Care Cabinet	
FC1260HG1, FC1260H1	
 Fabric Care Cabinet width 	600
B Door clearance to adjacent wall	min 235
Door clearance to adjacent wall with doorpin	50
© Fabric Care Cabinet height	1900
 Depth with door open 	1285
E Fabric Care Cabinet depth	700

SERVICES



Maximum Distance of Hose and Cords

Model nos:

Front Loader Washing Machine - WH1160HG1/WH1160H1

Product Dimensions		mm
 Maximum standpipe or with Storage Plinth 	tub height	1000 800
In Minimum standpipe or with Storage Plinth	tub height	600 400
© Maximum distance to s	standpipe when located on the left	400
Maximum distance to s	standpipe when located on the right	1000
 Maximum power cord length from power outlet 		1500
Maximum length comi	munication cable	2000
Maximum length of co	ld and hot water inlet hose	1500

Specifications	
Electrical	
Supply	220 - 240 VAC, 50 Hz
Service	10 Amps
Outlet	3-prong grounding - type
Plumbing	
Supply	Hose set provided
Pressure	Max. 1MPa (150psi)
	Min. 50KPa (7psi);
	Min 6 litres/min

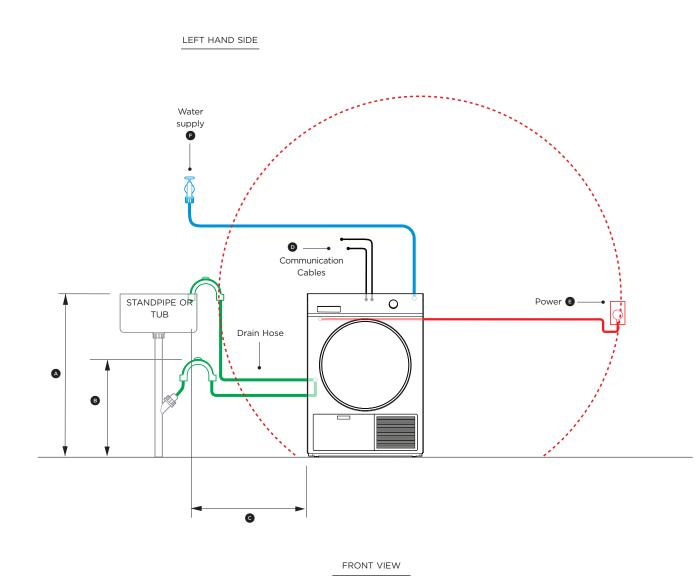
NOTES:

Connections may be located in an adjacent cabinet to either side of the washer

A washer and dryer without separate cold-water inlets shall be no more than 900mm apart.

Multiple product installation require to design the water outlets and power outlets according to local regulations.

IMPORTANT NOTE: Throughout this guide, dimensions may vary by $\pm 2mm$ (1/16"). Please read the installation manual for detailed information on installing the product. For full installation instructions & specifications visit fisherpaykel.com



Maximum Distance of Hose and Cords

Model nos:

Heat Pump Dryer with Display - DH9060HG1, DH9060H1 Heat Pump Dryer Display-free - DH9060HLG1, DH9060HL1

Product Dimensions	mm
 Maximum standpipe or tub height with Storage Plinth 	1000 800
 Minimum standpipe or tub height with Storage Plinth 	600 400
© Maximum distance to standpipe when located on the left	400
Maximum distance to standpipe when located on the right	1000
Maximum power cord length from power outlet	
Maximum length communication cable	
© Maximum length water supply	

Specifications	
Electrical	
Supply	220 - 240 VAC, 50 Hz
Service	10 Amps
Outlet	3-prong grounding-type
Plumbing	
Supply	Hose set provided
Pressure	Max. 1MPa (150psi) Min. 50KPa (7psi); Min 6 litres/min

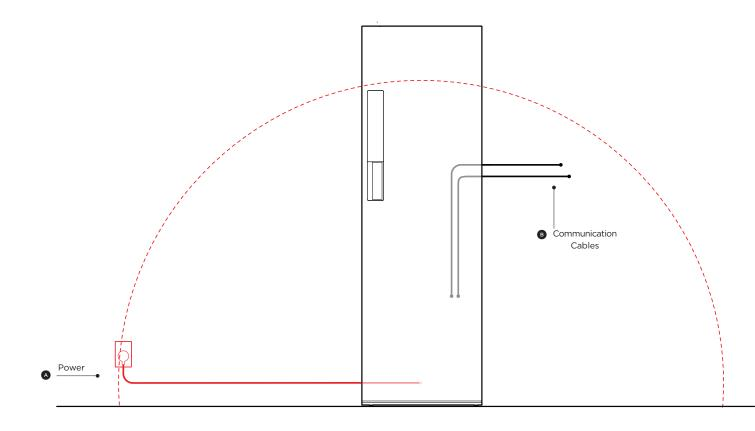
NOTES:

Connections may be located in an adjacent cabinet to either side of dryer

A washer and dryer without separate cold-water inlets shall be no more than 900mm apart.

Multiple product installation require to design the water outlets and power outlets according to local regulations.

IMPORTANT NOTE: Throughout this guide, dimensions may vary by $\pm 2mm$ (1/16"). Please read the installation manual for detailed information on installing the product. For full installation instructions & specifications visit fisherpaykel.com



FRONT VIEW

Maximum Distance of Hose and Cords

Model nos:

Fabric Care Cabinet - FC1260HG1, FC1260H1

Product Dimensions	
A Maximum power cord length from power outlet	1500
Maximum length communication cable 1500	

Specifications	
Electrical	
Supply	220 - 240 VAC, 50 Hz
Service	10 Amps
Outlet	3-prong grounding-type

NOTES:

Connections may be located in an adjacent cabinet to either side of the cabinet

Multiple product installation require to design the power outlets according to local regulations.

IMPORTANT NOTE: Throughout this guide, dimensions may vary by ±2mm (1/16"). Please read the installation manual for detailed information on installing the product. For full installation instructions & specifications visit fisherpaykel.com

FISHER & PAYKEL