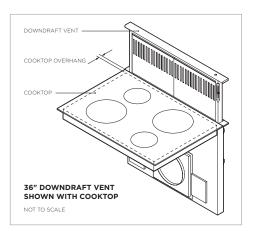
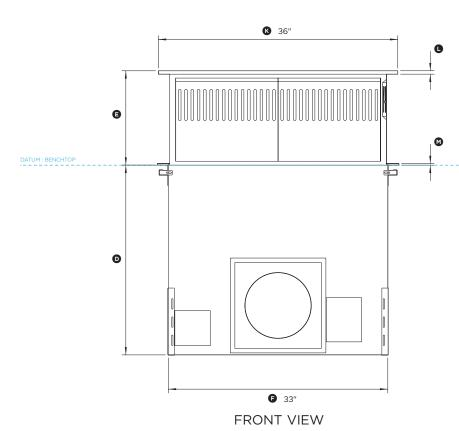
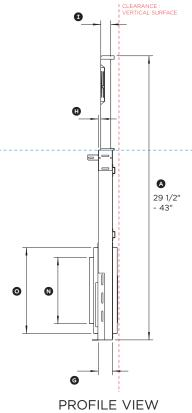
# CLEARANCE: VERTICAL SURFACE PLAN VIEW







## FISHER & PAYKEL

# DATA SHEET 36" Professional Downdraft Vent System

Model no:

#### HD36

(refer page 2 for metric measurements)

	in
Overall height of Downdraft (excluding mounting brackets)	29 1/2" - 43"
Overall width of Downdraft	36 5/16"
Overall depth of Downdraft (excluding mounting brackets)	4 1/4"
Height of chassis below benchtop (excluding mounting brackets	5) 28 3/4"
Height above benchtop	3/4"-145/16"
) Width of chassis	33"
) Depth of chassis	2 1/8"
Depth of ledge for cooktop overhang	3/8"
Depth of projecting vent body	1 1/2"
Depth of top trim	2"
) Width of top trim	36"
Height of top trim	1/2"
Height of end cap	1/4"
Diameter of remote blower connection plate outlet	10"
Height and width of blower connection plate box	13"

Depth of cutout from rear of cooktop overhang*	1 13/16"
* Refer to cooktop installation manual for cooktop dimensions an	d cutout

33 1/2"

Minimum Clearances	in
Minimum clearance to rear of cabinet or wall from cutout	min 1"

Note: Downdrafts require either an internal or external blower. Refer to installation instructions for the blower options and their dimensions.

INDICATES CUTOUT ------INDICATES CABINETRY DATUM -----INDICATES CLEARANCES ------

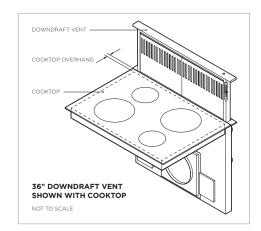
#### DATE: **24.04.2018**

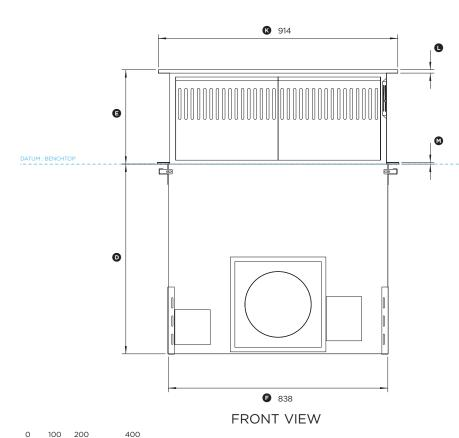
Width of cutout

specifications.

IMPORTANT: Throughout this guide, dimensions may vary by ±2mm (1/16"). Read the installation guide for detailed information on installing the product. For full installation instructions and specifications visit fisherpaykel.com

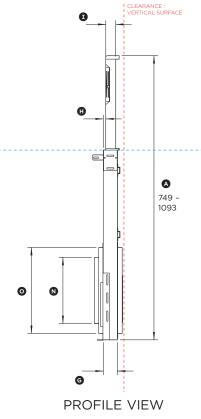
# **B** 922 CLEARANCE : VERTICAL SURFACE 0 **PLAN VIEW**





100 200

**millimetres** 



### FISHER & PAYKEL

#### DATA SHEET 36" Professional Downdraft Vent System

Model no:

#### HD36

(refer page 1 for imperial measurements)

Dimensions	mm
Overall height of Downdraft (excluding mounting brackets)	749 - 1093
Overall width of Downdraft	922
© Overall depth of Downdraft (excluding mounting brackets)	108
Height of chassis below benchtop (excluding mounting brackets)	730
Height above benchtop	19 - 363
© Width of chassis	838
© Depth of chassis	54
Depth of ledge for cooktop overhang	9.5
① Depth of projecting vent body	38
① Depth of top trim	51
® Width of top trim	914
Height of top trim	13
→ Height of end cap	6
Diameter of remote blower connection plate outlet	254
Height and width of blower connection plate box	330

Cutout Dimensions	mm
Width of cutout	851
Depth of cutout from rear of cooktop overhang*	46

\* Refer to cooktop installation manual for cooktop dimensions and cutout specifications.

Minimum Clearances	mm
Minimum clearance to rear of cabinet or wall from cutout	min 25

Note: Downdrafts require either an internal or external blower. Refer to installation instructions for the blower options and their dimensions.

INDICATES CUTOUT -----INDICATES CABINETRY DATUM -----INDICATES CLEARANCES -----

DATE: 24.04.2018

IMPORTANT: Throughout this guide, dimensions may vary by ±2mm (1/16"). Read the installation guide for detailed information on installing the product. For full installation instructions and specifications visit fisherpaykel.com