INTEGRATED DOUBLE DISHDRAWER

PLANNING GUIDE

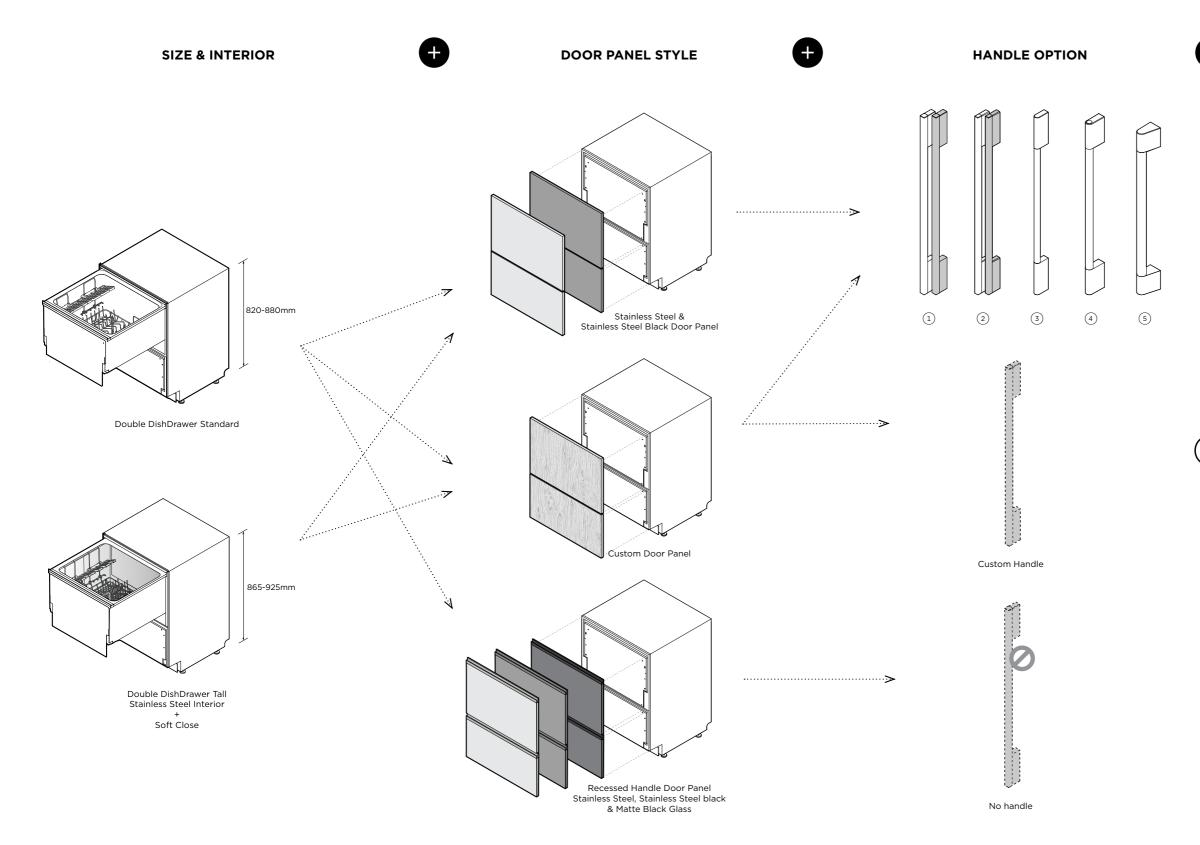
DD60DI9 | DD60DHI9 | DD60DTX6I1 | DD60DTX6HI1

This comprehensive Planning Guide provides you with the framework and tools to achieve your desired design outcome with Fisher & Paykel appliances. In this guide, you will find a range of conceptual, detailed, and dimensional product information to bring your ideas to life and create spaces that truly reflect your vision.

CONTENTS

CONCEPT DESIGN	PAGE	DEVELOPED AND DETAILED DESIGN	PAGE	DEVELOPED AND DETAILED DESIGN	PAGE
Design Choices	3	DD60DI9 DD60DHI9		Handle Kits	14
		Data Sheets Door Panels	4	Contemporary Square	15
		Stainless Steel Door Panels	5	Contemporary Square Fine	16
		Custom Door Panels	6	Contemporary Round	17
		Recessed Handle Door Panels	7	Professional Round Flush	18
		Recessed Handle Matte Black Door Panels	8	Classic Round	19
		Toe Kick Information	9		
		DD60DTX6I1 DD60DTX6HI1			
		Data Sheets Door Panels	10		
		Stainless Steel Door Panels	11		
		Custom Door Panels	12		
		Toe Kick Information	13		

DESIGN CHOICES | INTEGRATED DOUBLE DISHDRAWER

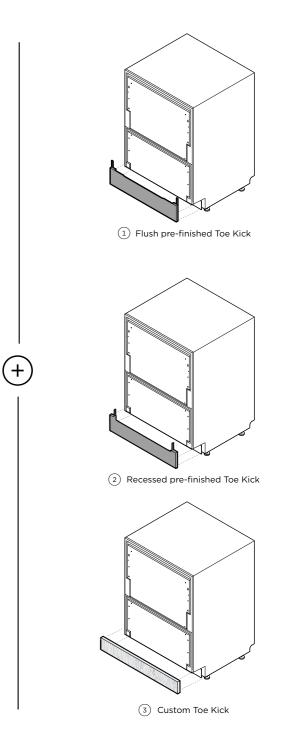


SIZE & INTERIOR	MODELS		DOOR PANEL MODELS		HANDLE MODELS*	HANDLE MODELS*			ТОЕ КІСК	
	Standard Height	Tall Height		Standard Height	Tall Height		Brushed Aluminium	Brushed Aluminium Black Stainless Steel	Standard Height	Toe kicks supplied with product
Double DishDrawer Standard	DD60DI9, DD60DHI9*		Stainless Steel Door Panels	ADDD60DPX	ADDD60DTPX	Contemporary Square Handle*	AHD3-OBDD-60S	AHD3-OBDD-60B	DD60DI9, DD60DHI9	 Flush Pre-finished Toe Kick*
Double DishDrawer Tall with Stainless Steel Interio	or + Soft Close	DD60DTX6I1, DD60DTX6HI1*	Black Stainless Steel Door Panels	ADDD60DPB	ADDD60DTPB	② Contemporary Square Fine Handle*	AHD5-OBDD-60S	AHD5-OBDD-60B		③ Custom Panel Bracket**
			Recessed Handle Stainless Steel Door Panels*	ADDD60DNX		③ Contemporary Round Handle*	AHS-OBDD-60S		Tall Height	Toe kicks supplied with product
Water softener models in selected markets only			Recessed Handle Stainless Steel Black Door Panels	ADDD60DNB		Classic Handle*		AHCL-DDDW-60X	DD60DTX6I1, DD60DTX6HI1	 Flush Pre-finished Toe Kick*
			Recessed Handle Matte Black Glass Door Panels*	ADDD60DZB		S Professional Flush*		AHP3-DWDD-60S		② Recessed Pre-finished Toe Kick**
										③ Custom Toe Kick Bracket
			*Coming soon and in some markets available as pre-	finished models		*Two Handle kits required for Double Dis	shdrawers			(Recessed Pre-finished Toe Kick is also the custom Toe Kick bracke
						Handles can be applied to double DishDr	rawer models with Custom	Door Panels or Stainless Steel Door Panels		
					(Handles are not required for the Recess	sed Door Panels)		*For a 20mm - 36mm recess fro	om front of door bracket to front of toe kick panel*	
									**For a 40mm - 100mm recess	from front of door bracket to front of toe kick panel*
Note: Custom door panels, toekick and handle	es to be manufactured / fitted by cabinet	maker.				Not all handles may be available in all ma	arkets.			

FISHER & PAYKEL



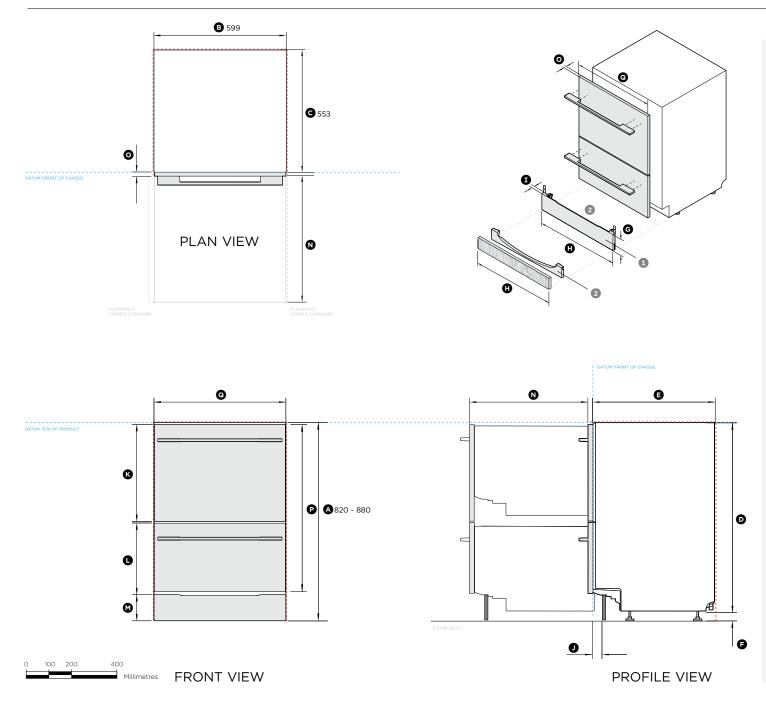
TOE KICK OPTION



DOOR PANEL ACCESSORIES + TOE KICK INFORMATION

DD60DI9 & DD60DHI9

DATA SHEET | INTEGRATED DOUBLE DISHDRAWER Standard 60cm with Stainless Steel Door Panels



Model nos:

DD60DI9 & DD60DHI9 Shown with Stainless Steel Panels, ADDD60DPX Available Black Stainless Steel Panels, ADDD60DPB Shown with Contemporary Square Fine Handle, AHD5-0BDD-60S

Product includes the following Toe Kicks:

Flush Pre-Finished Toe Kick
 Custom Toe Kick bracket

NOTE: Refer to page 3 - Purchase Decision for all door panel and handle options

Product Dimensions	mm
Overall height of product*	820 - 880
Overall width of product	599
© Overall depth of product (without handle and door panel)	553
B Height of chassis	811
E Depth of chassis	553
F Height of feet*	10 - 70
⑥ Flush pre-finished toe kick panel height (customisable) 🛽	58 - 118
Flush pre-finished toe kick panel width Custom Toe Kick panel width	min. 596
 Flush pre-finished toe kick panel depth 	16
② Flush pre-finished toe kick recess depth ③** Custom toe kick bracket recess depth ③**	20 - 36 40 - 100
Height of upper door panel	398
 Height of lower door panel 	311
 Height of toe kick space 	58 - 118
N Maximum extension of drawer	527
 Depth of door panel 	18
P Height of door panels	717
 Door panel width 	595

*Depending on adjustment of levelling feet **Excluding custom toe kick and door panel

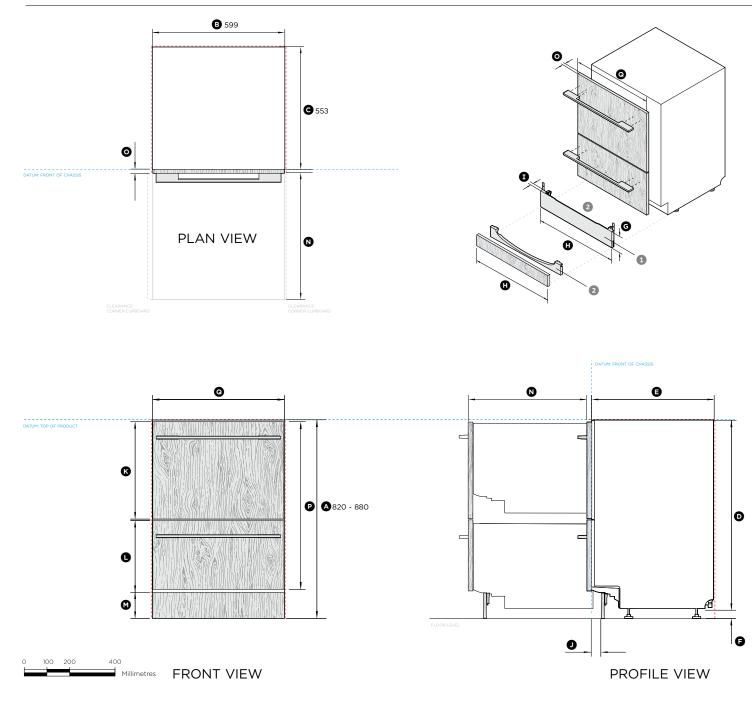
Minimum Clearances	mm
Minimum inside height of cavity*	820
Minimum inside width of cavity	600
Minimum overall depth of cavity**	560
Minimum clearance to corner cupboard	13
Minimum clearance to adjacent cupboard door	2

*Depending on adjustment of levelling feet

**Including 19mm door panels on adjacent cabinetry

IMPORTANT NOTE: Throughout this guide, dimensions may vary by $\pm 2mm$ (1/16"). Please read the Installation Guide for detailed information on installing the product. For full installation instructions visit fisherpaykel.com

DATA SHEET | INTEGRATED DOUBLE DISHDRAWER Standard 60cm with Custom Door Panels



Model nos:

DD60DI9 & DD60DHI9 Shown with Custom Door Panels

Shown with Contemporary Square Fine Handle, AHD5-OBDD-60S

Product includes the following Toe Kicks:

I Flush Pre-Finished Toe Kick

Custom Toe Kick bracket

NOTE: Refer to page 3 - Purchase Decision for all the door panel and handle options

Product Dimensions	mm
A Overall height of product*	820 - 880
Overall width of product	599
\odot Overall depth of product (without handle and door panel)	553
Iteight of chassis	81
E Depth of chassis	553
F Height of feet*	10 - 70
$^{\odot}$ Flush pre-finished toe kick panel height (customisable) $m 0$	58 - 118
 Flush pre-finished toe kick panel width Custom Toe Kick panel width 	min. 596
I Flush pre-finished toe kick panel depth	
 Flush pre-finished toe kick recess depth 3** Custom toe kick bracket recess depth 3** 	20 - 36 40 - 100
Minimum height of upper door panel	398
🕓 Minimum height of lower door panel	31
Height of toe kick space	58 - 118
N Maximum extension of drawer	527
O Depth of door panel	18
P Height of door panels	717
O Door panel width	595

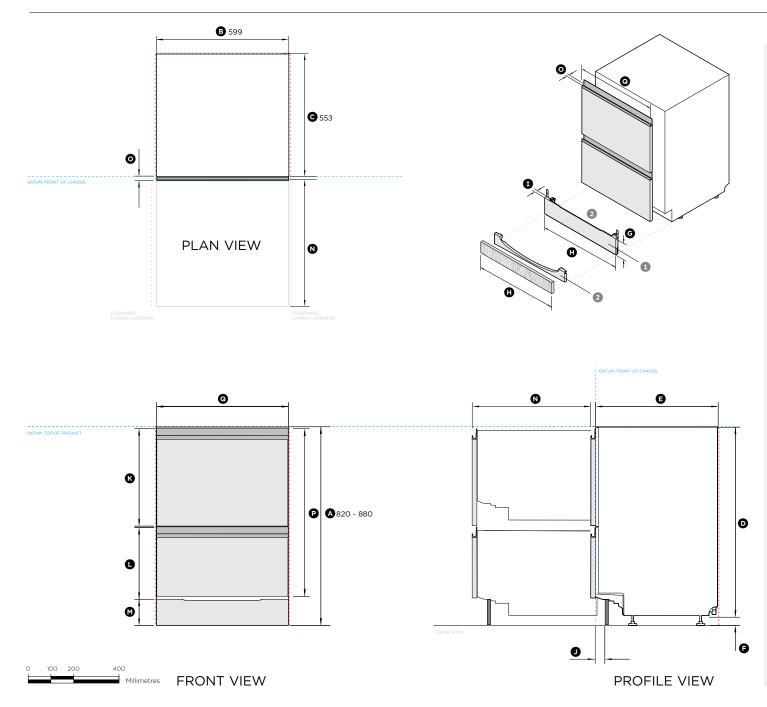
Minimum Clearances	mm
Minimum inside height of cavity*	820
Minimum inside width of cavity	600
Minimum overall depth of cavity**	560
Minimum clearance to corner cupboard	13
Minimum clearance to adjacent cupboard door	2

*Depending on adjustment of levelling feet. **Including 19mm door panels on adjacent cabinetry.

NOTE: Custom door panel and toe kicks to be manufactured/fitted by cabinetmaker.

INDICATES CABINETRY / PRODUCT DATUM -------INDICATES CABINETRY CLEARANCES --------

DATA SHEET | INTEGRATED DOUBLE DISHDRAWER Standard 60cm with Recessed Handle Door Panels



Model nos:

DD60DI9 & DD60DHI9

Shown with Recessed Handle Stainless Steel Panels, ADDD60DNX Available Recessed Handle Stainless Steel Black Panels, ADDD60DNB

Product includes the following Toe Kicks:

I Flush Pre-Finished Toe Kick

Custom Toe Kick bracket

NOTE: Refer to page 3 - Purchase Decision for all door panel and handle options

Product Dimensions	mm
Overall height of product*	820 - 880
Overall width of product	599
© Overall depth of product (without door panel)	553
Iteight of chassis	81
E Depth of chassis***	553
F Height of feet*	10 - 70
© Flush pre-finished toe kick panel height (customisable) 🟮	58 - 118
 Flush pre-finished toe kick panel width Custom Toe Kick panel width 	min. 596
 Flush pre-finished toe kick panel depth (1) 	
④ Flush pre-finished toe kick recess depth ③** Custom toe kick bracket recess depth ③**	20 - 36 40 - 100
Height of upper door panel	398
I Height of lower door panel	309
Height of toe kick space ■	58 - 118
N Maximum extension of drawer	527
 Depth of door panel 	20
P Height of door panels	717
 Door panel width 	595

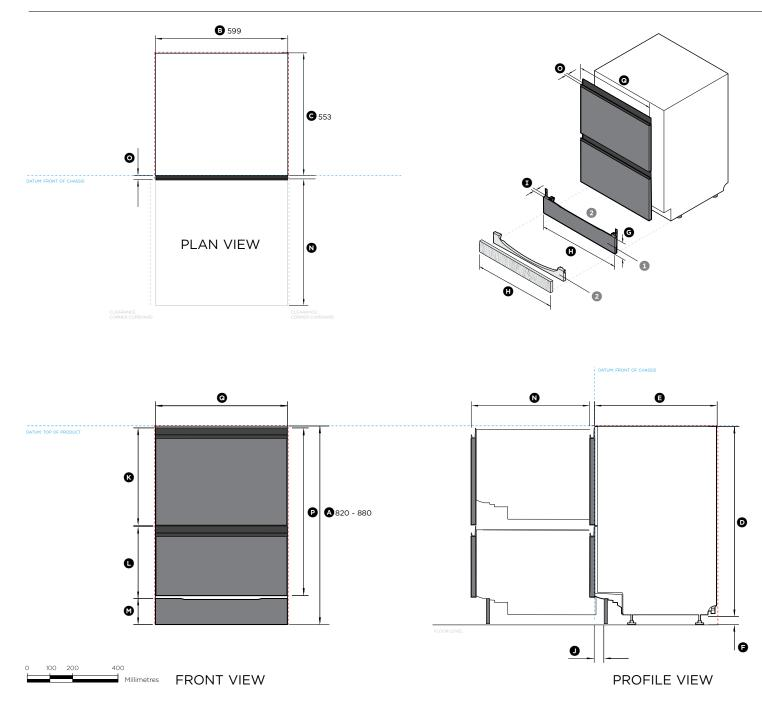
*Depending on adjustment of levelling feet **Excluding custom toe kick and door panel ***Max. 15mm bench overhang recommended

Minimum Clearances	mm
Minimum inside height of cavity*	820
Minimum inside width of cavity	600
Minimum overall depth of cavity**	560
Minimum clearance to corner cupboard	13
Minimum clearance to adjacent cupboard door	2

*Depending on adjustment of levelling feet

**Including 19mm door panels on adjacent cabinetry

DATA SHEET | INTEGRATED DOUBLE DISHDRAWER Standard 60cm with Recessed Handle Matte Black Door Panels



Model nos: DD60DI9 & DD60DHI9

Shown with Recessed Handle Matte Black Glass Panels, ADDD60DZB

Product includes the following Toe Kicks:

Flush Pre-Finished Toe Kick

Oustom Toe Kick bracket

NOTE: Refer to page 3 - Purchase Decision for all the door panel and handle options

Product Dimensions	mm
Overall height of product*	820 - 880
Overall width of product	599
© Overall depth of product (without door panel)	553
 Height of chassis 	81
Depth of chassis***	553
F Height of feet*	10 - 70
© Flush pre-finished toe kick panel height (customisable) 0	58 - 118
Flush pre-finished toe kick panel width Custom Toe Kick panel width	min. 596
③ Flush pre-finished toe kick panel depth ③	
Isota Pre-finished toe kick recess depth Isota Pre-finished toe kick recess	20 - 36
Custom toe kick bracket recess depth @**	40 - 100
® Height of upper door panel	398
 Iteight of lower door panel 	309
 Height of toe kick space 	58-118
Maximum extension of drawer A statement of the statement of th	527
 Depth of door panel 	20
P Height of door panels	717
 Door panel width 	595

*Depending on adjustment of levelling feet **Excluding custom toe kick and door panel ***Max. 15mm bench overhang recommended

Minimum Clearances	mm
Minimum inside height of cavity*	820
Minimum inside width of cavity	600
Minimum overall depth of cavity**	560
Minimum clearance to corner cupboard	13
Minimum clearance to adjacent cupboard door	2

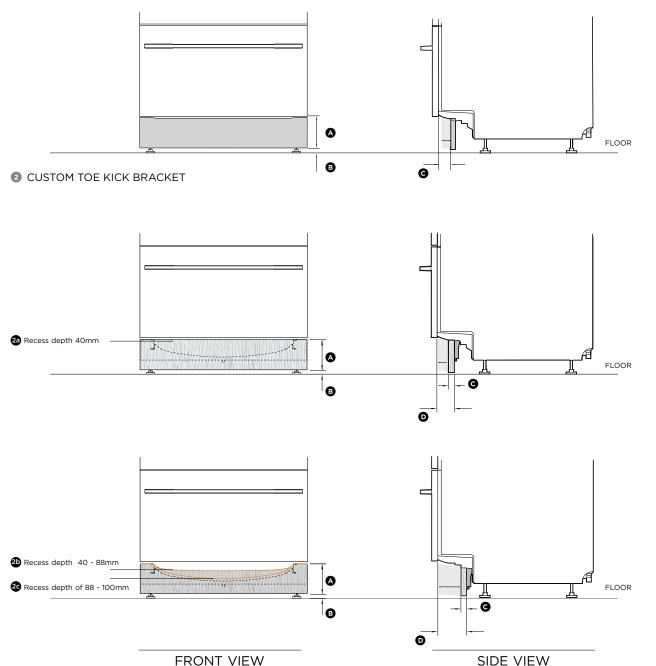
*Depending on adjustment of levelling feet

**Including 19mm door panels on adjacent cabinetry

INDICATES CABINETRY / PRODUCT DATUM -------

TOE KICK INFORMATION | INTEGRATED DOUBLE DISHDRAWER Standard 60cm

I FLUSH PRE-FINISHED TOE KICK



Model no: DD60DI9 & DD60DHI9 Shown with Stainless Steel Door Panels ADDD60DPX

0	Flush Pre-Finished Toe Kick Depth Consideration	mm
A	Toe kick panel height*	58 - 118
в	Minimum clearance between toe kick panel and floor	12
©	Depth of toe kick recess***	20 - 36

20	Custom toe kick panel (recess depth 40mm)	mm
A	Toe kick panel height*	58 - 118
в	Minimum clearance between toe kick panel and floor	12
©	Minimum toe kick panel depth (thickness)**	9
D	Depth of toe kick recess***	40

۲	Custom toe kick panel (recess depth 40 - 88mm)	mm
A	Toe kick panel height*	58 - 118
в	Minimum clearance between toe kick panel and floor	12
©	Minimum toe kick panel depth (thickness)**	9
D	Depth of toe kick recess***	40 - 88

0	Custom toe kick panel (recess depth 88 - 100mm)	mm
A	Toe kick panel height*	58 - 118
в	Minimum clearance between toe kick panel and floor	12
C	Minimum toe kick panel depth (thickness)**	9
D	Depth of toe kick recess***	88 - 100

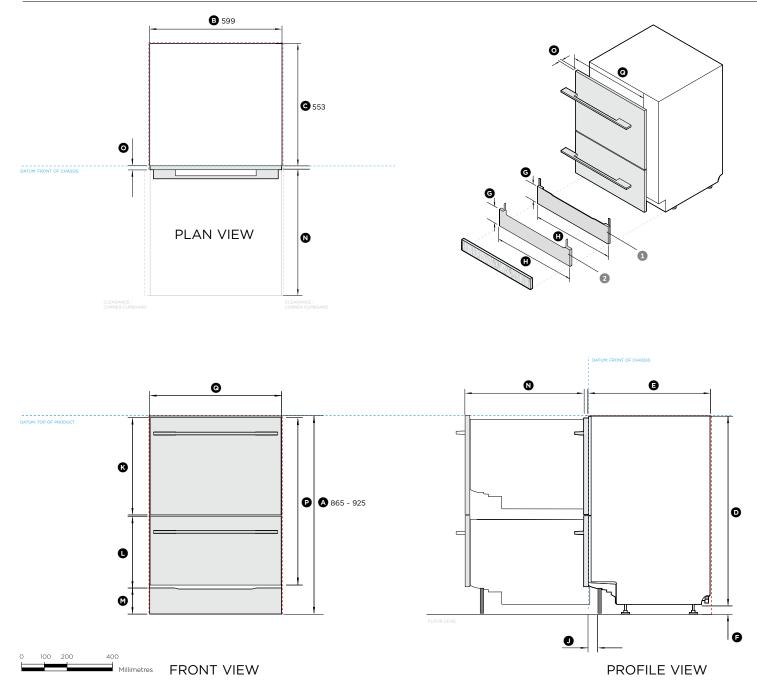
*Toe kick panel should be adjusted accordingly

If using supplied toe kick mounting screws. Panel can be fixed via screwing or gluing to the supplied mounting bracket *Excluding custom panel and handle

IMPORTANT NOTE: For full installation and clearance details please refer to the installation guide.

DOOR PANEL ACCESSORIES + TOE KICK INFORMATION DD60DTX6I1 & DD60DTX6IH1

DATA SHEET | INTEGRATED DOUBLE DISHDRAWER Tall 60cm with Stainless Steel Door Panels



Model nos:

DD60DTX6I1 & DD60DTX6HI1 Shown with Stainless Steel Door Panels, ADDD60DTPX Available Black Stainless Steel Panels, ADDD60DTPB

Shown with Contemporary Square Fine Handle, AHD5-OBDD-60

Product includes the following Toe Kicks:

I Flush Pre-Finished Toe Kick

2 Recessed Pre-Finished Toe Kick (also used as a Custom toe kick bracket)

NOTE: Refer to page 3 - Purchase Decision for all door panel and handle options

Product Dimensions	mm
Overall height of product*	865 - 925
Overall width of product Overall	599
© Overall depth of product (without handle and door panel)	553
Iteight of chassis	855
Depth of chassis	553
F Height of feet*	10 - 70
© Flush Pre-Finished Toe Kick height 1 Recessed Pre-Finished Toe Kick height 1	45 - 123 45 - 123
 Flush Pre-Finished Toe Kick width Recessed Pre-Finished Toe Kick width 	min. 596
 Flush Pre-Finished Toe Kick depth S** Recessed Pre-Finished Toe Kick depth S** 	20 - 36 40 - 100
® Height of upper door panel	442
 Iteight of lower door panel 	311
 Height of toe kick space 	58 - 118
Maximum extension of drawer	527
 Depth of door panel 	18
P Height of door panels	76
 Door panel width 	595

*Depending on adjustment of levelling feet **Excluding custom toe kick and door panel

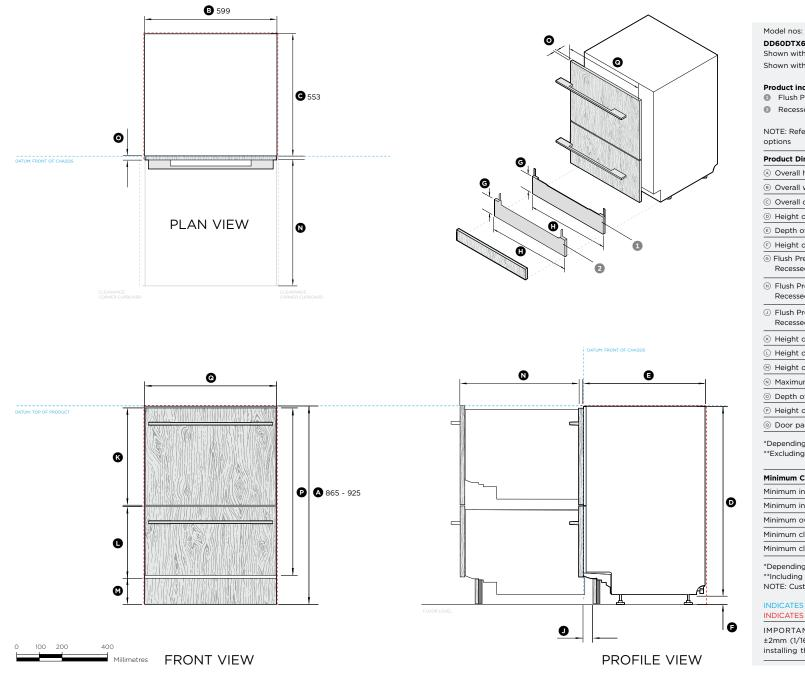
Minimum Clearances	mm
Minimum inside height of cavity*	865
Minimum inside width of cavity	600
Minimum overall depth of cavity**	578
Minimum clearance to corner cupboard	13
Minimum clearance to adjacent cupboard door	2

*Depending on adjustment of levelling feet **Including 19mm door panels on adjacent cabinetry

INDICATES CABINETRY / PRODUCT DATUM ------

IMPORTANT NOTE: Throughout this guide, dimensions may vary by $\pm 2mm$ (1/16"). Please read the Installation Guide for detailed information on installing the product. For full installation instructions visit fisherpaykel.com

DATA SHEET | INTEGRATED DOUBLE DISHDRAWER Tall 60cm with Custom Door Panels



DD60DTX6I1 & DD60DTX6HI1 Shown with Custom Door Panels Shown with Contemporary Square Fine Handle, AHD5-OBDD-60S

Product includes the following Toe Kicks:

Elush Pre-Finished Toe Kick

2 Recessed Pre-Finished Toe Kick (also used as a custom toe kick bracket)

NOTE: Refer to page 3 - Purchase Decision for all door panel and handle options

Product Dimensions	mm
Overall height of product*	865 - 925
Overall width of product Overall	599
© Overall depth of product (without handle and door panel)	553
D Height of chassis	855
E Depth of chassis	553
F Height of feet*	10 - 70
6 Flush Pre-Finished Toe Kick height Recessed Pre-Finished Toe Kick height	45 - 123 45 - 123
 Flush Pre-Finished Toe Kick width Recessed Pre-Finished Toe Kick width 	min. 596
 Flush Pre-Finished Toe Kick depth ()** Recessed Pre-Finished Toe Kick depth ()** 	20 - 36 40 - 100
 Beight of upper door panel 	442
 It is the second second	311
 Height of toe kick space 	58 - 118
Maximum extension of drawer	527
 Depth of door panel 	18
 P Height of door panels 	76
Operation of the second sec	595

*Depending on adjustment of levelling feet **Excluding custom toe kick and door panel

Minimum Clearances	mm
Minimum inside height of cavity*	865
Minimum inside width of cavity	600
Minimum overall depth of cavity**	578
Minimum clearance to corner cupboard	13
Minimum clearance to adjacent cupboard door	2

*Depending on adjustment of levelling feet

**Including 19mm door panels on adjacent cabinetry

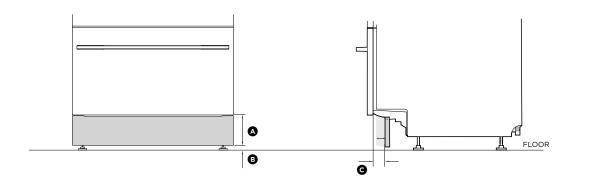
NOTE: Custom door panel and toe kicks to be manufactured/fitted by cabinetmaker.

INDICATES CABINETRY / PRODUCT DATUM ---INDICATES CABINETRY CLEARANCES ----

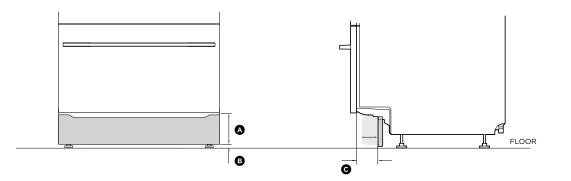
IMPORTANT NOTE: Throughout this guide, dimensions may vary by ± 2 mm (1/16"). Please read the Installation Guide for detailed information on installing the product. For full installation instructions visit fisherpaykel.com

TOE KICK INFORMATION | INTEGRATED DOUBLE DISHDRAWER Tall 60cm

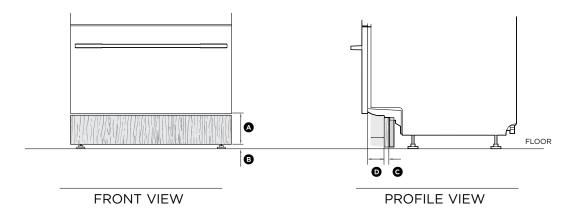
1 FLUSH PRE-FINISHED TOE KICK



2 RECESSED PRE-FINISHED TOE KICK



3 RECESSED PRE-FINISHED TOE KICK WITH CUSTOM TOE KICK PANEL



Model no: DD60DTX6I1 & DD60DTX6HI1

0	Flush Pre-Finished Toe Kick Depth	mm
A	Toe kick panel height	45 - 123
в	Minimum clearance between toe kick panel and floor	12
©	Depth of toe kick recess**	20 - 36

**Back of door to front of toe kick

0	Recessed Pre-Finished Toe Kick Depth	mm
(A)	Toe kick panel height*	45 - 123
B	Minimum clearance between toe kick panel and floor	12
©	Depth of toe kick recess**	40 - 100

*The further back the toe kick **Back of door to front of toe kick

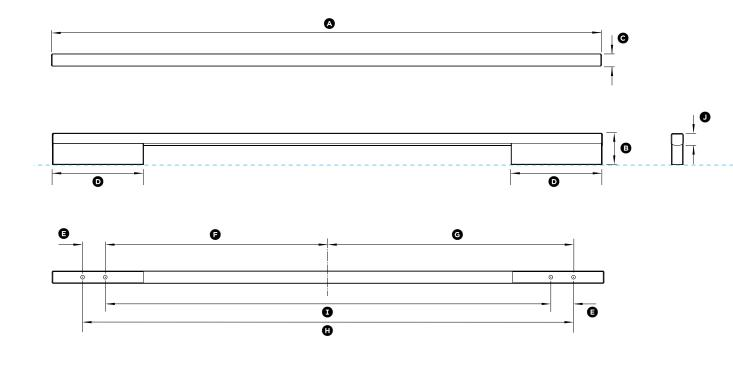
Recessed Pre-Finished Toe Kick Depth with Custom Toe Kick Panel	mm
Toe kick panel height	45 - 123
Minimum clearance between toe kick panel and floor	12
Minimum toe kick panel depth (thickness)	min 9
Depth of toe kick recess*	21 - 81
	with Custom Toe Kick Panel Toe kick panel height Minimum clearance between toe kick panel and floor Minimum toe kick panel depth (thickness)

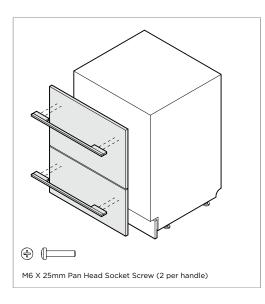
*Back of door to front of custom toe kick, assuming a 19mm thick custom toe kick panel is used

IMPORTANT NOTE: For full installation and clearance details please refer to the installation guide.

HANDLE KITS

DATA SHEET | HANDLES Contemporary Square





Model no:

Square Handle AHD3-OBDD-60S Black Square Handle AHD3-OBDD-60B

For Models:

DD60DTX6I1, DD60DTX6HI1, DD60DI9, DD60DHI9

Compatible with door panel kits:

Square Handle for Door Panel Kits ADDD60DPX, ADDD60DTPX Black Square Handle for Door Panel Kits ADDD60DPB, ADDD60DTPB

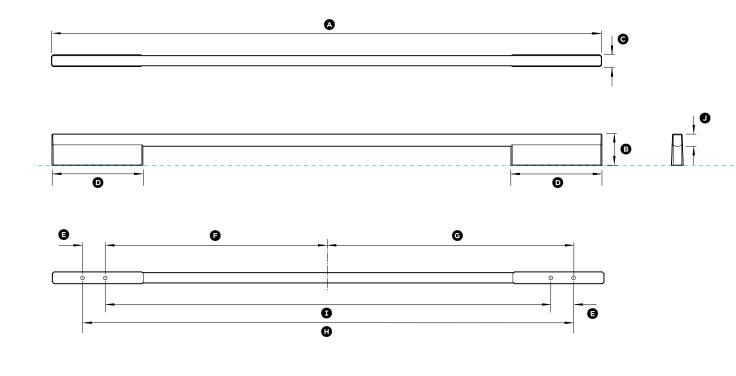
Handle Dimensions	mm
 Overall length of handle 	565
Overall depth of handle	41
© Overall height of handle	16
Length of off-stand	100
© Distance between attachment holes between each off-stand	32
© Distance from centerline to inner attachment holes	216
© Distance from centerline to outer attachment holes	248.5
O Distance between inner attachment holes	432
Distance between outer attachment holes	497
Thickness of handle rail	16

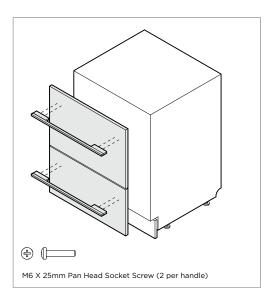
*DishDrawer Double - the dimensions are the same for both handles. *Suits standard 19mm panel. Thicker panels may require counterboring or longer screws..

Note: Single DishDrawer requires one handle kit, double DishDrawer requires two handle kits.

IMPORTANT NOTE: Throughout this guide, dimensions may vary by $\pm 2mm$ (1/16"). Please read the Installation Guide for detailed information on installing the product. For full installation instructions visit fisherpaykel.com

DATA SHEET | HANDLES Contemporary Square Fine





Model no:

Square Fine Handle AHD5-OBDD-60S Black Square Fine Handle AHD5-OBDD-60SB

For Models:

DD60DTX6I1, DD60DTX6HI1, DD60DI9, DD60DHI9

Compatible with door panel kits:

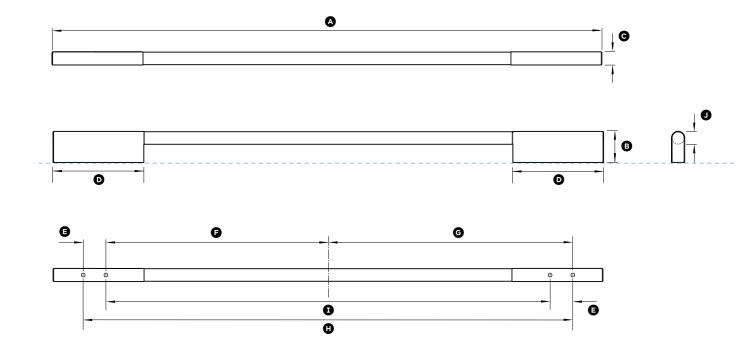
Square Fine Handle for Door Panel Kits ADDD60DPX, ADDD60DTPX Black Square Fine Handle for Door Panel Kits ADDD60DPB, ADDD60DTPB

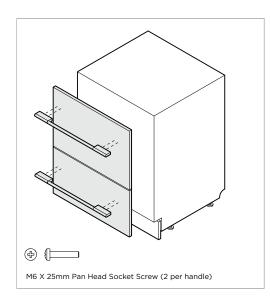
Handle Dimensions	
Overall length of handle	565
Overall depth of handle	41
© Overall height of handle	15
Length of off-stand	100
© Distance between attachment holes between each off-stand	32
© Distance from centerline to inner attachment holes	216
© Distance from centerline to outer attachment holes	248.5
O Distance between inner attachment holes	432
Distance between outer attachment holes	497
Thickness of handle rail	16

*DishDrawer Double - the dimensions are the same for both handles. *Suits standard 19mm panel. Thicker panels may require counterboring or longer screws.

Note: Single DishDrawer requires one handle kit, double DishDrawer requires two handle kits.

DATA SHEET | HANDLES Contemporary Round





FISHER & PAYKEL

90003127C

© FISHER & PAYKEL LIMITED 2023

Round Handle AHS-OBDD-60S

For Models:

Model no:

DD60DTX6I1, DD60DTX6HI1, DD60DI9, DD60DHI9

Compatible with door panel kits:

Round Handle for Door Panel Kits ADDD60DPX, ADDD60DTPX

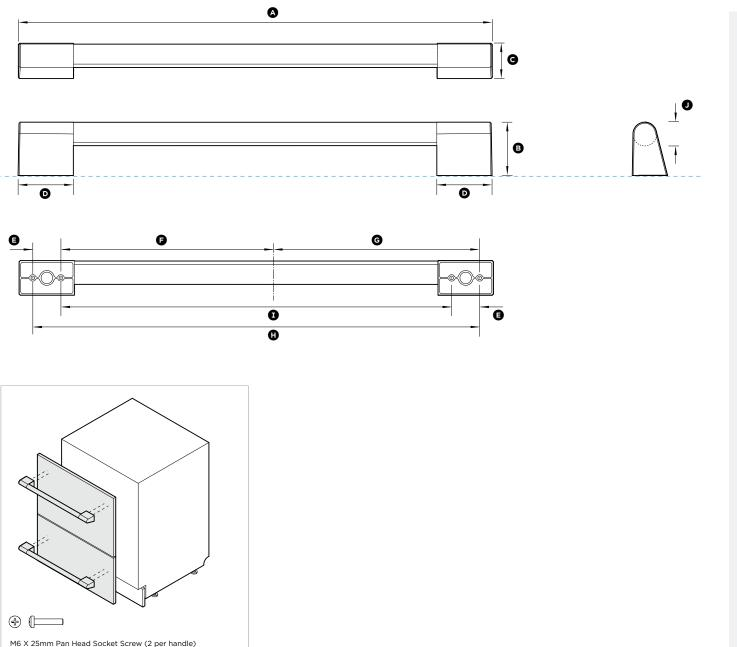
Handle Dimensions	
 Overall length of handle 	565
Overall depth of handle	41
© Overall height of handle	17
 Length of off-stand 	100
© Distance between attachment holes between each off-stand	32
© Distance from centerline to inner attachment holes	216
© Distance from centerline to outer attachment holes	248.5
Distance between inner attachment holes	432
 Distance between outer attachment holes 	497
 Thickness of handle rail 	16

*DishDrawer Double - the dimensions are the same for both handles. *Suits standard 19mm panel. Thicker panels may require counterboring or longer screws.

Note: Single DishDrawer requires one handle kit, double DishDrawer requires two handle kits.

INDICATES CABINETRY / PRODUCT DATUM ----INDICATES CABINETRY CLEARANCES ------

DATA SHEET | HANDLES Professional Round Flush



Model no:

Professional Round Flush Handle AHP3-DWDD-60S

For Models:

DD60DTX6I1, DD60DTX6HI1, DD60DI9, DD60DHI9

Compatible with door panel kits:

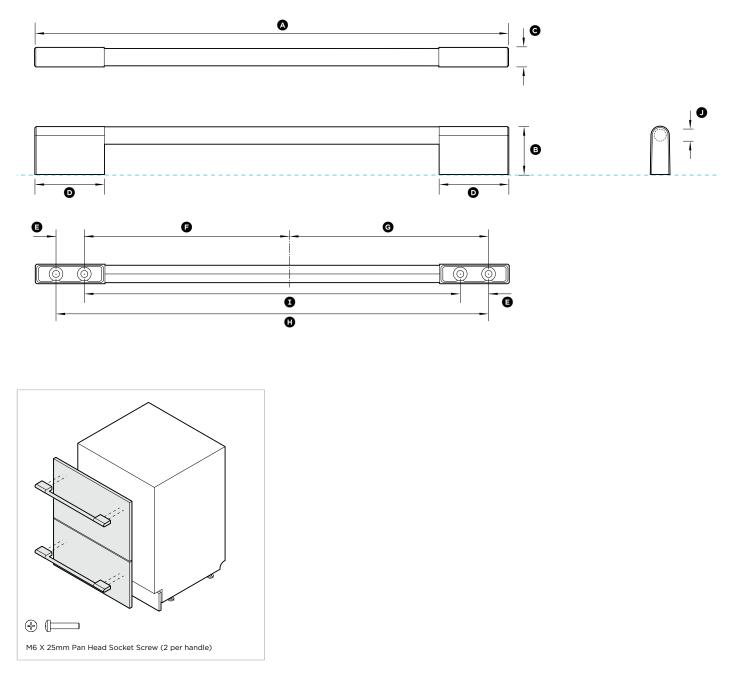
Professional Flush Handle for Door Panel Kits ADDD60DPX, ADDD60DTPX

Handle Dimensions	mm
Overall length of handle	515
Overall depth of handle	58
© Overall height of handle	38
Eength of off-stand	60
© Distance between attachment holes between each off-stand	32
© Distance from centerline to inner attachment holes	216
© Distance from centerline to outer attachment holes	248.5
O Distance between inner attachment holes	432
Distance between outer attachment holes	497
Thickness of handle rail	25

*DishDrawer Double - the dimensions are the same for both handles. *Suits standard 19mm panel. Thicker panels may require counterboring or longer screws.

Note: Single DishDrawer requires one handle kit, double DishDrawer requires two handle kits.

DATA SHEET | HANDLES Classic Round



Model no: Classic Round Handle AHCL-DDDW-60X

For Models:

DD60DTX6I1, DD60DTX6HI1, DD60DI9, DD60DHI9

Compatible with door panel kits:

Classic Round Handle for Door Panel Kits ADDD60DPX, ADDD60DTPX

Handle Dimensions	mm
 Overall length of handle 	544
Overall depth of handle	55
© Overall height of handle	22
 Length of off-stand 	80
© Distance between attachment holes between each off-stand	32
© Distance from centerline to inner attachment holes	216
© Distance from centerline to outer attachment holes	248.5
O Distance between inner attachment holes	432
Distance between outer attachment holes	497
Thickness of handle rail	20

*DishDrawer Double - the dimensions are the same for both handles. *Suits standard 19mm panel. Thicker panels may require counterboring or longer screws.

Note: Single DishDrawer requires one handle kit, double DishDrawer requires two handle kits.