
Integrated Dishwasher, Sanitise

Series 7 | Integrated


Panel Ready

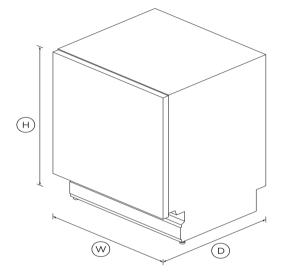


Designed to be integrated seamlessly into your surrounding cabinetry, with superior wash performance.*

- Customise with your own front panel and handle to match your kitchen cabinetry
- Seven wash programs to suit any load, from Delicate to Heavy
- Quick, Sanitise and Extra Dry provide extra wash options

DIMENSIONS





FEATURES & BENEFITS

SEAMLESS INTEGRATION

Customise your dishwasher with a panel and handle matching your cabinetry, for a seamless finish in your kitchen.

Quick, Sanitise and Extra Dry options

The Quick wash modifier results in a faster clean, while maintaining wash performance. The Sanitise option provides extra protection, killing 99.9% of bacteria in the final rinse. The Extra Dry setting is perfect for plastic dishes.

Quiet performer

Running at a very low decibel rating, this dishwasher does its job without making a fuss. The combination of clever technology and simple mechanics means greater reliability and superior wash performance.

A quality wash

The 3 stage filtration system delivers a superior clean. Cup racks, wine glass supports and utensil tray allow safe and easy cleaning of everyday items. A rinse aid indicator reminds you to top up for squeaky-clean dishes.

Flexible wash options

With 7 wash programs and Quick, Sanitise and Extra Dry modifiers, this dishwasher provides a cycle for every occasion including Auto, which automatically senses the optimal cycle for your dishes.

Simple to use

Designed to fit 15 place settings, the flexible racking system features a third sliding rack for cutlery and utensils. Features such as the floor light cycle indicator, LED interior light and time remaining display make this dishwasher simple to use.

SPECIFICATIONS

Accessories

Kickstrip

Accessories (sold separately)

Handle kit Contemporary	AHS-OBDD-60S
Handle kit Contemporary	AHD5-OBDD-60SX
Handle kit Contemporary	AHD5-OBDD-60SB
Handle kit Contemporary	AHD3-OBDD-60S
Handle kit Contemporary	AHD3-OBDD-60B
Handle kit Professional round	AHP3-DWDD-60S

FISHER & PAYKEL

QUICK REFERENCE GUIDE > DW60U6I1

Capacity and loading

Accommodates round plates	300mm
Adjustable height, foldable	•
Easy lift adjustable upper	•
Fold down tines	•
Full width cutlery/utensil tray	•
Height adjustable rear wine	•
Pitch adjustable tines	•
Place settings	15
Wine glass supports	•

Consumption	
Energy rating	4 star
Energy usage	245kWh/year
In-use energy carbon	33.2kgCO2e/year
Water consumption (per wash	10.8L
Water efficiency	5.5 star (WELS)

Coi	ntrols
En	d of cycle beeps
En	ergy saving delay start
Flo	oor light cycle feedback
Ke	ylock
Rir	nse aid indicator light

Features	
Quiet operation	•
ThermoDry system	•
Three-stage filtration system	•

Variable wash pressure

Performance	
Noise emissions	44dBA
Power requirements	
Amperage	10A
Supply frequency	50Hz
Supply voltage	220 - 240V
Product dimensions	
Depth	552mm
Height	820 - 880mm
Width	598mm
Warranty	
Parts and labour	2 years

.

Wash Program Modifiers

Extra Dry	•
Half-load	•
Quick	•
Sanitise	•
Wash modifiers	4

Wash Programs

Auto	•
Delicate	•
Eco	•
Fast	•

FISHER & PAYKEL

SKU	81201
Water supply	3/4" BSP (20mm) Connector
Water pressure	30kPa - 1000 kPa
Water connection	
Wash programs	7
Rinse	•
Medium	•
Heavy	•

The product dimensions and specifications in this page apply to the specific product and model. Under our policy of continuous improvement, these dimensions and specifications may change at any time. You should therefore check with Fisher & Paykel's Customer Care Centre to ensure this page correctly describes the model currently available. ? Fisher & Paykel Appliances Ltd 2020 Other product downloads available at fisherpaykel.com

- Service & Warranty
- ▲ Quick Start Guide
- ✓ Energy & Water Label
- ▲ Installation Guide
- → Data Sheet Integrated Dishwasher



A PEACE OF MIND SALE

24 Hours 7 Days a Week Customer Support

T 0800 372 273 Wwww.fisherpaykel.com