SPECIFICATION GUIDE

INTEGRATED COLUMN REFRIGERATORS OR FREEZERS





OVERVIEW

Mix and match these Integrated Column Refrigerators or Freezers for true design freedom. Designed to fit flush with cabinetry with minimal 1/8" gaps, the Integrated Columns can be installed separately or paired. These are available in a range of sizes and can be fitted with stainless steel or custom door panels.

MODELS

18" Integrated Column Freezer RS1884FRJ1, RS1884FRJK1, RS1884FLJK1

24" Integrated Column Freezer RS2484FRJ1, RS2484FRJK1, RS2484FLJ1, RS2484FLJK1

24" Integrated Column Refrigerator RS2484SR1. RS2484SRK1. RS2484SL1. RS2484SLK1

30" Integrated Column Freezer RS3084FRJ1, RS3084FRJK1, RS3084FLJ1, RS3084FLJK1

30" Integrated Column Refrigerator RS3084SR1, RS3084SRK1, RS3084SL1, RS3084SLK1

FEATURES

- ① Flush fit design with 1/8" gaps
- ② Bright LED interior lighting
- 3 Two independent variable temperature zones
- 4) Refrigerators and freezers each have three food modes
- (5) 84" height
- (6) Cantilevered glass shelves
- (7) Easy to access and use touch-control panel
- 8 Hidden ventilation grille
- 9 Energy efficient
- ActiveSmart[™] Food Care helps keep food fresher for longer

ACCESSORIES

- Four handle styles
- Easy-to-install joiner kit for paired installation (included with all freezer models)
- 3 EZKleen stainless steel door panels
- (4) Stainless steel toe kick

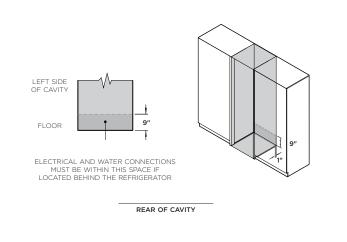
SPECIFICATION GUIDE

18" INTEGRATED COLUMN FREEZER

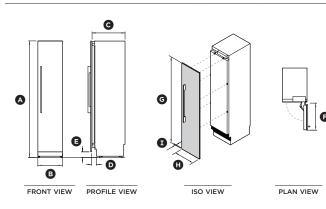
SPECIFICATIONS

Model No.	RS1884FRJ1, RS1884FRJK1: Note — Left hand hinge models are a mirrored version of image shown. RS1884FLJ1, RS1884FLJK1
Dimensions	H 84" x W 17 3/4" x D 24"
Door Clearance	20"
Weight	260 lbs (118kg)
Door Hinge	Hettich KO5
Electrical	
Supply	115 VAC, 60 Hz
Service	10 amp circuit
Receptacle	3-prong grounding-type
Plumbing	
Supply	1/4" (6mm) comp. stainless steel braided hose
Pressure	Min 150 kPa (22 psi) Max 827 kPa (120 psi) @ 68°F (20°C)

PLUMBING AND ELECTRICAL



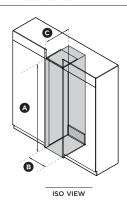
PRODUCT DIMENSIONS



		in	mm
A	Overall height of product	84"	2134
B	Overall width of product	17 3/4"	451
©	Overall depth of product (excl. front door panel)	24"	610
D	Depth of toekick (excl. front of door panel)	2 11/16" - 4"	68 - 101
E	Height of toekick*	2" - 6"	51 - 152
F	Depth of door (widest opening) measured from front of door	20"	508
<u>G</u>	Height of product front panel	79 7/8"	2029
H	Width of product front panel	17 3/4"	451
<u> </u>	Depth of product front panel (excludes handles)	3/4"	19

^{*}Standard toekick height is 4" with the optional stainless door panel. For custom door panel installation, a custom toekick 2" - 6" can be manufactured and fitted by cabinetmaker. The custom door panel height needs to be adjusted accordingly.

CAVITY DIMENSIONS: STANDARD INSTALLATION



		in	mm
A	Overall height of cavity	84"	2134
В	Overall width of cavity	18"	457
©	Minimum overall depth of cavity*	25"	635
	Minimum cabinetry gap clearance from edge of door panels	1/8"	3
	Minimum required finished return, sides and top of cavity	4"	102

^{*}Assumes a door panel thickness of 3/4"

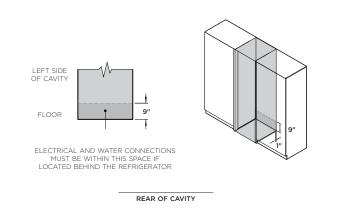
SPECIFICATION GUIDE

24" INTEGRATED COLUMN FREEZER

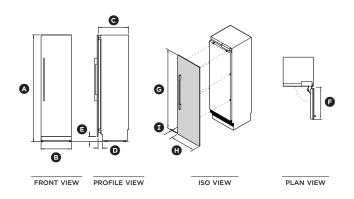
SPECIFICATIONS

RS2484FRJ1. RS2484FRJK1: Note - Left hand Model No. hinge models are a mirrored version of image shown. RS2484FLJ1, RS2484FLJK1 Dimensions H 84" x W 23 3/4" x D 24" **Door Clearance** 26" Weight 302 lbs (137kg) Door Hinge Hettich KO5 Electrical Supply 115 VAC, 60 Hz Service 10 amp circuit Receptacle 3-prong grounding-type Plumbing vlaguZ 1/4" (6mm) comp. stainless steel braided hose Pressure Min 150 kPa (22 psi) Max 827 kPa (120 psi) @ 68°F (20°C)

PLUMBING AND ELECTRICAL



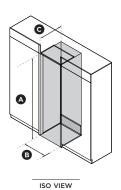
PRODUCT DIMENSIONS



	in	mm
Overall height of product	84"	2134
Overall width of product	23 3/4"	604
Overall depth of product (excl. front door panel)	24"	610
Depth of toekick (excl. front of door panel)	2 11/16" - 4"	68 - 101
Height of toekick*	2" - 6"	51 - 152
Depth of door (widest opening) measured from front of door	26"	660
Height of product front panel	79 7/8"	2029
Width of product front panel	23 3/4"	604
Depth of product front panel (excludes handles)	3/4"	19

[&]quot;Standard toekick height is 4" with the optional stainless door panel. For custom door panel installation, a custom toekick 2" - 6" can be manufactured and fitted by cabinetmaker. The custom door panel height needs to be adjusted accordingly.

CAVITY DIMENSIONS: STANDARD INSTALLATION



	in	mm
Overall height of cavity	84"	2134
Overall width of cavity	24"	610
Minimum overall depth of cavity*	25"	635
Minimum cabinetry gap clearance from edge of door panels	1/8"	3
Minimum required finished return, sides and top of cavity	4"	102

^{*}Assumes a door panel thickness of 3/4"

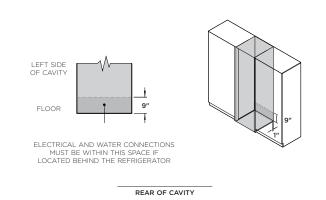
SPECIFICATION GUIDE

30" INTEGRATED COLUMN FREEZER

SPECIFICATIONS

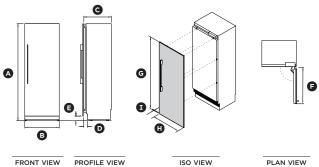
RS3084FRJ1, RS3084FRJK1: Note — Left hand Model No. hinge models are a mirrored version of image shown. RS3084FLJ1, RS3084FLJK1 Dimensions H 84" x W 29 3/4" x D 24" **Door Clearance** 32" 344 lbs (156kg) Weight Door Hinge Hettich KO5 Electrical Supply 115 VAC, 60 Hz Service 10 amp circuit Receptacle 3-prong grounding-type Plumbing vlaguZ 1/4" (6mm) comp. stainless steel braided hose Pressure Min 150 kPa (22 psi) Max 827 kPa (120 psi) @ 68°F (20°C)

PLUMBING AND ELECTRICAL



PRODUCT DIMENSIONS

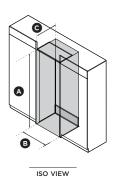
6



	in	mm
Overall height of product	84"	2134
Overall width of product	29 3/4"	756
Overall depth of product (excl. front door panel)	24"	610
Depth of toekick (excl. front of door panel)	2 11/16" - 4"	68 - 101
Height of toekick*	2" - 6"	51 - 152
Depth of door (widest opening) measured from front of door	32"	813
Height of product front panel	79 7/8"	2029
Width of product front panel	29 3/4"	756
Depth of product front panel (excludes handles)	3/4"	19

[&]quot;Standard toekick height is 4" with the optional stainless door panel. For custom door panel installation, a custom toekick 2" - 6" can be manufactured and fitted by cabinetmaker. The custom door panel height needs to be adjusted accordingly.

CAVITY DIMENSIONS: STANDARD INSTALLATION



	in	mm
Overall height of cavity	84"	2134
Overall width of cavity	30"	762
Minimum overall depth of cavity*	25"	635
Minimum cabinetry gap clearance from edge of door panels	1/8"	3
Minimum required finished return, sides and top of cavity	4"	102

^{*}Assumes a door panel thickness of 3/4"

SPECIFICATION GUIDE

24" INTEGRATED COLUMN REFRIGERATOR

SPECIFICATIONS RS2484SR1, RS2484SRK1: Note - Left hand hinge Model No. models are a mirrored version of image shown. RS2484SL1, RS2484SLK1 Dimensions H 84" x W 23 3/4" x D 24" **Door Clearance** 26" Weight 302 lbs (137kg) Door Hinge Hettich KO5 Electrical Supply 115 VAC, 60 Hz Service 10 amp circuit Receptacle 3-prong grounding-type

LEFT SIDE OF CAVITY FLOOR ELECTRICAL CONNECTIONS MUST BE WITHIN THIS SPACE IF LOCATED BEHIND THE REFRIGERATOR REAR OF CAVITY

ELECTRICAL

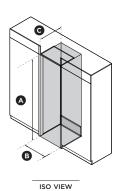
PRODUCT DIMENSIONS

FRONT VIEW PROFILE VIEW ISO VIEW PLAN VIEW

	in	mm
Overall height of product	84"	2134
Overall width of product	23 3/4"	604
Overall depth of product (excl. front door panel)	24"	610
Depth of toekick (excl. front of door panel)	2 11/16" - 4"	68 - 101
Height of toekick*	2" - 6"	51 - 152
Depth of door (widest opening) measured from front of door	26"	660
Height of product front panel	79 7/8"	2029
Width of product front panel	23 3/4"	604
Depth of product front panel (excludes handles)	3/4"	19

[&]quot;Standard toekick height is 4" with the optional stainless door panel. For custom door panel installation, a custom toekick 2" – 6" can be manufactured and fitted by cabinetmaker. The custom door panel height needs to be adjusted accordingly.

CAVITY DIMENSIONS: STANDARD INSTALLATION



		in	mm
A	Overall height of cavity	84"	2134
В	Overall width of cavity	24"	610
©	Minimum overall depth of cavity*	25"	635
	Minimum cabinetry gap clearance from edge of door panels	1/8"	3
	Minimum required finished return, sides and top of cavity	4"	102

*Assumes a door panel thickness of 3/4"

SPECIFICATION GUIDE

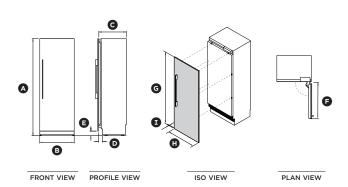
30" INTEGRATED COLUMN REFRIGERATOR

SPECIFICATIONS RS3084SR1, RS3084SRK1: Note - Left hand hinge Model No. models are a mirrored version of image shown. RS3084SL1, RS3084SLK1 Dimensions H 84" x W 29 3/4" x D 24" **Door Clearance** 32" 344 lbs (156kg) Weight Door Hinge Hettich KO5 Electrical Supply 115 VAC, 60 Hz Service 10 amp circuit Receptacle 3-prong grounding-type

LEFT SIDE OF CAVITY FLOOR ELECTRICAL CONNECTIONS MUST BE WITHIN THIS SPACE IF LOCATED BEHIND THE REFRIGERATOR

ELECTRICAL

PRODUCT DIMENSIONS

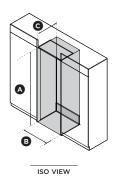


	in	mm
Overall height of product	84"	2134
Overall width of product	29 3/4"	756
Overall depth of product (excl. front door panel)	24"	610
Depth of toekick (excl. front of door panel)	2 11/16" - 4"	68 - 101
Height of toekick*	2" - 6"	51 - 152
Depth of door (widest opening) measured from front of door	32"	813
Height of product front panel	79 7/8"	2029
Width of product front panel	29 3/4"	756
Depth of product front panel (excludes handles)	3/4"	19

[&]quot;Standard toekick height is 4" with the optional stainless door panel. For custom door panel installation, a custom toekick 2" – 6" can be manufactured and fitted by cabinetmaker. The custom door panel height needs to be adjusted accordingly.

CAVITY DIMENSIONS: STANDARD INSTALLATION

REAR OF CAVITY



		in	mm
A	Overall height of cavity	84"	2134
В	Overall width of cavity	30"	762
©	Minimum overall depth of cavity*	25"	635
	Minimum cabinetry gap clearance from edge of door panels	1/8"	3
	Minimum required finished return, sides and top of cavity	4"	102

^{*}Assumes a door panel thickness of 3/4"