FISHER & PAYKEL

DATA SHEET 30" Professional Range

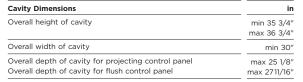
Model no:

RGV2-304-N, RGV2-304-L RDV2-304-N, RDV2-304-L

Supplied with Integral Flat Vent Trim

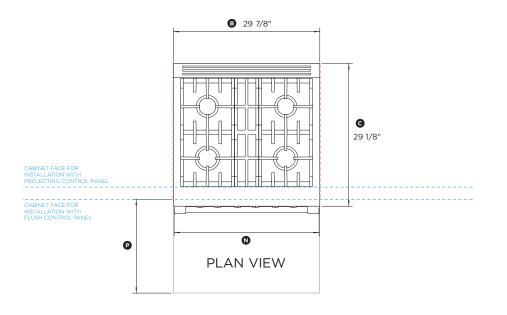
(refer page 3 for metric measurements)

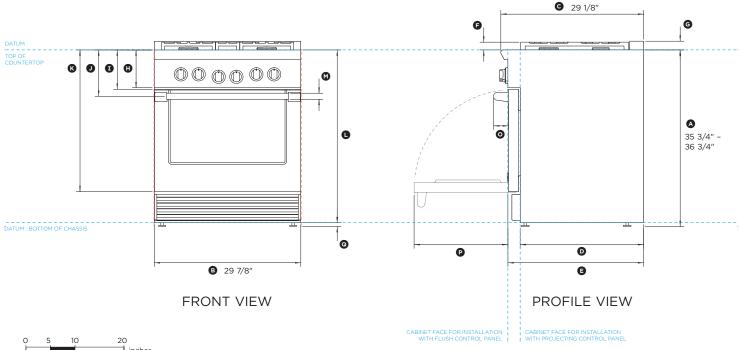
Pr	oduct Dimensions	ir
A	Overall height of range (from floor to cooktop, excluding grates and vent trim)	min 35 3/4 max 36 3/4
B	Overall width of range	29 7/8
©	Overall depth of range (excluding handle and dials)	29 1/8
D	Depth from rear of chassis to cabinetry face - projecting	25 1/8
(E)	Depth from rear of chassis to cabinetry face - flush	27 11/16
F	Height from countertop to top of pan supports	1 9/16
<u></u>	Height from countertop to top of vent trim	1 3/4
H	Height from countertop to bottom of control panel	7 3/4
1	Height from countertop to top of door	8 1/16
①	Height from countertop to center of handle	9 7/16
ĸ	Height from countertop to bottom of door	28 7/8
Ū	Height from countertop to bottom of chassis	35 1/4
M	Thickness of handle (not including standoffs)	1 1/4
N	Width of handle (including standoffs)	29 9/16
0	Depth of handle (measured from front of door)	3 1/16
P	Depth of open door to cabinetry face - flush	19 1/8
@	Adjustable feet height	min 1/2 max 1 1/2



INDICATES PRODUCT DATUM ------

DATE: 24.04.2018





MINIMUM CLEARANCE: NEAREST VERTICAL COMBUSTIBLE SURFACE MINIMUM CLEARANCE: NEAREST VERTICAL COMBUSTIBLE SURFACE MINIMUM CLEARANCE: MAXIMUM OVERALL DEPTH OF OVERHEAD CABINETRY CABINET FACE FOR INSTALLATION WITH PROJECTING CONTROL PANEL CABINET FACE FOR INSTALLATION WITH FLUSH CONTROL PANEL MINIMUM CLEARANCE: NON-COMBUSTIBLE SURFACE **PLAN VIEW** B MINIMUM CLEARANCE: LADJACENT OVERHEAD CABINET DATUM: TOP OF COUNTERTOP 000000 DATUM: BOTTOM OF CHASSIS PROFILE VIEW FRONT VIEW CABINET FACE FOR INSTALLATION WITH FLUSH CONTROL PANEL WITH PROJECTING CONTROL PANEL

FISHER & PAYKEL

DATA SHEET 30" Professional Range

Model no:

RGV2-304-N, RGV2-304-L RDV2-304-N, RDV2-304-L

Supplied with Integral Flat Vent Trim

(refer page 4 for metric measurements)

Clearance Dimensions	ir
Minimum width of ventilation hood installed above range not shown*	30"
Minimum vertical distance between countertop and cabinet extending above counter	18"
Minimum clearance from left and right edge of range to nearest vertical combustible surface	12"
Minimum clearance from cooking surface to: combustible surface centered above the cooking surface non-combustible surface centered above the cooking surface	54" 30"
Maximum overall depth of overhead cabinetry	13"

INDICATES CABINETRY CLEARANCES -----INDICATES PRODUCT DATUM -----

DATE: 24.04.2018

FISHER & PAYKEL

DATA SHEET 30" Professional Range

Model no:

RGV2-304-N, RGV2-304-L RDV2-304-N, RDV2-304-L

Supplied with Integral Flat Vent Trim

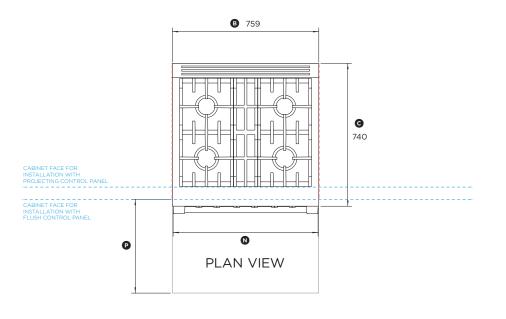
(refer page 1 for imperial measurements)

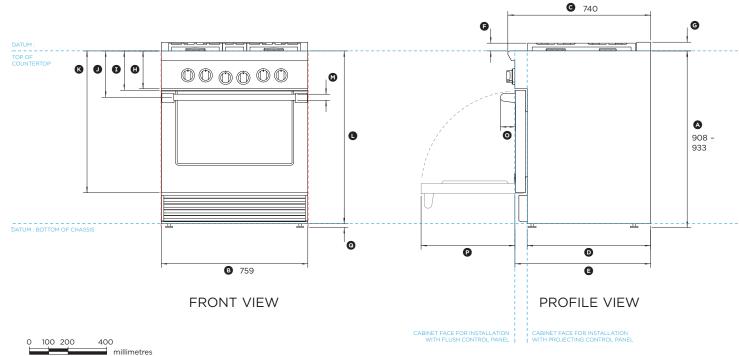
Pr	Product Dimensions	
A	Overall height of range (from floor to cooktop, excluding grates and vent trim)	min 908 max 933
B	Overall width of range	759
©	Overall depth of range (excluding handle and dials)	740
D	Depth from rear of chassis to cabinetry face - projecting	638
(E)	Depth from rear of chassis to cabinetry face - flush	703
F	Height from countertop to top of pan supports	40
<u></u>	Height from countertop to top of vent trim	45
H	Height from countertop to bottom of control panel	196
(I)	Height from countertop to top of door	204
<u></u>	Height from countertop to centre of handle	240
K	Height from countertop to bottom of door	734
(L)	Height from countertop to bottom of chassis	895
M	Thickness of handle (not including standoffs)	32
N	Width of handle (including standoffs)	75
<u></u>	Depth of handle (measured from front of door)	77
P	Depth of open door to cabinetry face - flush	486
@	Adjustable feet height	min 13 max 38

Cavity Dimensions	mm
Overall height of cavity	min 908 max 933
Overall width of cavity	min 762
Overall depth of cavity for projecting control panel Overall depth of cavity for flush control panel	max 638 max 703

INDICATES PRODUCT DATUM ----

DATE: 24.04.2018





MINIMUM CLEARANCE: NEAREST VERTICAL COMBUSTIBLE SURFACE MINIMUM CLEARANCE: NEAREST VERTICAL COMBUSTIBLE SURFACE MINIMUM CLEARANCE: MAXIMUM OVERALL DEPTH OF OVERHEAD CABINETRY CABINET FACE FOR INSTALLATION WITH PROJECTING CONTROL PANEL CABINET FACE FOR INSTALLATION WITH FLUSH CONTROL PANEL MINIMUM CLEARANCE: NON-COMBUSTIBLE SURFACE **PLAN VIEW** B MINIMUM CLEARANCE: LADJACENT OVERHEAD CABINET DATUM: TOP OF COUNTERTOP 000000 DATUM: BOTTOM OF CHASSIS FRONT VIEW **PROFILE VIEW** CABINET FACE FOR INSTALLATION WITH FLUSH CONTROL PANEL WITH PROJECTING CONTROL PANEL 0 100 200 400

FISHER & PAYKEL

DATA SHEET 30" Professional Range

Model no:

RGV2-304-N, RGV2-304-L RDV2-304-N, RDV2-304-L

Supplied with Integral Flat Vent Trim

(refer page 2 for imperial measurements)

Clearance Dimensions	mm
Minimum width of ventilation hood installed above range not shown*	762
Minimum vertical distance between countertop and cabinet extending above counter	457
Minimum clearance from left and right edge of range to nearest vertical combustible surface	305
Minimum clearance from cooking surface to: combustible surface centred above the cooking surface non-combustible surface centred above the cooking surface	1372 762
Maximum overall depth of overhead cabinetry	330

INDICATES CABINETRY CLEARANCES ------INDICATES PRODUCT DATUM ------

DATE: 24.04.2018