PLANNING GUIDE

PLANNING GUIDE 24" COLUMN REFRIGERATOR & FREEZER SINGLE PRODUCT INSTALL

10/10/2018

FISHER & PAYKEL

CONTENTS

24" Integrated Column Refrigerator and Freezer with Stainless Steel Door panels

Model Nos:

Right Hinge Fridge RS2484SR1 / RS2484SRK1
Right Hinge Freezer RS2484FLJ1 / RS2484FLJK1
Stainless Steel Door Panel RD2484R4D
Handle AHD3-RD84
Stainless Steel Toekick Panel AKRS24041

Left Hinge Fridge RS2484SL1 / RS2484SLK1 Left Hinge Freezer RS2484FLJ1 / RS2484FLJK1 Stainless Steel Door panel RD2484L4D Handle AHD3-RD84 Stainless Steel Toekick Panel AKRS24041

Handle AHD3-RD84	in	mm
Stainless Steel Toekick Panel AKRS24041	page	page
Product & Cavity Dimensions	4	17
Door Opening & Clearance Dimensions	5	18
	10	07
Hinge Range of Movement	10	23
Cavity Preparation	12	25
Max Distance of Hose & Cord	15	28

24" Professional Integrated Column Refrigerator and Freezer with Stainless Steel Door panels

Model Nos:

Right Hinge Fridge RS2484SR1 / RS2484SRK1 Right Hinge Freezer RS2484FRJ1 / RS2484FRJK1 Stainless Steel Door Panel RD2484R4D Professional Handle AHC-RD84 Stainless Steel Toekick Panel AKRS24041

Left Hinge Fridge RS2484SL1 / RS2484SLK1 Left Hinge Freezer RS2484FLJ1 / RS2484FLJK1 Stainless Steel Door panel RD2484L4D,

Professional Handle AHC-RD84	in	mm
Stainless Steel Toekick Panel AKRS24041	page	page
Product & Cavity Dimensions	6	19
Door Opening & Clearance Dimensions	7	20
Hinge Range of Movement	10	23
Cavity Preparation	12	25
Max Distance of Hose & Cord	15	28

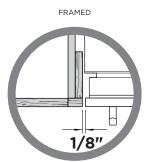
24" Integrated Column Refrigerator and Freezer for Custom Door panels

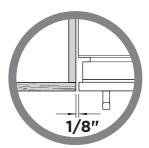
Model Nos:

Right Hinge Fridge RS2484SR1 / RS2484SRK1 Right Hinge Freezer RS2484FRJ1 / RS2484FRJK1

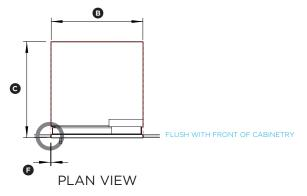
Left Hinge Fridge RS2484SL1 / RS2484SLK1 Left Hinge Freezer RS2484FLJ1 / RS2484FLJK1

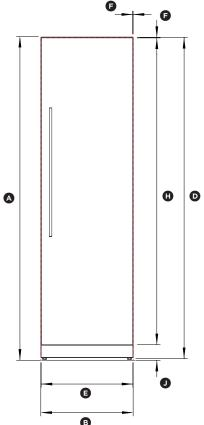
	in	mm
	page	page
Product & Cavity Dimensions	8	21
Door Opening & Clearance Dimensions	9	22
Hinge Range of Movement	10	23
Custom Panel Dimensions	11	24
Cavity Preparation	12	25
Custom Panel Preparation	14	27
Max Distance of Hose & Cord	15	28

Note: This guide shows specifications for right hinge models. For left hinge models, door related specifications are mirrored. 

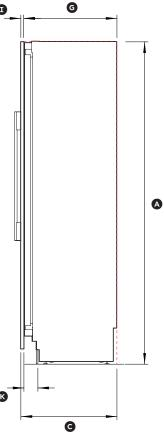


FRAMELESS





FRONT VIEW



PROFILE VIEW

FISHER & PAYKEL

PRODUCT & CAVITY DIMENSIONS 24" Integrated Column Fridge / Freezer

Model nos:

RS2484SR1 / RS2484SRK1 / RS2484FRJ1 / RS2484FRJK1 with Stainless Steel Door panel RD2484R4D, Handle AHD3-RD84 and Stainless Steel Toekick Panel AKRS24041 NOTE: Left hand hinge model is a mirrored version of image

NOTE: Left hand hinge model is a mirrored version of image shown.

RS2484SL1 / RS2484SLK1 / RS2484FLJ1 / RS2484FLJK1 with Stainless Steel Door panel RD2484L4D, Handle AHD3-RD84 and Stainless Steel Toekick Panel AKRS24041

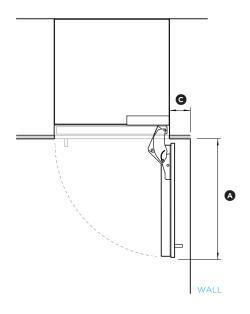
Cavity Dimensions	in
Overall height of cavity	84"
Overall width of cavity	24"
© Minimum overall depth of cavity	25"

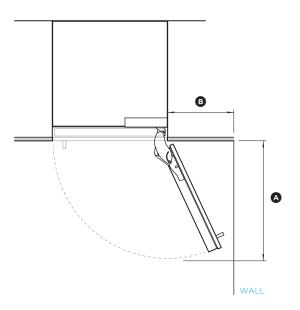
Product Dimensions	in
Overall height of product	84"
Overall width of product	23 3/4"
Minimum cabinetry gap clearance from edge of door panel	1/8"
Overall depth of product (excl. door front panel)	24"
Height of door front panel	79 7/8"
① Depth of door front panel (excludes handles)	3/4"
① Height of toekick*	4"
Depth of toekick (excl. door front and toekick panels)	2 11/16"- 4"

^{*}Standard toe kick height is 4" with the optional stainless door panel.

INDICATES CAVITY CLEARANCES -----

DATE: 10.10.2018





115° DOOR OPENING [FULL ROTATION]

FISHER & PAYKEL

DOOR OPENING CLEARANCE DIMENSIONS 24" Integrated Column Fridge / Freezer

Model nos

RS2484SR1 / RS2484SRK1 / RS2484FRJ1 / RS2484FRJK1 with Stainless Steel Door panel RD2484R4D and Handle AHD3-RD84

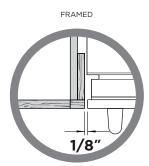
NOTE: Left hand hinge model is a mirrored version of image shown.

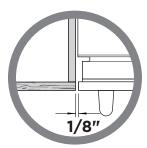
RS2484SL1 / RS2484SLK1 / RS2484FLJ1 / RS2484FLJK1 with Stainless Steel Door panel RD2484L4D and Handle AHD3-RD84

Door Opening & Clearance Dimensions	in
Depth of door (90° open) measured from front of door	26"
Minimum door clearance to adjacent wall* (115° - full internal access)	14"
© Minimum door clearance to adjacent wall* (90° - reduced internal access)	4 5/16"

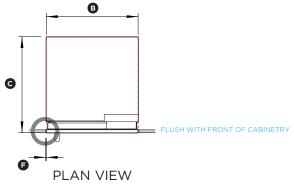
^{*} Measured from front cabinetry edge.

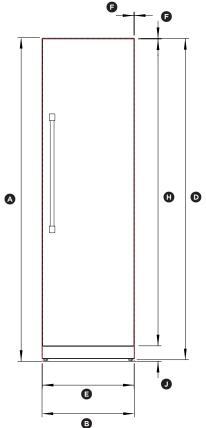
DATE: 10.10.2018



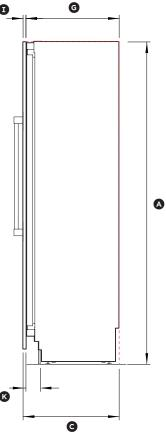


FRAMELESS





FRONT VIEW



PROFILE VIEW

FISHER & PAYKEL

PRODUCT & CAVITY DIMENSIONS 24" Professional Integrated Column Fridge / Freezer

Model no

RS2484SR1 / RS2484SRK1 / RS2484FRJ1 / RS2484FRJK1 with Stainless Steel Door panel RD2484R4D, Handle AHC-RD84 and Stainless Steel Toekick Panel AKRS24041

NOTE: Left hand hinge model is a mirrored version of image shown.

RS2484SL1 / RS2484SLK1 / RS2484FLJ1 / RS2484FLJK1 with Stainless Steel Door panel RD2484L4D, Handle AHC-RD84 and Stainless Steel Toekick Panel AKRS24041

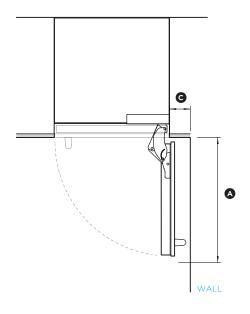
Cavity Dimensions	in
Overall height of cavity	84"
Overall width of cavity	24"
© Minimum overall depth of cavity	25"

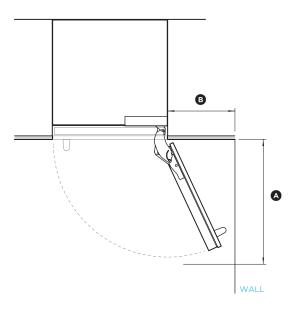
Product Dimensions	in
Overall height of product	84"
Overall width of product	23 3/4"
Minimum cabinetry gap clearance from edge of door panel	1/8"
Overall depth of product (excl. door front panel)	24"
Height of door front panel	79 7/8"
Depth of door front panel (excludes handles)	3/4"
Height of toekick*	4"
Depth of toekick (excl. door front and toekick panels)	2 11/16"- 4"

^{*}Standard toe kick height is 4" with the optional stainless door panel.

INDICATES CAVITY CLEARANCES -----

DATE: 10.10.2018





115° DOOR OPENING [FULL ROTATION]

FISHER & PAYKEL

DOOR OPENING CLEARANCE DIMENSIONS 24" Professional Integrated Column Fridge / Freezer

Model nos

RS2484SR1 / RS2484SRK1 / RS2484FRJ1 / RS2484FRJK1 with Stainless Steel Door panel RD2484R4D and Handle AHC-RD84

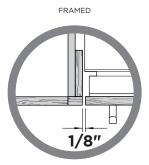
NOTE: Left hand hinge model is a mirrored version of image shown

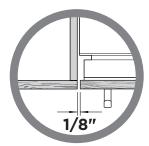
RS2484SL1 / RS2484SLK1 / RS2484FLJ1 / RS2484FLJK1 with Stainless Steel Door panel RD2484L4D and Handle AHC-RD84

Door Opening & Clearance Dimensions	in
Depth of door (90° open) measured from front of door	26"
® Minimum door clearance to adjacent wall* (115° - full internal access)	14"
© Minimum door clearance to adjacent wall* (90° - reduced internal access)	4 5/16"

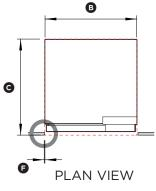
^{*} Measured from front cabinetry edge.

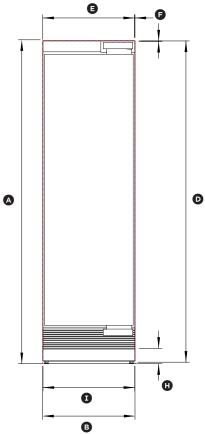
DATE: 10.10.2018



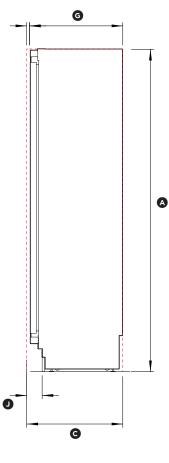


FRAMELESS









PROFILE VIEW

PRODUCT & CAVITY DIMENSIONS 24" Integrated Column Fridge / Freezer

Model nos

RS2484SR1 / RS2484SRK1 / RS2484FRJ1 / RS2484FRJK1

NOTE: Left hand hinge model is a mirrored version of image

shown.

RS2484SL1 / RS2484SLK1 / RS2484FLJ1 / RS2484FLJK1

Cavity Dimensions	in
Overall height of cavity	84"
Overall width of cavity	24"
© Minimum overall depth of cavity*	25"

Total front panel width with required gaps at sides = 84" (Refer custom panel dimensions – panel width + 2 x (\bar{F}) cabinetry gaps).

* Assumes a door panel thickness of 3/4".

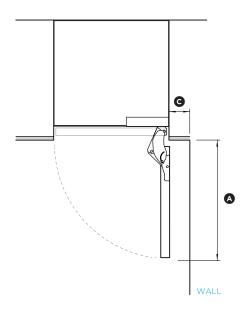
Product Dimensions	in
Overall height of product	84"
© Overall width of product	23 3/4"
© Minimum cabinetry gap clearance from edge of custom panels**	1/8"
© Overall depth of product (excl. door front panel)	24"
Height of toekick**	2" - 6"
Width of toekick**	23 7/8"
Depth of toekick** (excl. door front and toekick panels)	2 11/16"- 4"

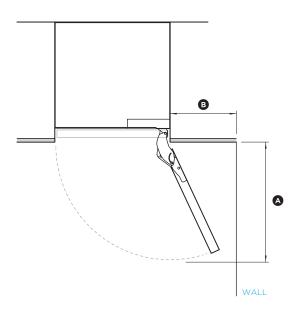
** For custom panel dimensions refer to page 11.

Door panel and custom toekick panel to be manufactured and fitted by cabinetmaker. Door panel thickness min 5/8" – max 1".

INDICATES CAVITY CLEARANCES -----

DATE: 10.10.2018





115° DOOR OPENING [FULL ROTATION]

FISHER & PAYKEL

DOOR OPENING CLEARANCE DIMENSIONS 24" Integrated Column Fridge / Freezer

Model nos

RS2484SR1 / RS2484SRK1 / RS2484FRJ1 / RS2484FRJK1

NOTE: Left hand hinge model is a mirrored version of image

shown

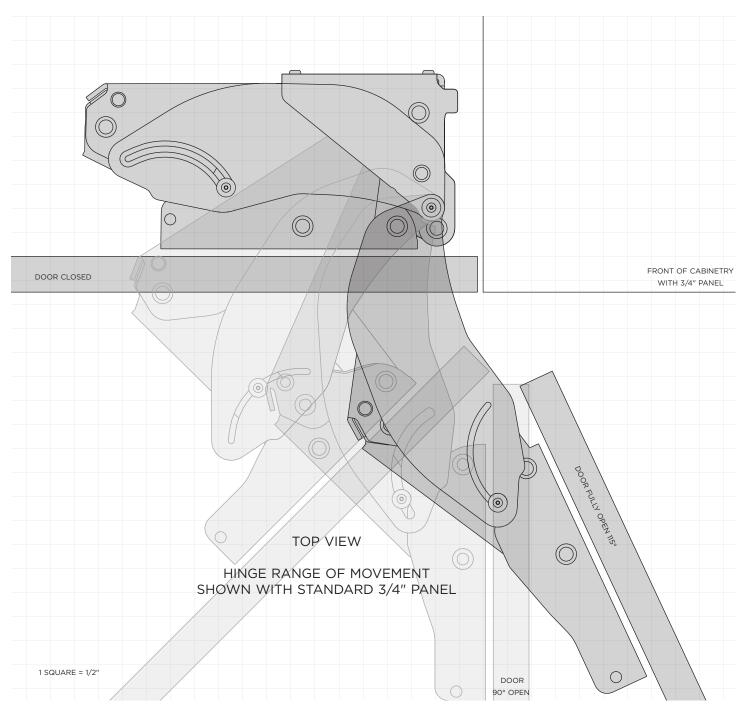
RS2484SL1 / RS2484SLK1 / RS2484FLJ1 / RS2484FLJK1

Door Opening & Clearance Dimensions	in
Depth of door (90° open) measured from front of door	26"
Minimum door clearance** to adjacent wall* (115° - full internal access)	14"
© Minimum door clearance** to adjacent wall* (90° – reduced internal access)*	4 5/16"

^{*} Does not include the custom door panels or handles to be manufactured and fitted by cabinetmaker.

DATE: 10.10.2018

^{**} Measured from front cabinetry edge.



CUSTOM PANEL PREPARATION - HINGE 24" Integrated Column Fridge / Freezer

Model nos:

RS2484SR1 / RS2484SRK1 / RS2484FRJ1 / RS2484FRJK1

NOTE: Left hand hinge model is a mirrored version of image

shown

RS2484SL1 / RS2484SLK1 / RS2484FLJ1 / RS2484FLJK1

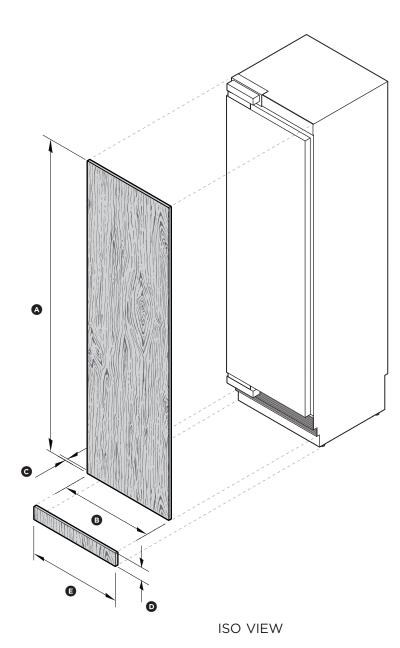
Dwg & Dxf Files

Dwg and Dxf files of the panel preparation are available within the download folder for this product and can be found on

http://thekitchentools.fisherpaykel.com

Door Hinge - Hettich K05

DATE: 10.10.2018



CUSTOM PANEL DIMENSIONS 24" Integrated Column Fridge / Freezer

Model nos:

RS2484SL1 / RS2484SLK1 / RS2484FLJ1 / RS2484FLJK1

NOTE: Right hand hinge model is a mirrored version of image

RS2484SR1 / RS2484SRK1 / RS2484FRJ1 / RS2484FRJK1

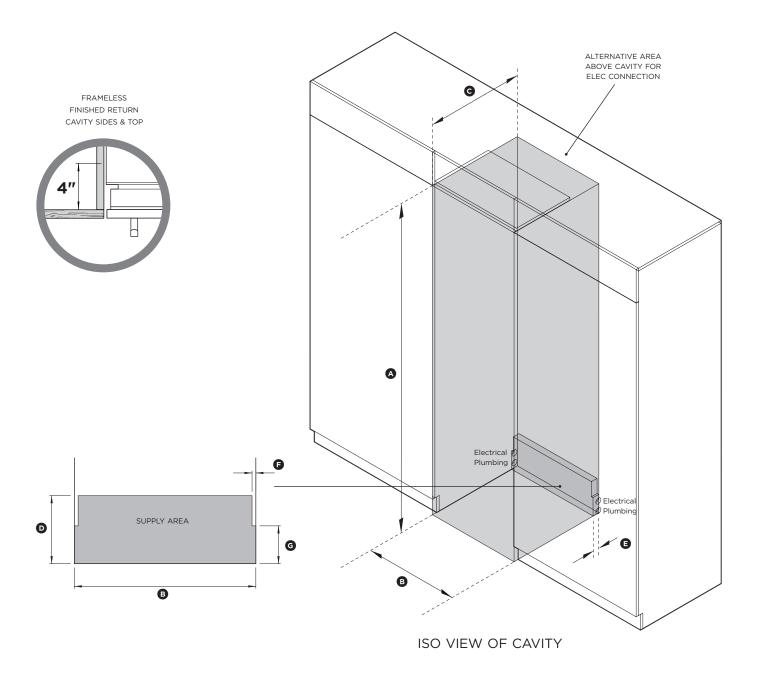
Custom Panel Dimensions*	in
Height of door panel	77 7/8"
Width of door panel - single install Width of door panel - dual install	23 3/4" 23 13/16"
Maximum depth of custom panel	min 5/8" max 1"
Height of toekick panel**	2" - 6"
© Width of toekick panel	23 7/8"
Maximum weight of door panel***	55lb

^{*} Custom door panels, toekick and handles to be manufactured / fitted by cabinetmaker.

DATE: 10.10.2018

^{**} The bottom grille can be reduced to allow for a higher toekick. Adjust the height of the door panel accordingly.

^{***} Includes weight of handle.



CAVITY PREPARATION - FRAMELESS 24" Integrated Column Fridge / Freezer

Model nos:

RS2484SR1 / RS2484SRK1 / RS2484FRJ1 / RS2484FRJK1

NOTE: Left hand hinge model is a mirrored version of image

shown.

RS2484SL1 / RS2484SLK1 / RS2484FLJ1/ RS2484FLJK1

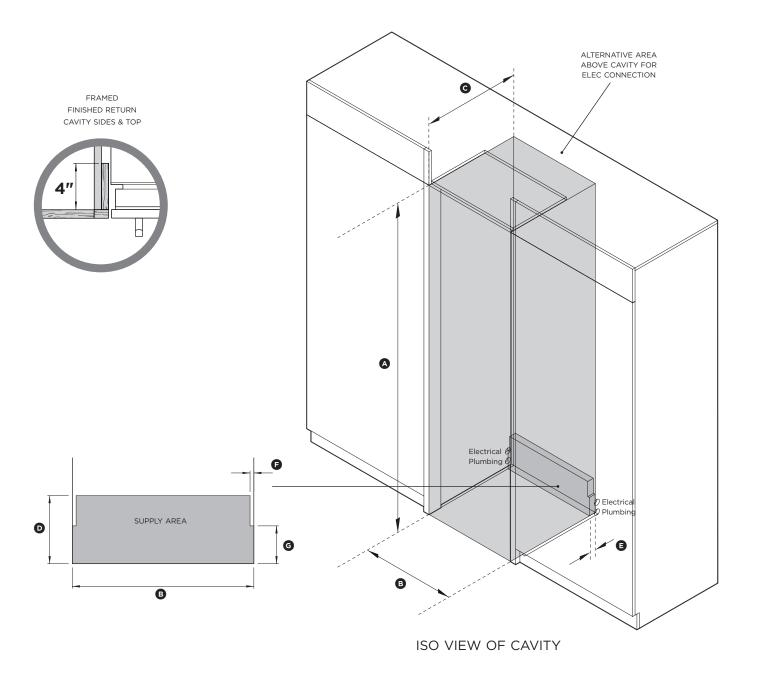
IMPORTANT!

For ease of installation, ensure cavity has consistent dimensions top to bottom and left to right.

Minimum Cavity Dimension	ons	in
Overall height of cavity	,	84'
Overall width of cavity		24'
© Overall depth of cavity		25′
Minimum required finished	return	4'
Electrical / Plumbing Sup	ply Dimensions	ir
Overall height of suppl	y area	9'
© Overall depth of supply	/ area	1′
Width of notch in supp	ly area (both sides)	1/2'
Height of sides of supp	ly area (both sides)	5′
Specifications		
Electrical		
Supply	11	5 VAC, 60 Hz
Service	1	IO amp circui
Plumbing		
Supply	1/4" (6mm) comp. stainless steel	braided hose with adaptor

NOTE: Electrical connection can be located an adjacent cabinet to either side of the fridge or above the fridge cavity

DATE: 10.10.2018



CAVITY PREPARATION - FRAMED 24" Integrated Column Fridge / Freezer

Model nos:

RS2484SR1 / RS2484SRK1 / RS2484FRJ1 / RS2484FRJK1

NOTE: Left hand hinge model is a mirrored version of image

showi

RS2484SL1 / RS2484SLK1 / RS2484FLJ1 / RS2484FLJK1

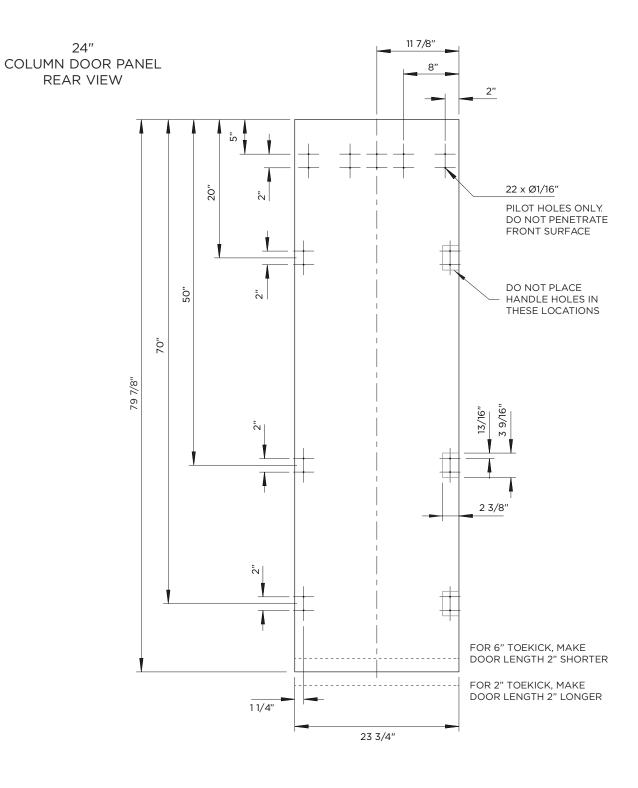
IMPORTANT!

For ease of installation, ensure cavity has consistent dimensions top to bottom and left to right.

Minimum Cavity Dimension	ons	i
Overall height of cavity	,	84
Overall width of cavity		24
© Overall depth of cavity		25
Minimum required finished	d return	4
Electrical / Plumbing Sup	ply Dimensions	i
Overall height of supply		9
© Overall depth of supply	y area	1
Width of notch in supp	oly area (both sides)	1/2
Height of sides of supp	oly area (both sides)	5
Specifications		
Electrical	-	
Supply		115 VAC, 60 H
Service		10 amp circui
Plumbing		
Supply	1/4" (6mm) comp. stainless stee	el braided hose with adapto
Pressure	min 2	2 psi (150 kPa

NOTE: Electrical connection can be located an adjacent cabinet to either side of the fridge or above the fridge cavity.

DATE: 10.10.2018



CUSTOM PANEL PREPARATION 24" Integrated Column Fridge / Freezer

Model nos:

RS2484SR1 / RS2484SRK1 / RS2484FRJ1 / RS2484FRJK1

NOTE: Left hand hinge model is a mirrored version of image

shown.

RS2484SL1 / RS2484SLK1 / RS2484FLJ1 / RS2484FLJK1

Custom Panel Preparation

Dimensions are shown in inches.

Dimensions apply for the preparation and installation of custom panels

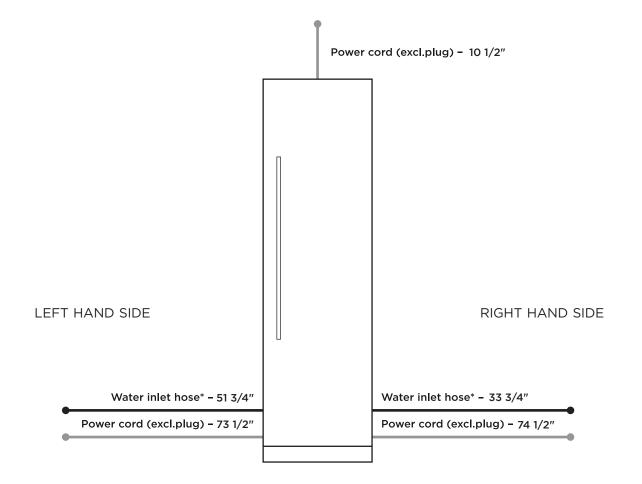
Handles

Ensure handle screw heads are countersunk into back of panel to avoid interfering with hanging bracket, and clear of side brackets as indicated.

Dwg & Dxf Files

Dwg and Dxf files of the panel preparation are available within the download folder for this product and can be found on http://thekitchentools.fisherpaykel.com

DATE: 10.10.2018



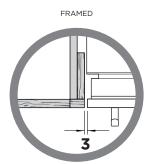
POWER AND WATER CONNECTIONS 24" Integrated Column Fridge / Freezer

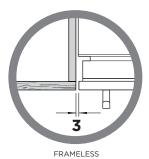
Model nos:

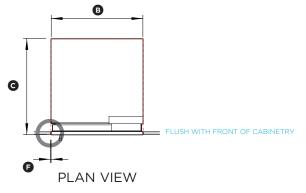
RS2484SR1 / RS2484SRK1 / RS2484FRJ1 / RS2484FRJK1 RS2484SL1 / RS2484SLK1 / RS2484FLJ1 / RS2484FLJK1

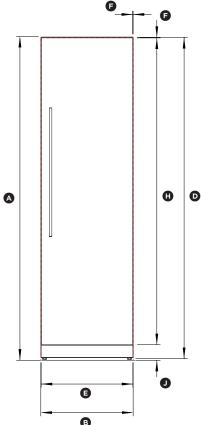
* Water inlets apply to freezers only

DATE: 10.10.2018

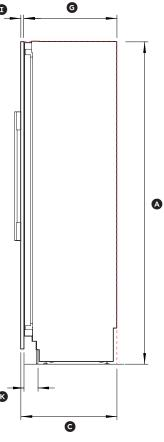








FRONT VIEW



PROFILE VIEW

FISHER & PAYKEL

PRODUCT & CAVITY DIMENSIONS 24" Integrated Column Fridge / Freezer

Model nos:

RS2484SR1 / RS2484SRK1 / RS2484FRJI/ RS2484FRJK1 with Stainless Steel Door panel RD2484R4D, Handle AHD3-RD84 and Stainless Steel Toekick Panel AKRS24041 NOTE: Left hand hinge model is a mirrored version of image

NOTE: Left hand hinge model is a mirrored version of image shown.

RS2484SL1 / RS2484SLK1 / RS2484FLJ1 / RS2484FLJK1 with Stainless Steel Door panel RD2484L4D, Handle AHD3-RD84 and Stainless Steel Toekick Panel AKRS24041

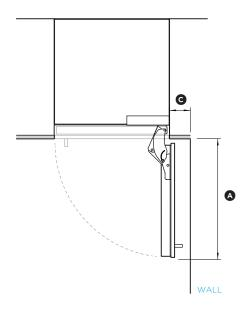
Cavity Dimensions	mm
Overall height of cavity	2134
Overall width of cavity	610
© Minimum overall depth of cavity	635

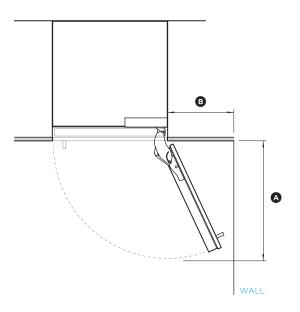
Product Dimensions	mm
Overall height of product	2134
© Overall width of product	603
Minimum cabinetry gap clearance from edge of door panel	3
Overall depth of product (excl. door front panel)	610
Height of door front panel	2029
① Depth of door front panel (excludes handles)	19
① Height of toekick*	102
Depth of toekick (excl. door front and toekick panels)	68 - 101

^{*}Standard toe kick height is 102mm with the optional stainless door panel.

INDICATES CAVITY CLEARANCES -----

DATE: 10.10.2018





115° DOOR OPENING [FULL ROTATION]

FISHER & PAYKEL

DOOR OPENING CLEARANCE DIMENSIONS 24" Integrated Column Fridge / Freezer

Model nos

RS2484SR1 / RS2484SRK1 / RS2484FRJ1 / RS2484FRJK1 with Stainless Steel Door panel RD2484R4D and Handle AHD3-RD84

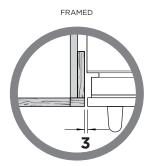
NOTE: Left hand hinge model is a mirrored version of image shown.

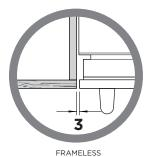
RS2484SL1 / RS2484SLK1 / RS2484FLJ1 / RS2484FLJK1 with Stainless Steel Door panel RD2484L4D and Handle AHD3-RD84

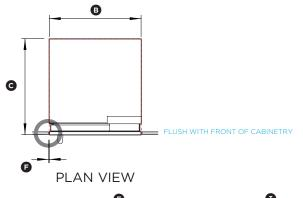
Door Opening & Clearance Dimensions	mm
Depth of door (90° open) measured from front of door	660
Minimum door clearance to adjacent wall* (115° - full internal access)	356
© Minimum door clearance to adjacent wall* (90° - reduced internal access)	110

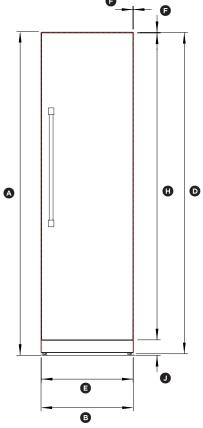
^{*} Measured from front cabinetry edge.

DATE: 10.10.2018

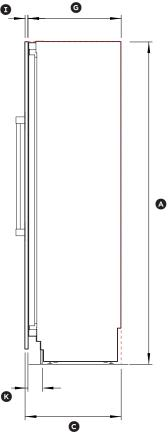








FRONT VIEW



PROFILE VIEW

FISHER & PAYKEL

PRODUCT & CAVITY DIMENSIONS 24" Professional Integrated Column Fridge / Freezer

Model no

RS2484SR1 / RS2484SRK1 / RS2484FRJ1 / RS2484FRJK1 with Stainless Steel Door panel RD2484R4D, Handle AHC-RD84 and Stainless Steel Toekick Panel AKRS24041

NOTE: Left hand hinge model is a mirrored version of image shown.

RS2484SL1 / RS2484SLK1 / RS2484FLJ1 / RS2484FLJK1 with Stainless Steel Door panel RD2484L4D, Handle AHC-RD84 and Stainless Steel Toekick Panel AKRS24041

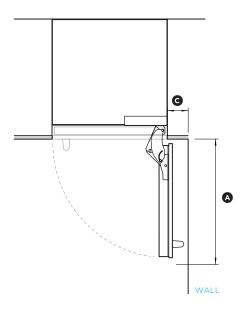
Cavity Dimensions	mm
Overall height of cavity	2134
Overall width of cavity	610
© Minimum overall depth of cavity	635

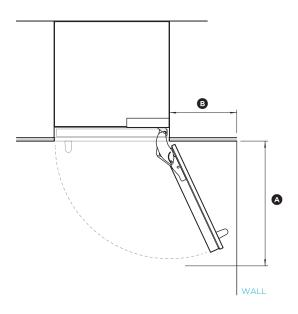
Product Dimensions	mm
Overall height of product	2134
© Overall width of product	603
Minimum cabinetry gap clearance from edge of door panel	3
Overall depth of product (excl. door front panel)	610
Height of door front panel	2029
① Depth of door front panel (excludes handles)	19
① Height of toekick*	102
Depth of toekick (excl. door front and toekick panels)	68 - 101

^{*}Standard toe kick height is 102mm with the optional stainless door panel.

INDICATES CAVITY CLEARANCES -----

DATE: 10.10.2018





115° DOOR OPENING [FULL ROTATION]

FISHER & PAYKEL

DOOR OPENING CLEARANCE DIMENSIONS 24" Professional Integrated Column Fridge / Freezer

Model no

RS2484SR1 / RS2484SRK1 / RS2484FRJ1 / RS2484FRJK1 with Stainless Steel Door panel RD2484R4D and Handle AHC-RD84

NOTE: Left hand hinge model is a mirrored version of image shown

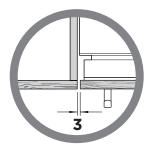
RS2484SL1 / RS2484SLK1 / RS2484FLJ1 / RS2484FLJK1 with Stainless Steel Door panel RD2484L4D and Handle AHC-RD84

Door Opening & Clearance Dimensions	mm
Depth of door (90° open) measured from front of door	660
Minimum door clearance to adjacent wall* (115° - full internal access)	356
© Minimum door clearance to adjacent wall* (90° - reduced internal access)	110

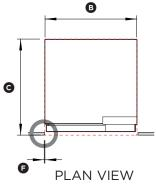
^{*} Measured from front cabinetry edge.

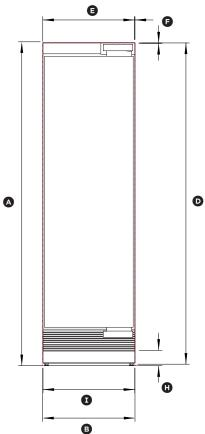
DATE: 10.10.2018

FRAMED 3

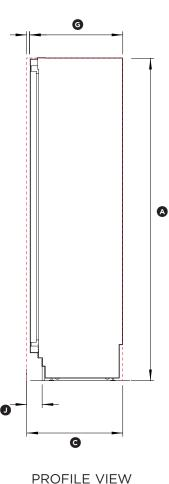


FRAMELESS









FISHER & PAYKEL

PRODUCT & CAVITY DIMENSIONS 24" Integrated Column Fridge / Freezer

Model nos

RS2484SR1 / RS2484SRK1 / RS2484FRJ1 / RS2484FRJK1

NOTE: Left hand hinge model is a mirrored version of image

shown.

RS2484SL1 / RS2484SLK1 / RS2484FLJ1 / RS2484FLJK1

Cavity Dimensions	mm
Overall height of cavity	2134
Overall width of cavity	610
© Minimum overall depth of cavity*	635

Total front panel width with required gaps at sides = 610mm (Refer custom panel dimensions – panel width + 2 x (\bar{F}) cabinetry gaps).

* Assumes a door panel thickness of 19mm.

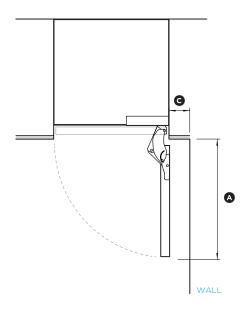
Product Dimensions	mm
Overall height of product	2134
© Overall width of product	603
© Minimum cabinetry gap clearance from edge of custom panels**	3
Overall depth of product (excl. door front panel)	610
Height of toekick**	50 - 152
Width of toekick**	607
Depth of toekick** (excl. door front and toekick panels)	68 - 101

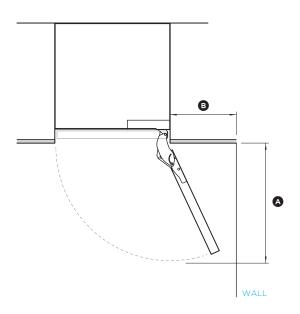
** For custom panel dimensions refer to page 24.

Door panel and custom toekick panel to be manufactured and fitted by cabinetmaker. Door panel thickness min 16mm - max 25mm.

INDICATES CAVITY CLEARANCES -----

DATE: 10.10.2018





115° DOOR OPENING [FULL ROTATION]

FISHER & PAYKEL

DOOR OPENING CLEARANCE DIMENSIONS 24" Integrated Column Fridge / Freezer

Model nos

RS2484SR1 / RS2484SRK1 / RS2484FRJ1 / RS2484FRJK1

NOTE: Left hand hinge model is a mirrored version of image

shown

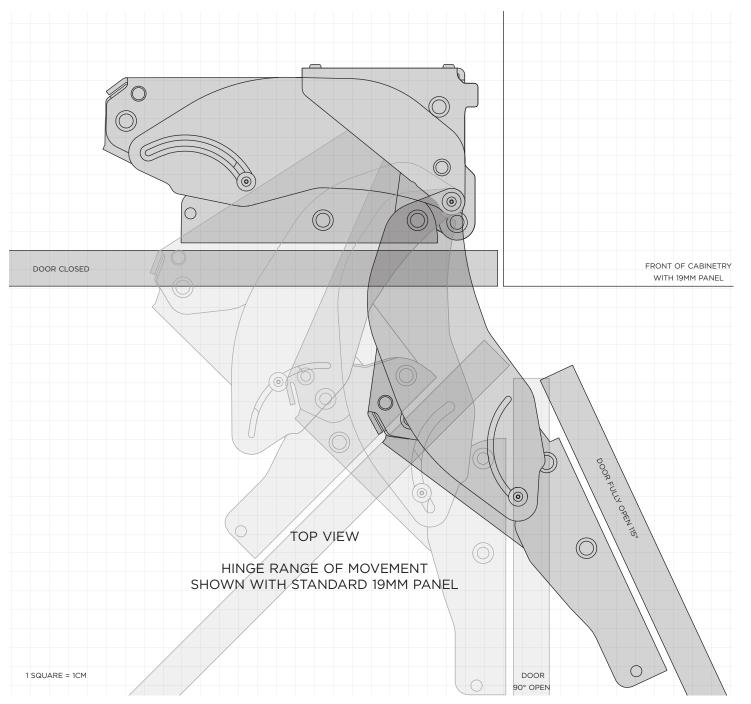
RS2484SL1 / RS2484SLK1 / RS2484FLJ1 / RS2484FLJK1

mm
660
356
110

^{*} Does not include the custom door panels or handles to be manufactured and fitted by cabinetmaker.

DATE: 10.10.2018

^{**} Measured from front cabinetry edge.



CUSTOM PANEL PREPARATION - HINGE 24" Integrated Column Fridge / Freezer

Model nos:

RS2484SR1 / RS2484SRK1 / RS2484FRJ1 / RS2484FRJK1

NOTE: Left hand hinge model is a mirrored version of image

shown.

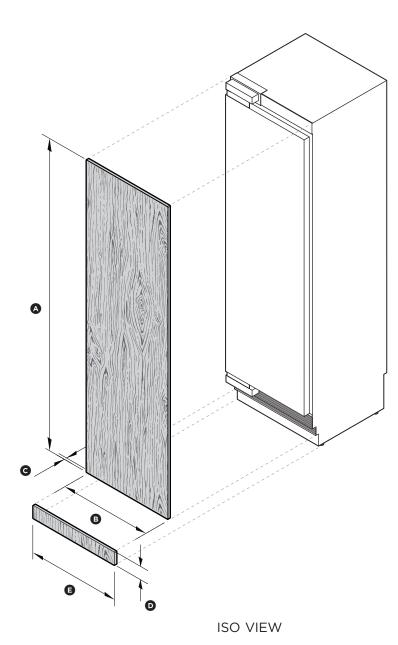
RS2484SL1 / RS2484SLK1 / RS2484FLJ1 / RS2484FLJK1

Dwg & Dxf Files

Dwg and Dxf files of the panel preparation are available within the download folder for this product and can be found on http://thekitchentools.fisherpaykel.com

Door Hinge - Hettich K05

DATE: 10.10.2018



CUSTOM PANEL DIMENSIONS 24" Integrated Column Fridge / Freezer

Model nos:

RS2484SL1 / RS2484SLK1 / RS2484FLJ1 / RS2484FLJK1

NOTE: Right hand hinge model is a mirrored version of image

RS2484SR1 / RS2484SRK1 / RS2484FRJ1 / RS2484FRJK1

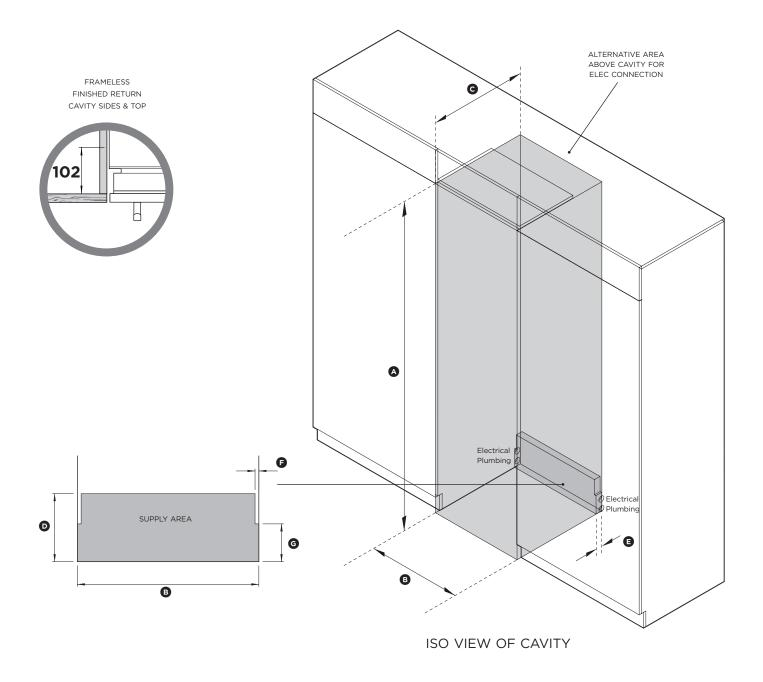
Custom Panel Dimensions*	mn
A Height of door panel	1978 - 2080
Width of door panel - single install Width of door panel - dual install	604 605.
Maximum depth of custom panel	min 10 max 25
Height of toekick panel**	50 - 152
© Width of toekick panel	60
Maximum weight of door panel***	

^{*} Custom door panels, toekick and handles to be manufactured / fitted by cabinetmaker.

DATE: 10.10.2018

^{**} The bottom grille can be reduced to allow for a higher toekick. Adjust the height of the door panel accordingly.

^{***} Includes weight of handle.



CAVITY PREPARATION - FRAMELESS 24" Integrated Column Fridge / Freezer

Model nos:

RS2484SR1 / RS2484SRK1 / RS2484FRJ1 / RS2484FRJK1

NOTE: Left hand hinge model is a mirrored version of image

shown.

RS2484SL1 / RS2484SLK1 / RS2484FLJ1 / RS2484FLJK1

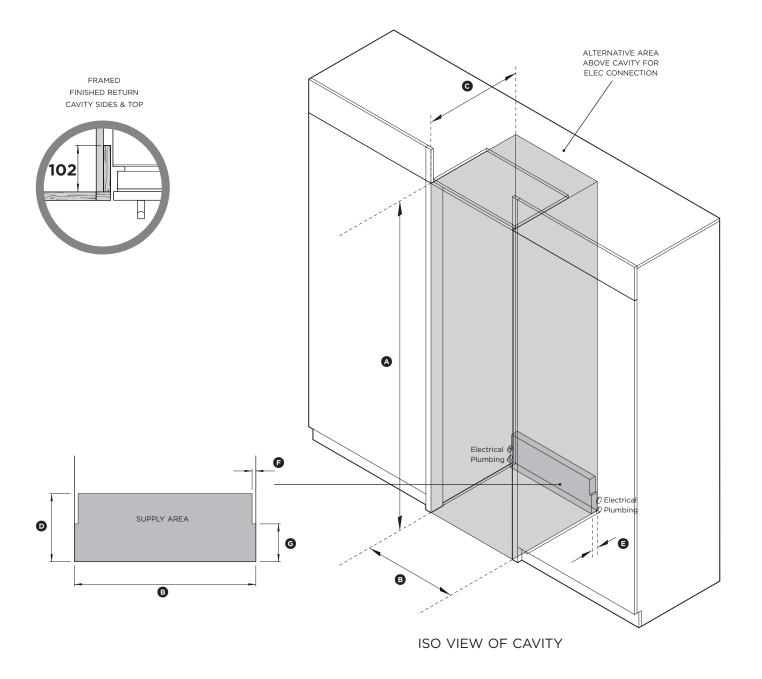
IMPORTANT

For ease of installation, ensure cavity has consistent dimensions top to bottom and left to right.

Minimum Cavity Dimensions		mm
Overall height of cavity		2134
Overall width of cavity		610
© Overall depth of cavity		635
Minimum required finished	return	102
Electrical / Plumbing Supp	ply Dimensions	mm
Overall height of supply	/ area	229
© Overall depth of supply	area	25
Width of notch in supplements	ly area (both sides)	13
© Height of sides of supp	ly area (both sides)	127
Specifications		
Electrical		
Supply	115 VAC, 60 Hz	
Service	10 amp circuit	
Plumbing		
Supply	1/4" (6mm) comp. stainless steel braided hose with adaptor	
Pressure	min 150 max 827 kPa (120 psi) @ 2	kPa (22 psi) 20°C (68°F)

NOTE: Electrical connection can be located an adjacent cabinet to either side of the fridge or above the fridge cavity.

DATE: 10.10.2018



CAVITY PREPARATION - FRAMED 24" Integrated Column Fridge / Freezer

Model nos:

RS2484SR1 / RS2484SRK1 / RS2484FRJ1 / RS2484FRJK1

NOTE: Left hand hinge model is a mirrored version of image

shown.

RS2484SL1 / RS2484SLK1 / RS2484FLJ1 / RS2484FLJK1

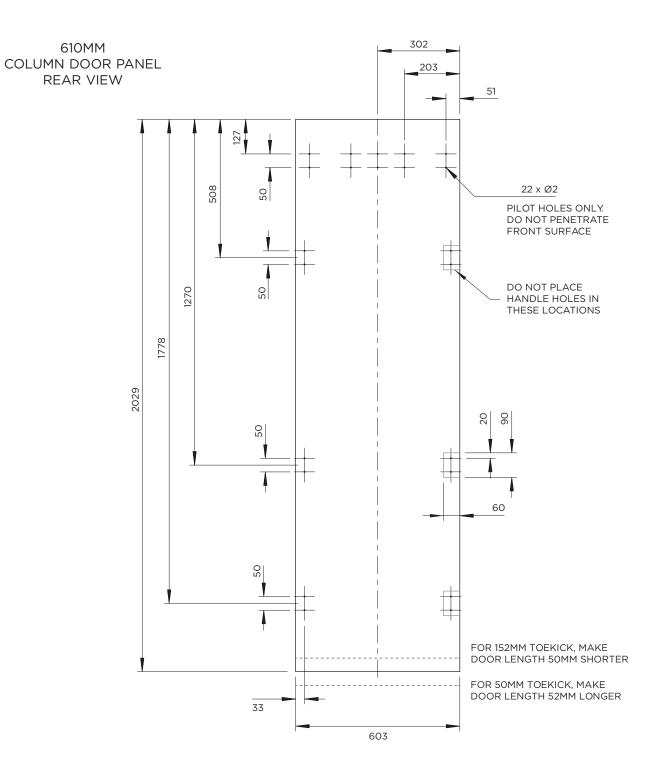
IMPORTANT!

For ease of installation, ensure cavity has consistent dimensions top to bottom and left to right.

Minimum Cavity Dimension	ıs	mm
Overall height of cavity		2134
Overall width of cavity		610
© Overall depth of cavity		635
Minimum required finished	return	102
Electrical / Plumbing Supp	oly Dimensions	mm
Overall height of supply	area	229
© Overall depth of supply	area	25
F Width of notch in suppl	y area (both sides)	13
Height of sides of suppl	y area (both sides)	127
Specifications		
Electrical		
Supply	115 VAC, 60 Hz	
Service	10 amp circuit	
Plumbing		
Supply	1/4" (6mm) comp. stainless steel braided hose with adaptor	
Pressure	min 150 max 827 kPa (120 psi) @	kPa (22 psi) 20°C (68°F)

NOTE: Electrical connection can be located an adjacent cabinet to either side of the fridge or above the fridge cavity

DATE: 10.10.2018



CUSTOM PANEL PREPARATION 24" Integrated Column Fridge / Freezer

Model nos

RS2484SR1 / RS2484SRK1 / RS2484FRJ1 / RS2484FRJK1

NOTE: Left hand hinge model is a mirrored version of image

shown

RS2484SL1 / RS2484SLK1 / RS2484FLJ1 / RS2484FLJK1

Custom Panel Preparation

Dimensions are shown in millimetres (mm).

Dimensions apply for the preparation and installation of custom panels

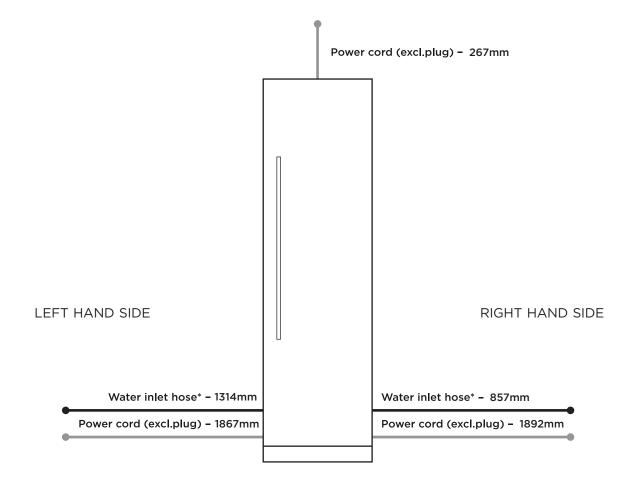
Handles

Ensure handle screw heads are countersunk into back of panel to avoid interfering with hanging bracket, and clear of side brackets as indicated.

Dwg & Dxf Files

Dwg and Dxf files of the panel preparation are available within the download folder for this product and can be found on http://thekitchentools.fisherpaykel.com

DATE: 10.10.2018



POWER AND WATER CONNECTIONS 24" Columns Built-In Fridge

Model nos:

RS2484SR1 / RS2484SRK1 / RS2484FRJ1 / RS2484FRJK1 RS2484SL1 / RS2484SLK1 / RS2484FLJ1 / RS2484FLJK1

* Water inlets apply to freezers only

DATE: 10.10.2018