FISHER & PAYKEL

SPECIFICATION GUIDE

SINGLE DISHDRAWER™ DISHWASHER, SANITISE SERIES 7, CONTEMPORARY STYLE





OVERVIEW

With room to fit full-sized plates, this DishDrawer[™] can be placed anywhere in your kitchen, for loading dishes with less bending.

FEATURES

	DishDrawer™ Dishwashers are designed to match the Fisher & Paykel family of kitchen appliances
2	Six wash programs, from delicate to heavy to suit any load
3	Quick, Sanitise and Extra Dry provide extra wash options
4	Flexible racking allows you to customise internal shelves to suit your needs

MODELS

Single DishDrawer™ Dishwasher, Sanitise Stainless Steel DD60SCHX9

Single DishDrawer™ Dishwasher, Sanitise White DD60SCHW9

ACCESORIES

1	Cutlery basket
2	Knife clip and multipurpose clip

SERIES & STYLE

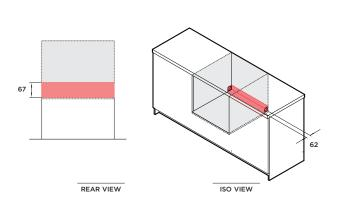
Series 7 Contemporary Style

SPECIFICATION GUIDE

SINGLE DISHDRAWER™ DISHWASHER, SANITISE SERIES 7, CONTEMPORARY STYLE

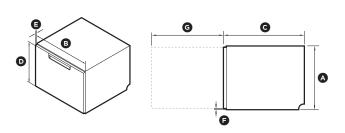
	SPECIFICATIONS
Model No.	DD60SCHX9, DD60SCHW9
Dimensions	H 410mm x W 599mm x D 573mm
Weight	32kg
Electrical	
Supply	220-240V, 50Hz
Service	4.2A
Receptacle	3 pin earthing-type
Plumbing	
Supply	3/4" BSP (GB20) to suit flat washer.
Pressure	max. 1 MPa (145 psi), min. 0.1 MPa (14.5 psi)

PLUMBING AND ELECTRICAL



Service outlet at rear extends both sides, hoses and cords can be routed to either or both sides

PRODUCT DIMENSIONS

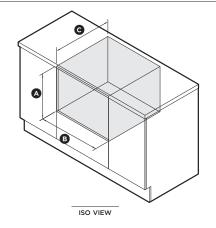


ISO VIEW

PROFILE VIEW

	mm
(A) Overall height	410
Overall width	599
© Overall depth	573
D Height of front panel	393
(E) Depth of front panel	20
(F) Height of ventilation gap below front panel	7
G Depth of open drawer	547

CAVITY DIMENSIONS: STANDARD INSTALLATION



	mm
(À) Overall height	min 412
Overall width	600
© Overall depth*	580

*Includes front panels