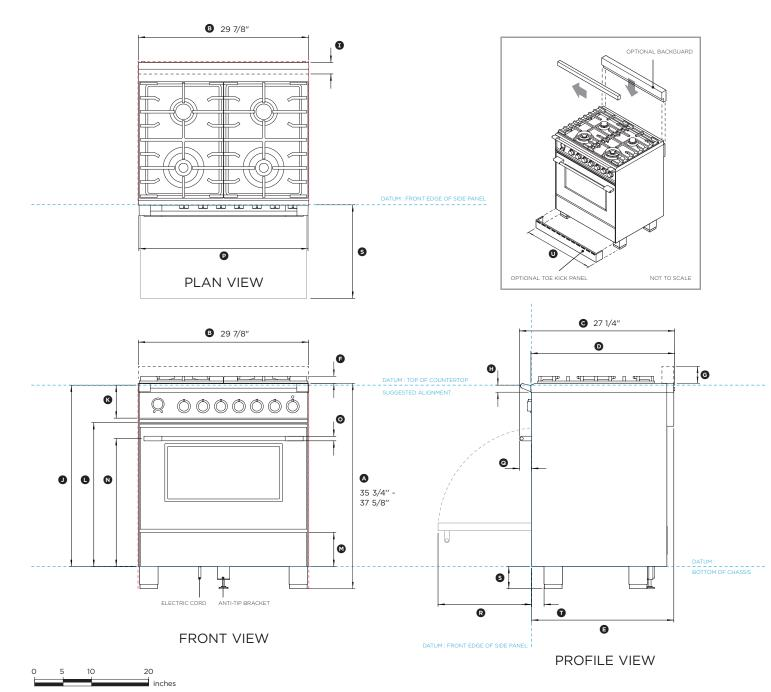
DATA SHEET 30" Classic Freestanding Range Dual Fuel



Model no:

OR30SCG6X1, OR30SCG6B1, OR30SCG6W1, OR30SCG6R1

(refer page 4 for metric measurements)

Product Dimensions	in
 Overall height of range (from floor to cooktop, excluding pan supports) 	min 35 3/4" max 37 5/8'
Overall width of range	29 7/8"
\odot Overall depth of range including handle and dials	27 1/4"
Depth from front of range to rear (excl. handle and dials)	25 1/4"
© Depth from rear of chassis to front of side panel	24 15/16"
F Height from top of cooktop to top of pan supports	1 1/4"
© Height from top of cooktop to top of optional backguard	3''
Height of cooktop front face (excl. chamfer)	1 1/4″
I Depth of rear trim / optional backguard	2"
④ Height from countertop to bottom of chassis	31 13/16″
Height from countertop to bottom of control panel	5 3/4"
① Height from top of door to bottom of chassis	25 1/4″
$^{(\!$	5 15/16″
Height from handle to bottom of chassis	22 7/16"
\odot Thickness of handle rail (not including standoffs)	13/16″
Width of handle (including standoffs)	29 11/16″
 Depth of handle (measured from front of door) 	2 1/8"
® Depth of open door to front of side panel	16 7/16"
Adjustable feet height	min 3 5/8" max 5 1/2"
 Toekick depth - with optional toe kick panel - without toe kick panel 	2 1/16" 2 3/16"
Width of optional toe kick panel	29 13/16"

Cavity Dimensions	in
Overall width of cavity	min 30"
Overall depth of cavity	25 1/4"
Overall height of cavity	min 35 3/4" max 37 5/8"

IMPORTANT NOTE: For full installation and clearance details please refer to our installation manual.

INDICATES CAVITY CLEARANCES -------INDICATES PRODUCT DATUM ------

DATE: 12.03.2019

DATA SHEET

30" Classic Freestanding Range Dual Fuel

in

30''

18''

36″

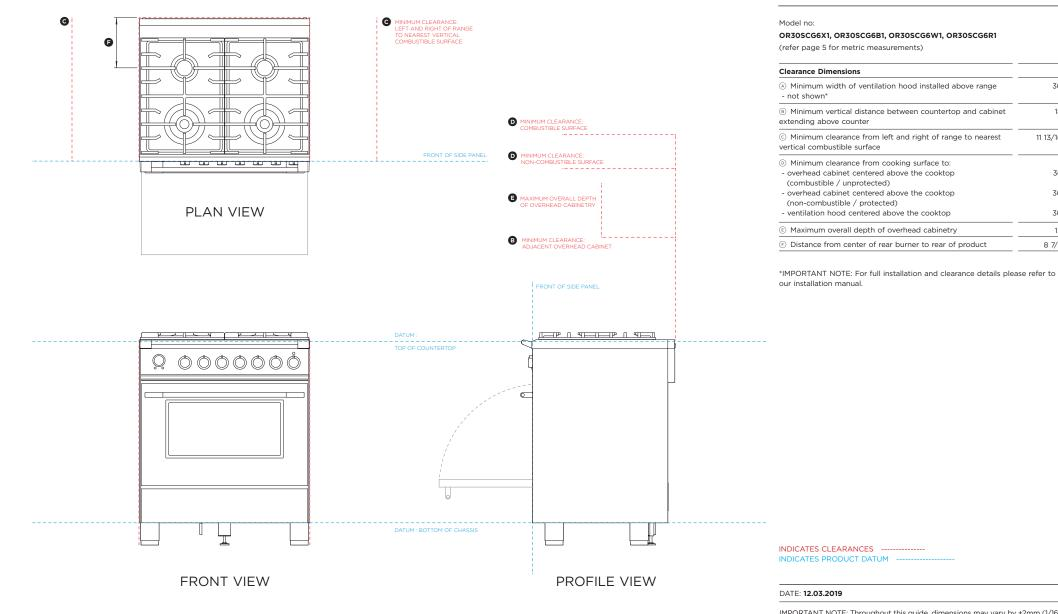
30″

30''

13''

8 7/8"

11 13/16''



10

5

20

inches

INDICATES PRODUCT DATUM ------

DATA SHEET

30" Classic Freestanding Range Dual Fuel

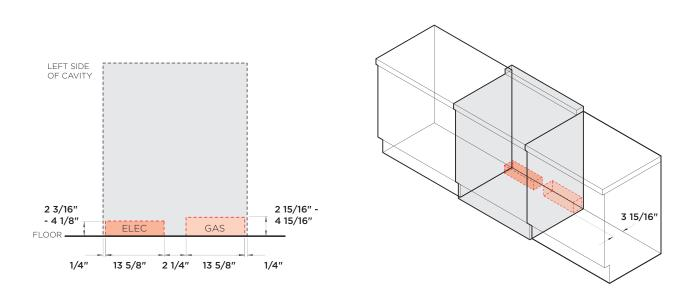
Model no:

OR30SCG6X1, OR30SCG6B1, OR30SCG6W1, OR30SCG6R1

(refer page 6 for metric measurements)

Specifications	
Oven Total Capacity	3.5 cu.ft
Electrical	
Supply	120 VAC, 60Hz
Service	30 amp circuit
Receptacle	4-prong grounding type [NEMA 14-50P plug]
Gas	
Туре	Natural Gas 4" W.C.P. / LP Propane 11" W.C.P.
Connection	1/2" NPT Minimum 5/8" dia. flex line
Weight	240lbs

*IMPORTANT NOTE: For full installation and clearance details please refer to our installation manual.

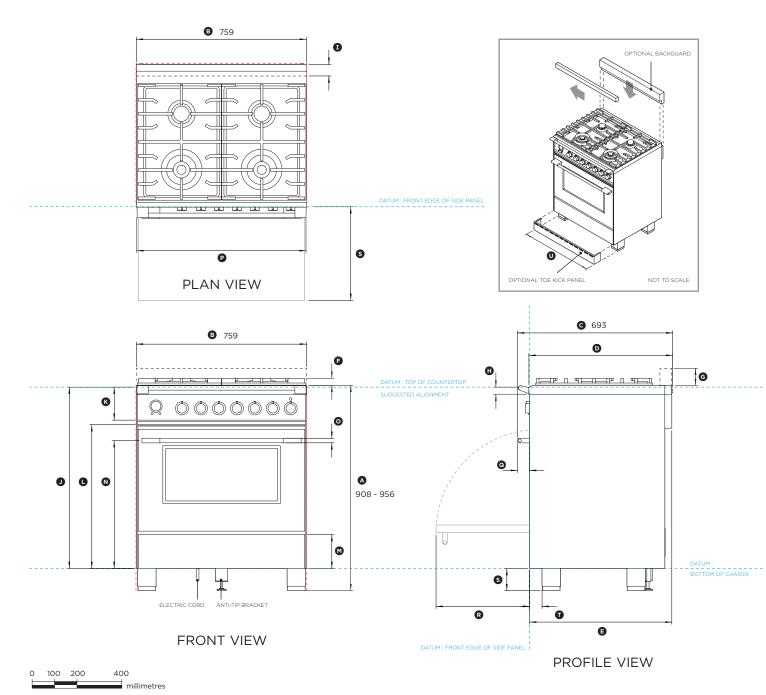


REAR OF CAVITY

DATE: 12.03.2019

DATA SHEET 30" Classic Freestanding Range Dual Fuel

OR30SCG6X1, OR30SCG6B1, OR30SCG6W1, OR30SCG6R1



Product Dimensions	mm
 Overall height of range (from floor to cooktop, excluding pan supports) 	min 908 max 956
Overall width of range	759
© Overall depth of range including handle and dials	693
Depth from front of range to rear (excl. handle and dials)	641
E Depth from rear of chassis to front of side panel	638
F Height from top of cooktop to top of pan supports	32
Height from top of cooktop to top of optional backguard	76
	32
 Depth of rear trim / optional backguard 	51
④ Height from countertop to bottom of chassis	808
N Height from countertop to bottom of control panel	147
L Height from top of door to bottom of chassis	641
$^{\scriptsize (\Theta)}$ Height from top of warmer drawer to bottom of chassis	151
Height from handle to bottom of chassis	570
 Thickness of handle rail (not including standoffs) 	20
P Width of handle (including standoffs)	754
O Depth of handle (measured from front of door)	54
R Depth of open door to front of side panel	417
③ Adjustable feet height	min 92 max 140
Toekick depth - with optional toe kick panel - without toe kick panel	52 56
Width of optional toe kick panel	757

Cavity Dimensions	mm
Overall width of cavity	min 762
Overall depth of cavity	641
Overall height of cavity	min 908 max 956

IMPORTANT NOTE: For full installation and clearance details please refer to our installation manual.

INDICATES CAVITY CLEARANCES ------INDICATES PRODUCT DATUM ------

DATE: 12.03.2019

Model no:

DATA SHEET

30" Classic Freestanding Range Dual Fuel

mm

762

457

330

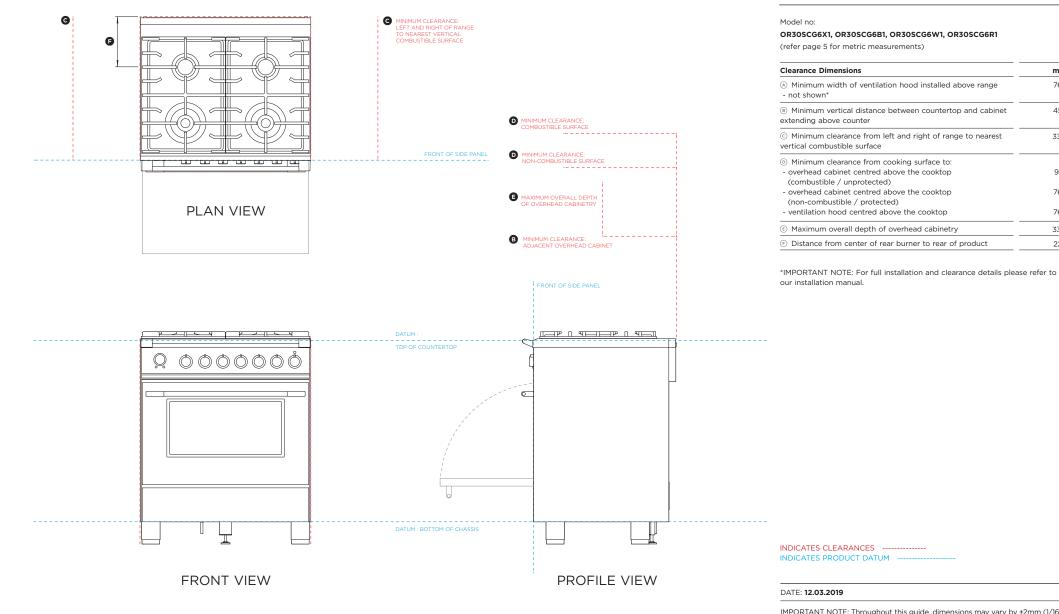
914

762

762

330

225



100 200

0

400

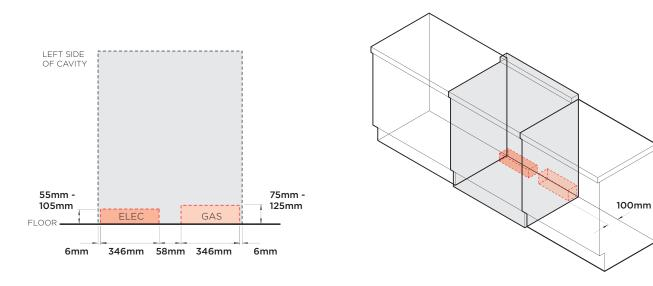
millimetres

DATA SHEET

30" Classic Freestanding Range Dual Fuel

Model no: OR30SCG6X1, OR30SCG6B1, OR30SCG6W1, OR30SCG6R1 (refer page 3 for imperial measurements) Specifications **Oven Total Capacity** 100L Electrical Supply 120 VAC, 60Hz Service 30 amp circuit Receptacle 4-prong grounding type [NEMA 14-50P plug] Gas Natural Gas 4" W.C.P. / LP Propane 11" W.C.P. Туре Connection 1/2" NPT Minimum 5/8" dia. flex line Weight 109kgs

*IMPORTANT NOTE: For full installation and clearance details please refer to our installation manual.



REAR OF CAVITY

DATE: 12.03.2019