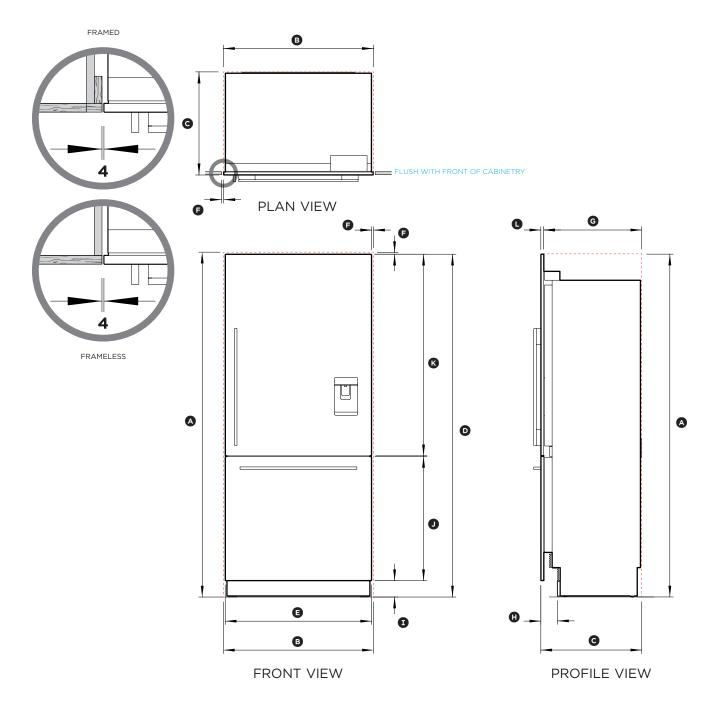
| PLANNING GUIDE |
|-----------------|
| |
| |
| |
| |
| |
| |
| |
| |
| INTEGRATED |
| |
| REFRIGERATORS |
| |
| |
| AUGUST 2017 |
| |
| |
| |
| |
| |
| |
| FISHER & PAYKEL |

CONTENTS

| RS9120WRU1 & RS9120WRJ1 with Stainless Steel Door panels | |
|---|-------|
| Product & Cavity Dimensions | 3 |
| Door Opening & Clearance Dimensions | 5 |
| Cavity Preparation | 11 |
| Max Distance of Hose & Cord | 14 |
| | |
| RS9120WRJ1 with Custom Door panels | |
| Product & Cavity Dimensions | 6 |
| Door Opening & Clearance Dimensions | 7 |
| Custom Panel Dimensions | 8 |
| Custom Panel Preparation | 9 |
| Cavity Preparation | 11 |
| Max Distance of Hose & Cord | 14 |
| | |

Note: This guide shows specifications for right hand models. For left hand models, specifications are mirrored.



PRODUCT & CAVITY DIMENSIONS 914mm ActiveSmart Built-In Fridge

Model no:

RS9120WRU1

(with Stainless Steel Door panels PART NO. RD9120WRU)

| Cavity Dimensions | mm |
|-----------------------------------|------|
| Overall height of cavity | 2134 |
| Overall width of cavity | 914 |
| © Overall minimum depth of cavity | 635 |

Total front panel width with required gaps at sides = 914 ($^{\circ}$) product width + 2 x $^{\circ}$) cabinetry gaps).

Height of front panels with required gap above = 2134 \odot product height + \odot cabinetry gap.

| Product Dimensions | mm |
|---|---------|
| Overall height of product* | 2130 |
| © Overall width of product | 906 |
| Minimum cabinetry gap clearance from edge of product | |
| Overall depth of product (excl. front door panels) | 606 |
| Depth of toekick (measured from front of door panels) | 71 - 10 |
| ① Height of toekick** | 102 |
| Height of bottom drawer panel | 772 |
| Height of top door panel | 1252 |
| © Depth of product front panels (excludes handles)*** | 19 |
| | |

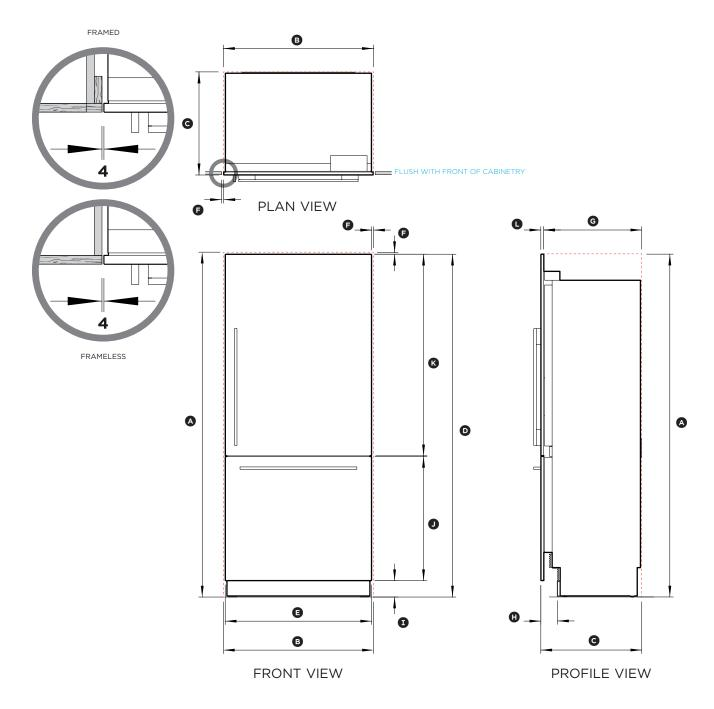
^{*} Includes mounted feet

INDICATES CAVITY CLEARANCES -----

DATE: 12.08.2017

^{**} Supplied with stainless steel toekick, or custom toekick can be manufactured and fitted by cabinetmaker.

^{***} Optional EZKleen Stainless Steel front panels - PART NO. RD9120WRU NOTE: There is no left hand model available with a water dispenser



PRODUCT & CAVITY DIMENSIONS 914mm ActiveSmart Built-In Fridge

Model no:

RS9120WRJ1

(with Stainless Steel Door panels PART NO. RD9120WR) RS9120WLJ1

(with Stainless Steel Door panels PART NO. RD9120WL)

Note: Left hand hinge model is a mirrored version of image shown.

| Cavity Dimensions | mm |
|-----------------------------------|------|
| Overall height of cavity | 2134 |
| Overall width of cavity | 914 |
| © Overall minimum depth of cavity | 635 |

Total front panel width with required gaps at sides = 914 ($\hat{\mathbb{C}}$) product width + 2 x $\hat{\mathbb{C}}$ cabinetry gaps).

Height of front panels with required gap above = 2134 \odot product height + \odot cabinetry gap.

| Product Dimensions | mm |
|---|----------|
| Overall height of product* | 2130 |
| © Overall width of product | 906 |
| Minimum cabinetry gap clearance from edge of product | 4 |
| Overall depth of product (excl. front door panels) | 606 |
| Depth of toekick (measured from front of door panels) | 71 - 101 |
| Height of toekick** | 102 |
| ① Height of bottom drawer panel | 772 |
| Height of top door panel | 1252 |
| © Depth of product front panels (excludes handles)*** | 19 |
| | |

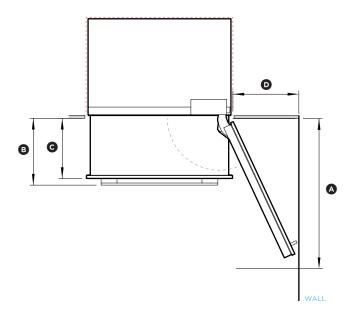
^{*} Includes mounted feet

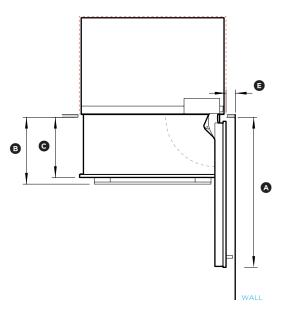
INDICATES CAVITY CLEARANCES -----

DATE: 12.08.2017

^{**} Supplied with stainless steel toekick, or custom toekick can be manufactured and fitted by cabinetmaker.

^{***} Optional EZKleen Stainless Steel front panels - PART NO. RD9120WR (right hand version illustrated, PART NO. RD9120WL for left hand model)





115° DOOR OPENING [FULL ROTATION]

90° DOOR OPENING

DOOR OPENING & CLEARANCE DIMENSIONS 914mm ActiveSmart Built-In Fridge

Model no:

RS9120WRU1 (with Stainless Steel Door panels PART NO. RD9120WRU)

RS9120WRJ1 (with Stainless Steel Door panels PART NO. RD9120WR)

RS9120WLJ1 (with Stainless Steel Door panels PART NO. RD9120WL)

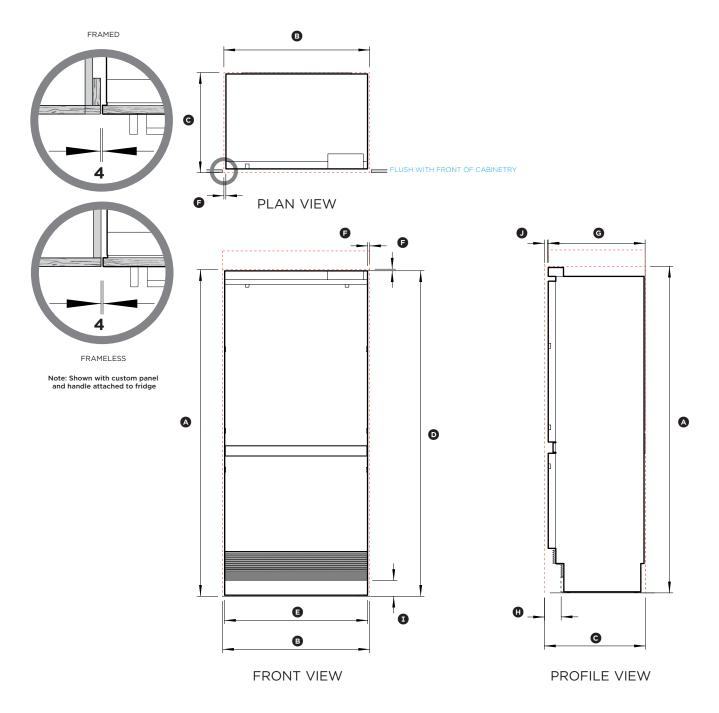
Note: Left hand hinge model is a mirrored version of image shown.

| Door Opening & Clearance Dimensions | mm |
|--|-----|
| Depth of door (widest opening) measured from front of door | 940 |
| Depth of drawer (open) measured from front of drawer, including handle | 400 |
| © Depth of drawer (open) measured from front of drawer, excluding handle | 360 |
| Minimum door clearance to adjacent wall* (115° - full internal access) | 410 |
| © Minimum door clearance to adjacent wall* (90° - reduced internal access) | 110 |

^{*} Measured from front cabinetry edge.

INDICATES CAVITY CLEARANCES -----

DATE: 12.08.2017



PRODUCT & CLEARANCE DIMENSIONS 914mm ActiveSmart Built-In Fridge

Model no:

RS9120WRJ1 RS9120WLJ1

NOTE: Left hand hinge model is a mirrored version of image shown.

| Cavity Dimensions | mm |
|-------------------------------------|----------------|
| Overall height of cavity* | 2032 / 2134 |
| Overall width of cavity | 914 |
| © Overall minimum depth of cavity** | 635 |

Total front panel width with required gaps at sides = 914mm (Refer custom panel dimensions page 8 - panel width + 2 x F cabinetry gaps).

* Removable top trim enables cavity height to be either 2032mm or2134mm.

| Product Dimensions | mm |
|---|-----------|
| Overall height of product* (does not include front panels) | 2028 |
| © Overall width of product (does not include front panels) | 890 |
| © Minimum cabinetry gap from edge of custom panels* | 4 |
| © Overall depth of product (excl. front door panels) | 606 |
| Depth of toekick (measured from front of door panels - 19mm panels shown)** | 71 - 101 |
| ① Height of toekick** | 102 - 152 |
| Depth of product front panels shown (excludes handles)*** | 19 |
| | |

^{*} Includes mounted feet

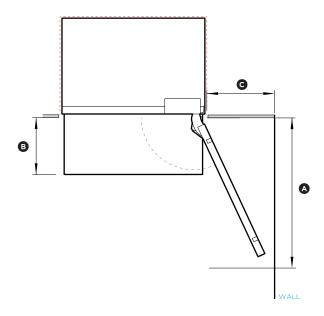
INDICATES CAVITY CLEARANCES -----

DATE: 12.08.2017

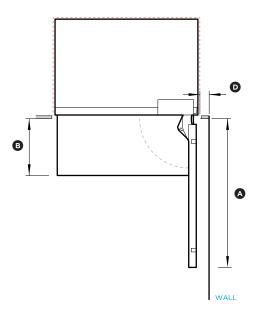
^{**} Assumes a door panel thickness of 19mm.

^{**} For custom panel dimensions refer to page 8

^{***} Door panels and toekick to be manufactured and fitted by cabinetmaker, door panel thickness min 16mm – max 25mm



115° DOOR OPENING [FULL ROTATION]



90° DOOR OPENING

DOOR OPENING CLEARANCE DIMENSIONS 914mm ActiveSmart Built-In Fridge

Model no:

RS9120WRJ1 RS9120WLJ1

Note: Left hand hinge model is a mirrored version of image shown.

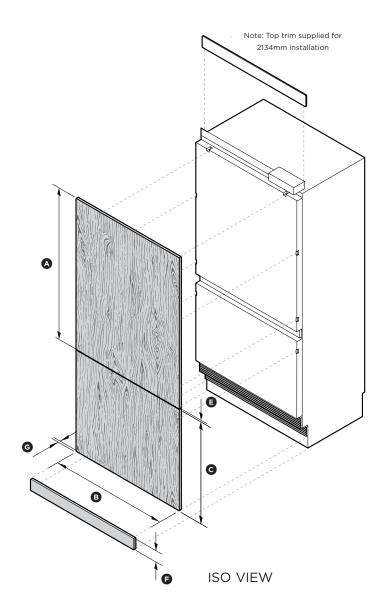
| Door Opening & Clearance Dimensions | mm |
|---|-----|
| Depth of door (widest opening) measured from front of door | 940 |
| Depth of drawer (open) measured from front of cabinetry* | 338 |
| © Minimum door clearance** to adjacent wall* (115° - full internal access) | 410 |
| Minimum door clearance** to adjacent wall* (90° – reduced internal access)* | 110 |

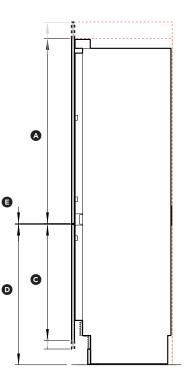
^{*} Does not include the custom door panels or handles to be manufactured and fitted by cabinetmaker.

INDICATES CAVITY CLEARANCES -----

DATE: 12.08.2017

^{**} Measured from front cabinetry edge.





PROFILE VIEW

FISHER & PAYKEL

CUSTOM PANEL DIMENSIONS 914mm ActiveSmart Built-In Fridge

Model no:

RS9120WRJ1 RS9120WLJ1

Note: Left hand hinge model is a mirrored version of image shown.

| Custom Panel Dimensions | mm |
|---|------------------|
| A Height of top door panel* | 1150 / 1252 |
| Width of top door and bottom drawer panel | 906 |
| © Height of bottom drawer panel** | 722 - 772 |
| Height from bottom of product to top of bottom drawer panel | 874 |
| Gap between top door panel and bottom drawer panel | 4 |
| E Height of toekick panel** | 102 - 152 |
| Maximum depth of custom panels | min 16 max 25 |
| Maximum weight of top door panel*** | 20kg |
| Maximum weight of bottom drawer panel*** | 11kg |

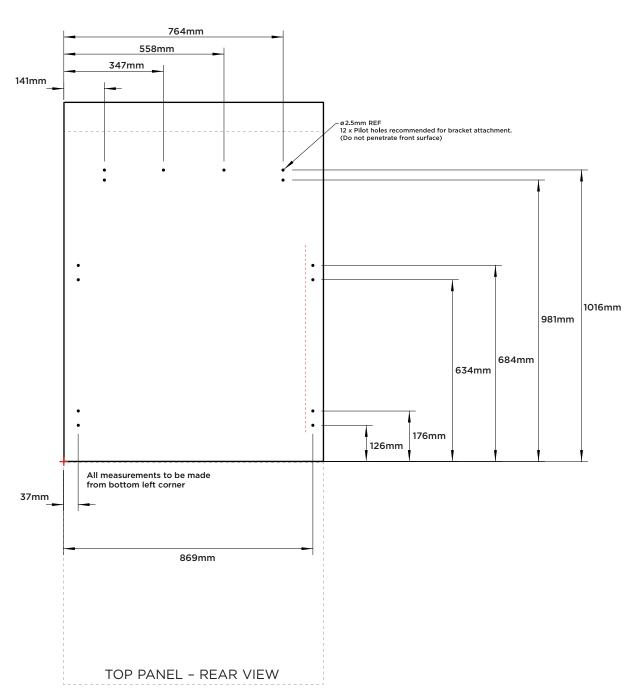
- * Removable top trim allows installation into 2032mm or 2134mm H cavity. Ensure top door panel corresponds to cavity height.
- ** Product is supplied with 102mm H stainless steel toekick, alternatively a custom toekick can be manufactured and fitted by cabinetmaker at either 102 or 152mm height. The bottom grille can be reduced to allow for a higher toekick. Adjust the height of the bottom drawer accordingly.
- *** Includes weight of handle.

Custom door panels/toekick to be manufactured and fitted by cabinetmaker.

Door handle kit is available as an optional accessory.

INDICATES CAVITY CLEARANCES -----

DATE: 12.08.2017



CUSTOM PANEL PREPARATION 914mm ActiveSmart Built-In Fridge

Model no:

RS9120WRJ1 RS9120WLJ1

Note: Left hand hinge model is a mirrored version of image shown

Custom Panel Preparation

Dimensions are shown in Metric (mm)

Dimensions apply for the preparation and installation of custom panels

Custom panels are for non-Ice & Water models only

Handle

Ensure handle is mounted 65mm from edge of panel to the center - this will avoid interference with brackets (refer red dash line)

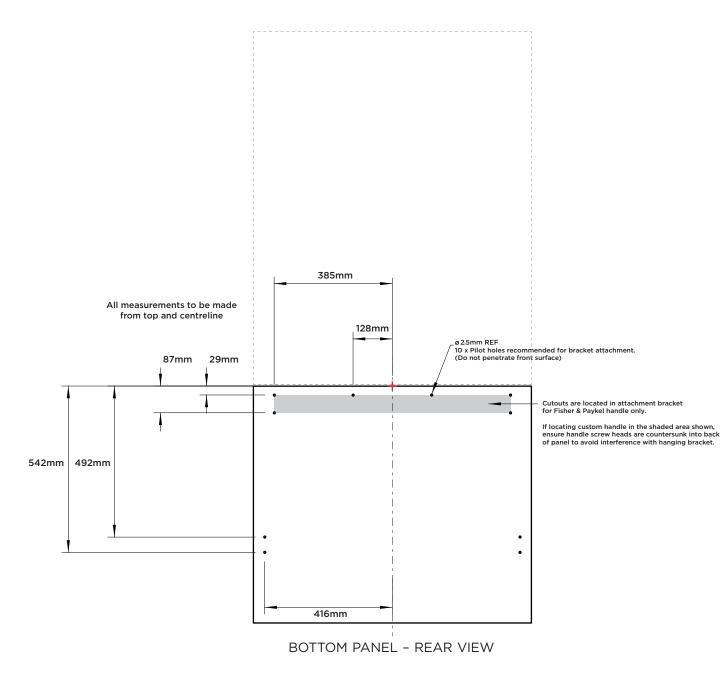
Dwg & Dxf Files

Dwg and Dxf files of the panel preparation are available within the download folder for this product and can be found on

http://thekitchentools.fisherpaykel.com

INDICATES MINIMUM HANDLE CLEARANCE FROM EDGE -----

DATE: 12.08.2017



CUSTOM PANEL PREPARATION 914mm ActiveSmart Built-In Fridge

Model no:

RS9120WRJ1 RS9120WLJ1

Custom Panel Preparation

Dimensions are shown in Metric (mm)

Dimensions apply for the preparation and installation of custom panels

Custom panels are for non-ice & Water models only

Handles

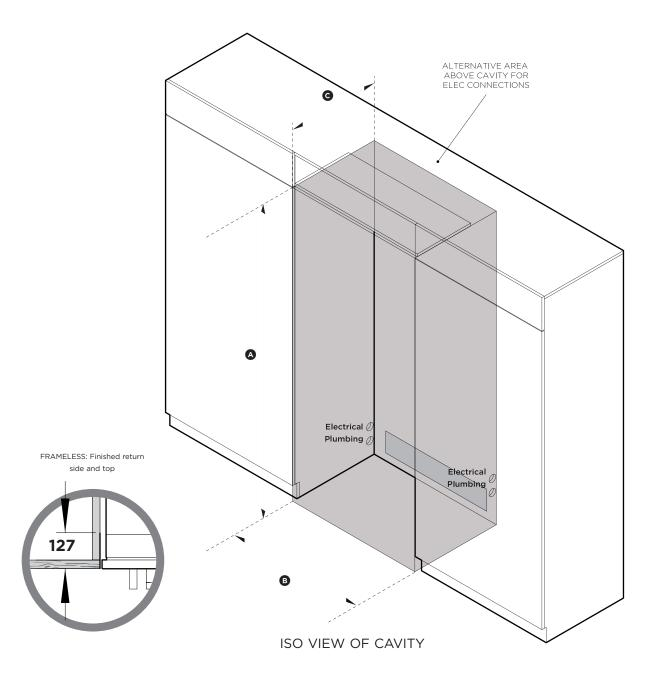
Ensure handle screw heads are countersunk into back of panel to avoid interfering with hanging bracket

Dwg & Dxf Files

Dwg and Dxf files of the panel preparation are available within the download folder for this product and can be found on

http://thekitchentools.fisherpaykel.com

DATE: 12.08.2017



CAVITY PREPARATION - FRAMELESS 914mm ActiveSmart Built-In Fridge

Model no:

RS9120WRU1 (with Stainless Steel Door panels PART NO. RD9120WRU)
RS9120WRJ1 (with Stainless Steel Door panels PART NO. RD9120WR)
RS9120WLJ1 (with Stainless Steel Door panels PART NO. RD9120WL)

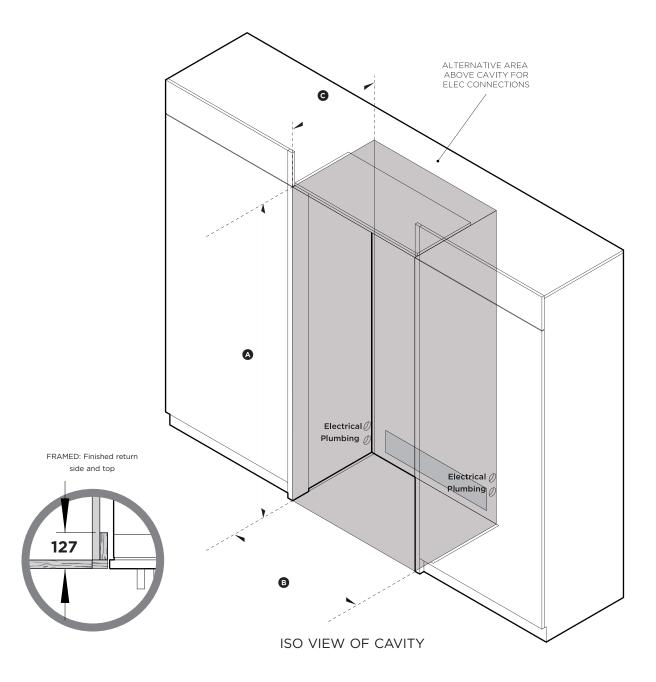
| Cavity Dimensions | mm |
|---|---------------------|
| Overall height of cavity (stainless steel panels) Overall height of cavity* (custom panels) | 2134 2032 / 2134 |
| Overall width of cavity | 914 |
| © Overall minimum depth of cavity | 635 |

| Specifications | |
|----------------|--|
| Electrical | |
| Supply | 230 VAC, 50 Hz |
| Service | 10 amp circuit |
| Plumbing | |
| Supply | stainless steel braided hose supplied |
| Pressure | min 22 psi (150 kPa) max 120 psi (827 kPa) @ 20°C |

NOTE: Electrical connection can be located an adjacent cabinet to either side of the fridge or above the fridge cavity.

* Ensure custom panel height corresponds to cavity height. Supplied top trim enables cavity height to be either 2032mm or 2134mm.

DATE: 12.08.2017



CAVITY PREPARATION - FRAMED 914mm ActiveSmart Built-In Fridge

Model no:

RS9120WRU1 (with Stainless Steel Door panels PART NO. RD9120WRU)
RS9120WRJ1 (with Stainless Steel Door panels PART NO. RD9120WR)
RS9120WLJ1 (with Stainless Steel Door panels PART NO. RD9120WL)

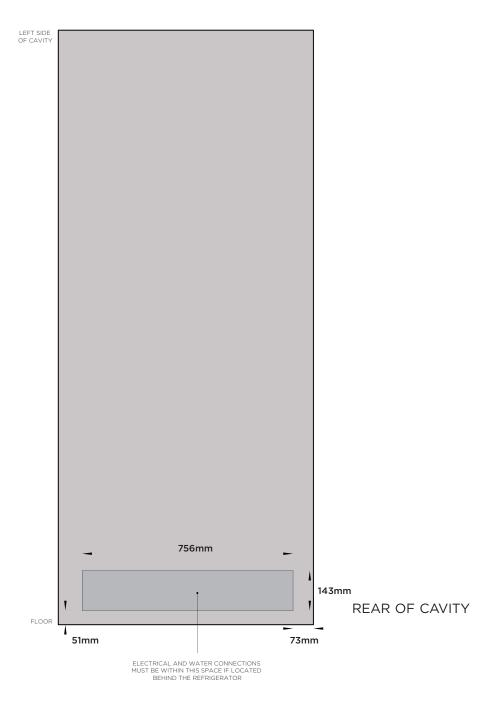
| Cavity Dimensions | mm |
|---|---------------------|
| Overall height of cavity (stainless steel panels) Overall height of cavity* (custom panels) | 2134 2032 / 2134 |
| Overall width of cavity | 914 |
| © Overall minimum depth of cavity | 635 |

| Specifications | |
|----------------|--|
| Electrical | |
| Supply | 230 VAC, 50 Hz |
| Service | 10 amp circuit |
| Plumbing | |
| Supply | stainless steel braided hose supplied |
| Pressure | min 22 psi (150 kPa) max 120 psi (827 kPa) @ 20°C |

NOTE: Electrical connection can be located an adjacent cabinet to either side of the fridge or above the fridge cavity.

DATE: 12.08.2017

^{*} Ensure custom panel height corresponds to cavity height. Supplied top trim enables cavity height to be either 2032mm or 2134mm.



CAVITY PREPARATION 914mm ActiveSmart Built-In Fridge

Model no:

RS9120WRU1 (with Stainless Steel Door panels PART NO. RD9120WRU)
RS9120WRJ1 (with Stainless Steel Door panels PART NO. RD9120WR)
RS9120WLJ1 (with Stainless Steel Door panels PART NO. RD9120WL)

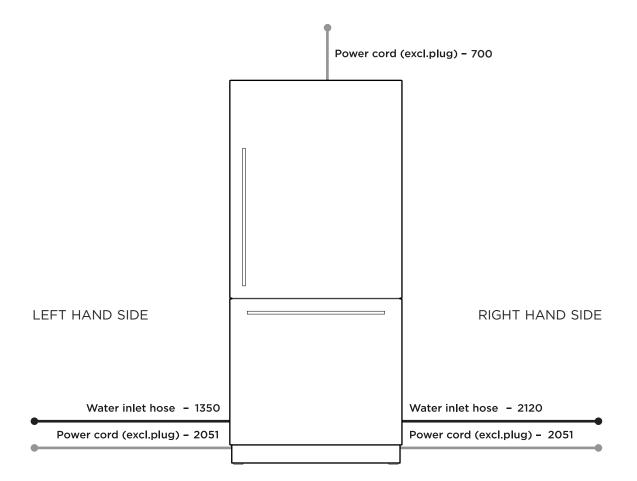
| Cavity Dimensions | mm |
|---|---------------------|
| Overall height of cavity (stainless steel panels) Overall height of cavity* (custom panels) | 2134 2032 / 2134 |
| Overall width of cavity | 914 |
| © Overall minimum depth of cavity | 635 |

| Specifications | |
|----------------|--|
| Electrical | |
| Supply | 230 VAC, 50 Hz |
| Service | 10 amp circuit |
| Plumbing | |
| Supply | stainless steel braided hose supplied |
| Pressure | min 22 psi (150 kPa) max 120 psi (827 kPa) @ 20°C |

NOTE: Electrical connection can be located an adjacent cabinet to either side of the fridge or above the fridge cavity.

DATE: 12.08.2017

^{*} Ensure custom panel height corresponds to cavity height. Supplied top trim enables cavity height to be either 2032mm or 2134mm.



MAX DISTANCE OF HOSE AND CORD 914mm ActiveSmart Built-In Fridge

Model no:

RS9120WRU1 (with Stainless Steel Door panels PART NO. RD9120WRU)

RS9120WRJ1 (with Stainless Steel Door panels PART NO. RD9120WR)

RS9120WLJ1 (with Stainless Steel Door panels PART NO. RD9120WL)

DATE: 12.08.2017

IMPORTANT NOTE: The product dimensions and specifications apply at the date of issue. Under our policy of continuous product improvement, these dimensions and specifications may change at any time. Dimensions may vary by ±2mm.

Please read the installation manual for detailed information

on installing the product or visit fisherpaykel.com.

FISHER & PAYKEL