48" PROFESSIONAL RANGES & BACKGUARDS

RHV3-484, RDV3-485GD, RDV3-488, BGRV2-1248, BGRV2-3048, BGRV3-3048H models

PLANNING GUIDE

CONTENTS

48" Professional Range	PA	PAGE	
RHV3-484, RDV3-485GD, RDV3-488	in	mn	
Key Design Decisions	5	20	
Ventilation Requirements	6	21	
48" Professional Range RHV3-484-N, RHV3-484-L			
Product & Cavity Dimensions	7	22	
Clearance Dimensions	8	_23	
Cavity Preparation	9	24	
Product & Cavity Dimensions	10	25	
Clearance Dimensions	11		
Cavity Preparation	12	26	
48″ Professional Range RDV3-488-N, RDV3-488-L			
-		27	
RDV3-488-N, RDV3-488-L		27	
RDV3-488-N, RDV3-488-L Product & Cavity Dimensions		26 27 28 28 29 30	

CONTENTS (continued)

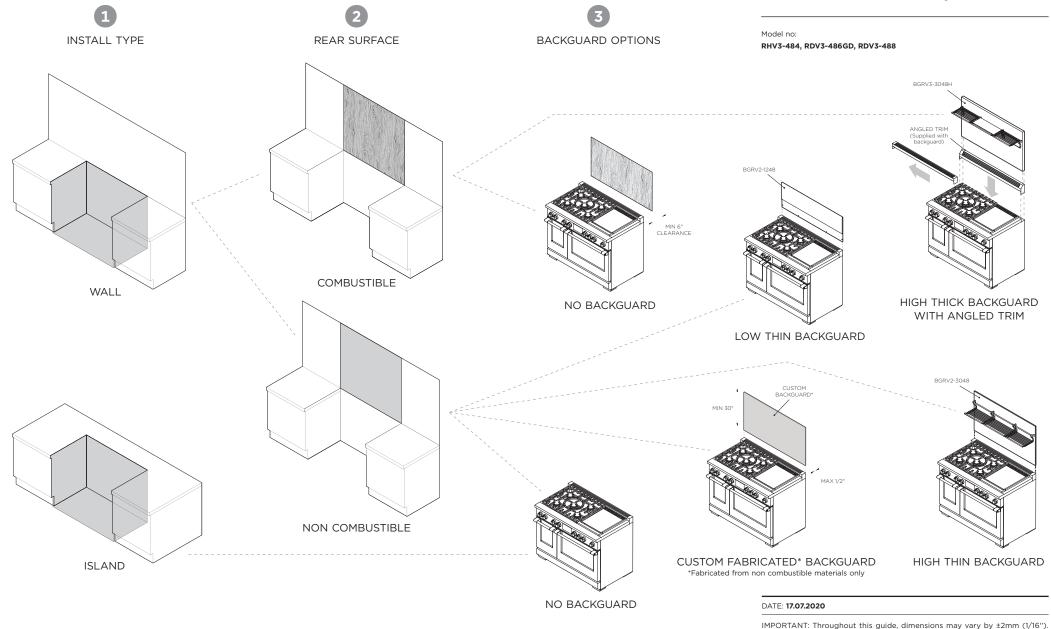
-

48" Professional Range Backguard BGRV2-1248		PAGE	
Product Dimensions		16	31
48" Professional Range Backguard BGRV2-3048			
Product Dimensions		17	32
48" Professional Range Backguard BGRV3-3048H			
Product Dimensions		18	33



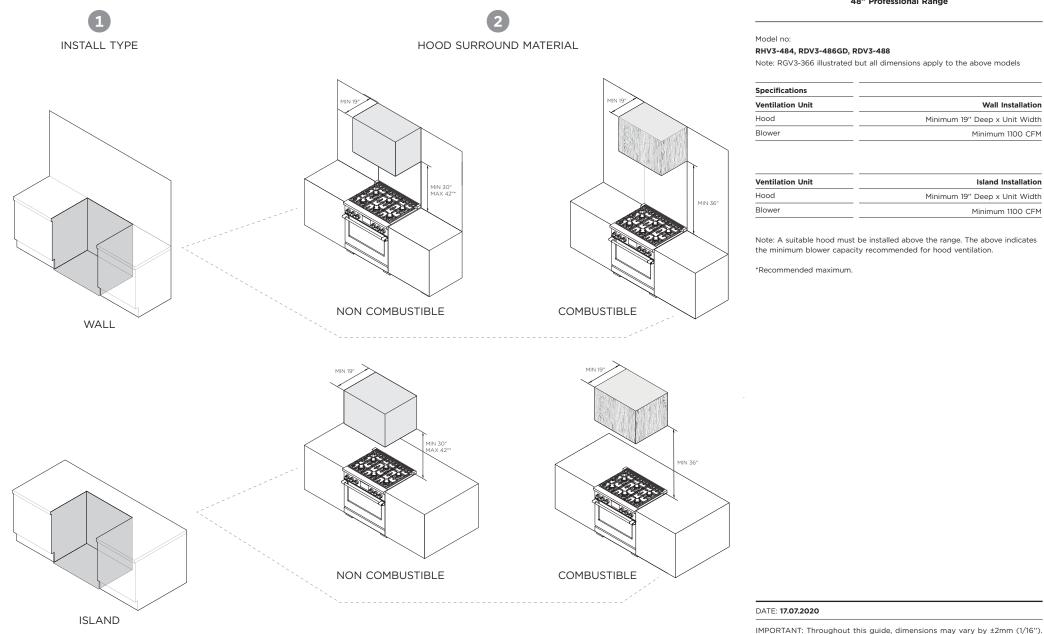
KEY DESIGN DECISIONS

48" Professional Range



VENTILATION REQUIREMENTS

48" Professional Range



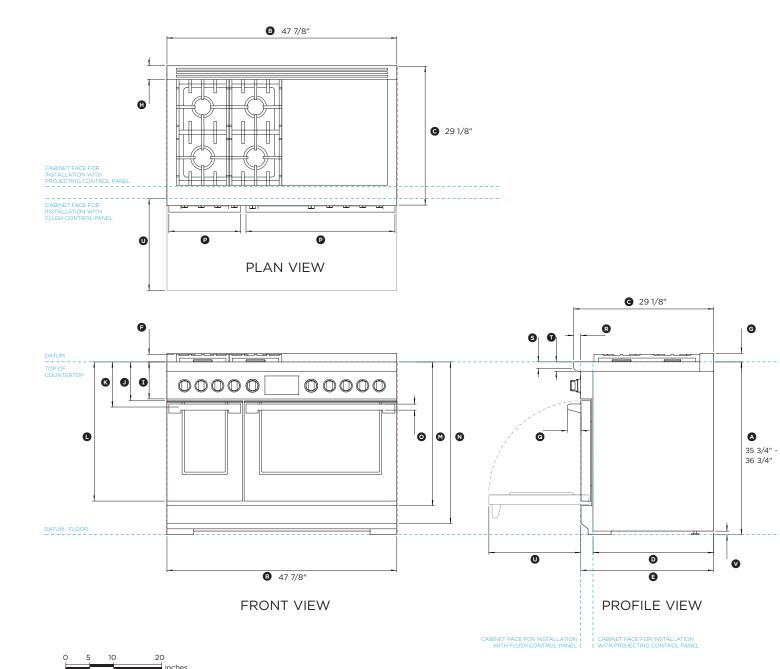
Read the installation guide for detailed information on installing the product. For full installation instructions and specifications visit fisherpaykel.com

PRODUCT & CAVITY DIMENSIONS 48" Professional Range - Dual Fuel/Induction

in

35 3/4"

36 3/4"



(A) Height of range (from floor to cooktop, excluding grates and min 35 3/4" rear trim) max 36 3/4" B Overall width of range 47 7/8" © Overall depth of range (excluding handle and dials) 29 1/8" Depth from rear of chassis to cabinetry face - projecting 25 3/8" © Depth from rear of chassis to cabinetry face - flush 27 11/16" (F) Height from countertop to top of pan supports 1 9/16" (i) Height of rear trim 1 3/4" (ii) Depth of rear trim 2 7/8" Height from countertop to bottom of control panel 7 3/4" ④ Height from countertop to top of door 8 1/8" (k) Height from countertop to centre of handle 9 7/16" (L) Height from countertop to bottom of door 29″ (9) Height from countertop to top of lower panel 29 15/16" N Height from countertop to bottom of lower panel 33 5/8" O Thickness of handle (not including standoffs) 1 1/4" P Width of handle (including standoffs) - right 31″ - left 14 15/16" Output of handle (measured from front of door) 2 7/8" ® Depth of front of cooktop to control panel 1 7/16" (§) Height of cooktop front face 1 3/8" T Height from top of cooktop to control panel 2″ Depth of open door to cabinetry face - flush 19 1/8" min 1/2" Ø Adjustable feet height max 1 1/2" **Cavity Dimensions** mm Overall width of cavity min 48" Overall depth of cavity for projecting control panel max 25 3/8" Overall depth of cavity for flush control panel max 27 11/16"

IMPORTANT NOTE: For full installation and clearance details please refer to our installation manual.

INDICATES PRODUCT DATUM --

Maximum height of from floor to countertop

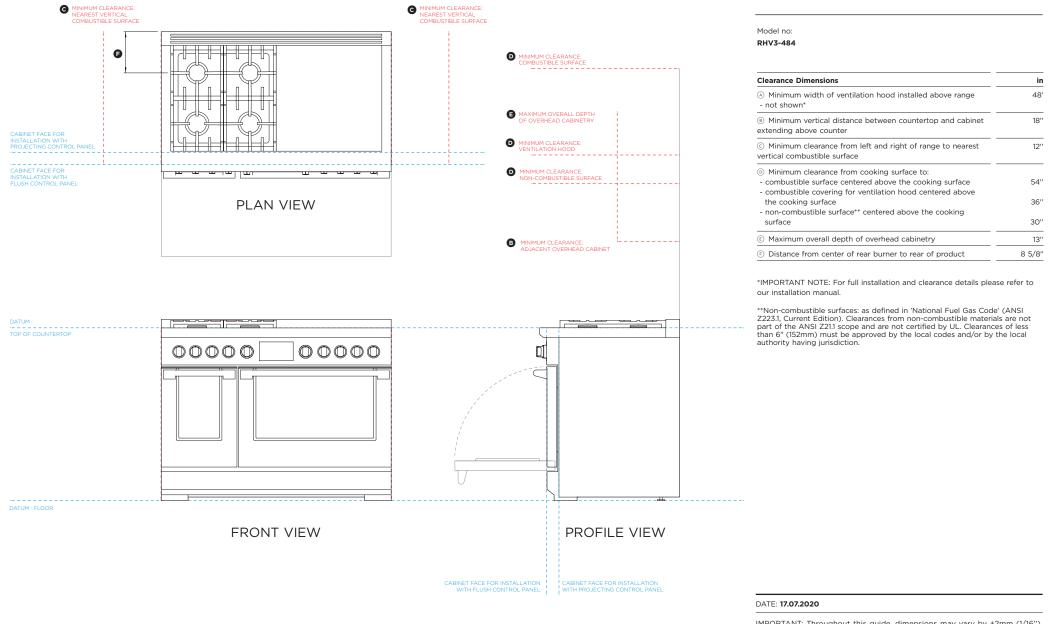
DATE: 17.07.2020

Model no: RHV3-484

Product Dimensions

CLEARANCE DIMENSIONS

48" Professional Range - Dual Fuel/Induction



5 10

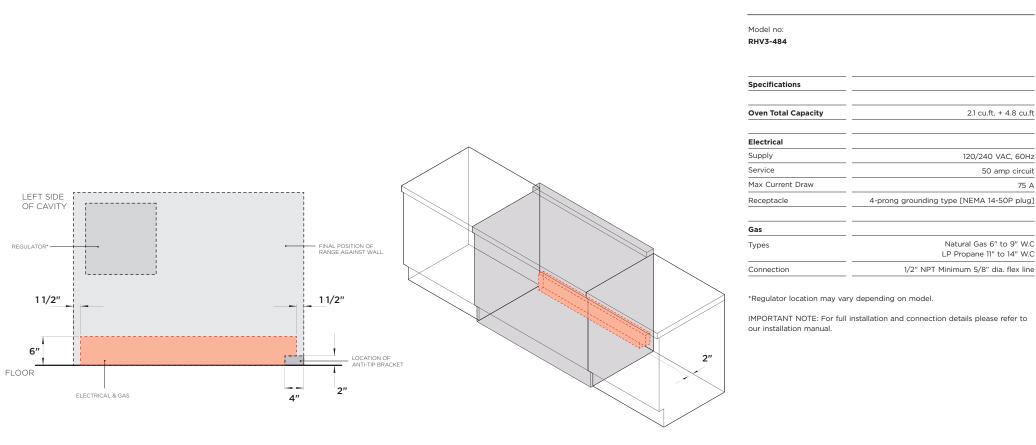
20

inches

CAVITY PREPARATION

48" Professional Range - Dual Fuel/Induction

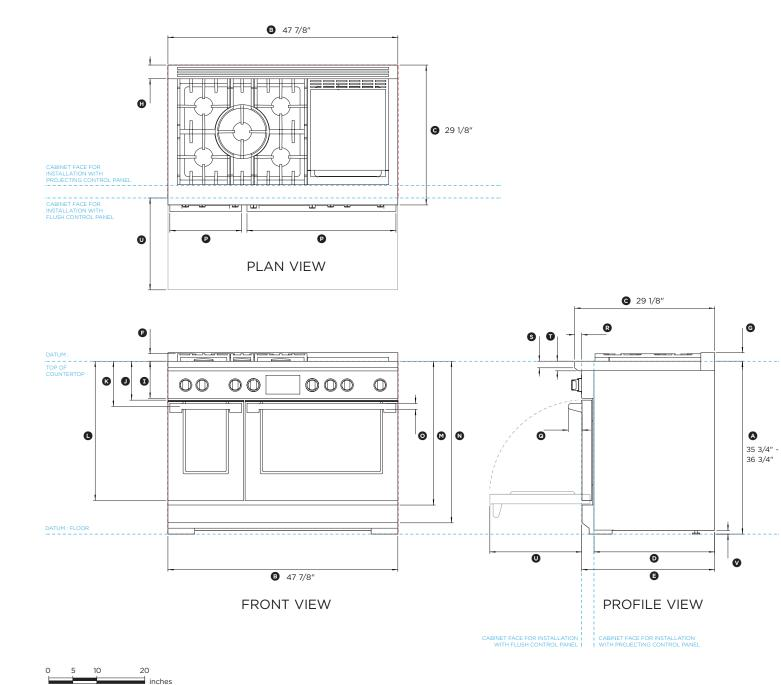
75 A



REAR OF CAVITY

DATE: 17.07.2020

PRODUCT & CAVITY DIMENSIONS 48" Professional Range - Dual Fuel



Product Dimensions in (A) Height of range (from floor to cooktop, excluding grates and min 35 3/4" rear trim) max 36 3/4" Overall width of range
 47 7/8" © Overall depth of range (excluding handle and dials) 29 1/8" Depth from rear of chassis to cabinetry face - projecting 25 3/8" © Depth from rear of chassis to cabinetry face - flush 27 11/16" (F) Height from countertop to top of pan supports 1 9/16" Height of rear trim 1 3/4" (ii) Depth of rear trim 2 7/8" Height from countertop to bottom of control panel 7 3/4" ④ Height from countertop to top of door 8 1/8" (k) Height from countertop to centre of handle 9 7/16" () Height from countertop to bottom of door 29″ (9) Height from countertop to top of lower panel 29 15/16" N Height from countertop to bottom of lower panel 33 5/8" O Thickness of handle (not including standoffs) 1 1/4" Width of handle (including standoffs) - right
 including standoffs
 in 31″ 14 15/16" - left Output of handle (measured from front of door) 2 7/8" ® Depth of front of cooktop to control panel 1 7/16" (§) Height of cooktop front face 1 3/8" T Height from top of cooktop to control panel 2″ Depth of open door to cabinetry face - flush 19 1/8" min 1/2" ③ Adjustable feet height max 1 1/2" **Cavity Dimensions** mm Overall width of cavity min 48" Overall depth of cavity for projecting control panel max 25 3/8" Overall depth of cavity for flush control panel max 27 11/16" Overall height of cavity 35 3/4" 36 3/4"

IMPORTANT NOTE: For full installation and clearance details please refer to our installation manual.

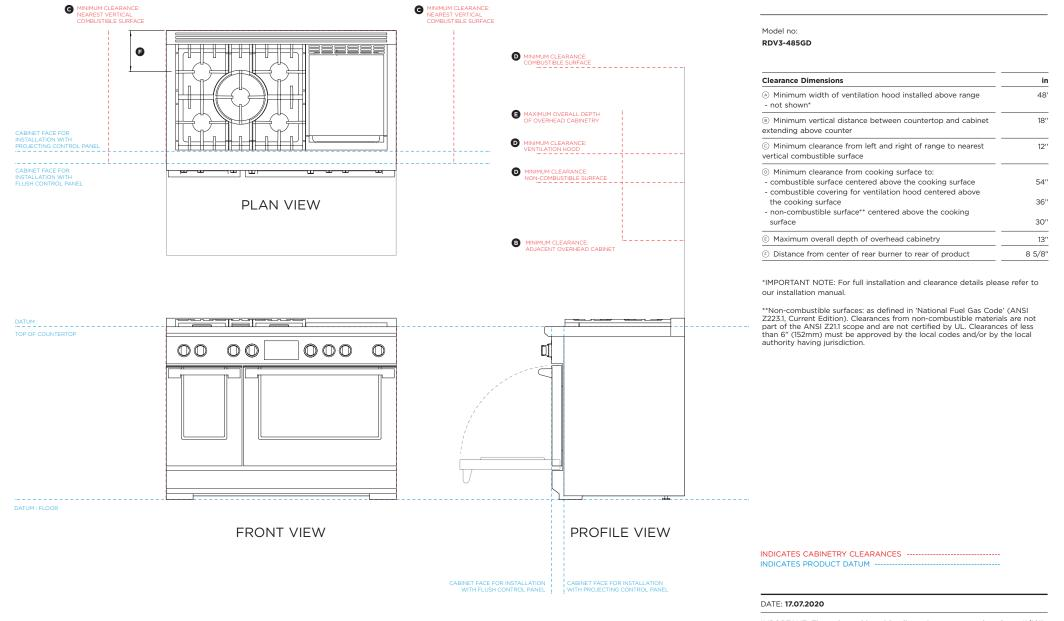
INDICATES PRODUCT DATUM ---

DATE: 17.07.2020

Model no: RDV3-485GD

CLEARANCE DIMENSIONS

48" Professional Range - Dual Fuel



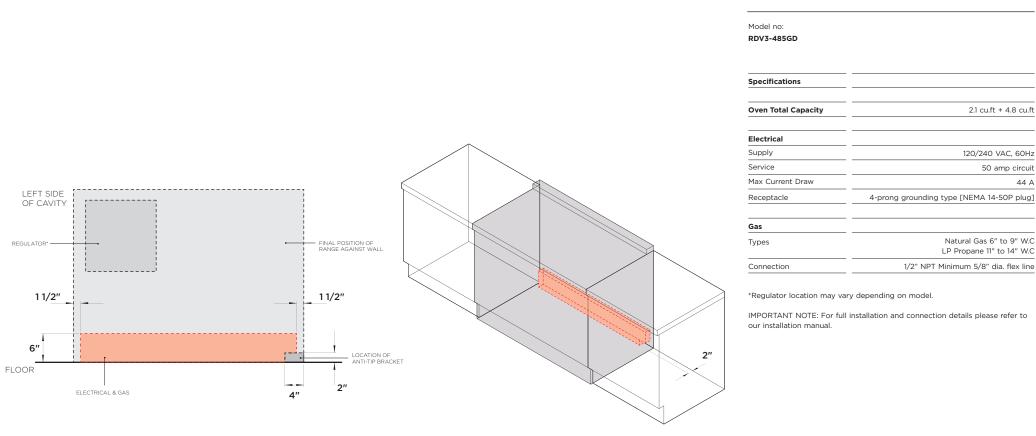
0 5 10 20

CAVITY PREPARATION

48" Professional Range - Dual Fuel

50 amp circuit

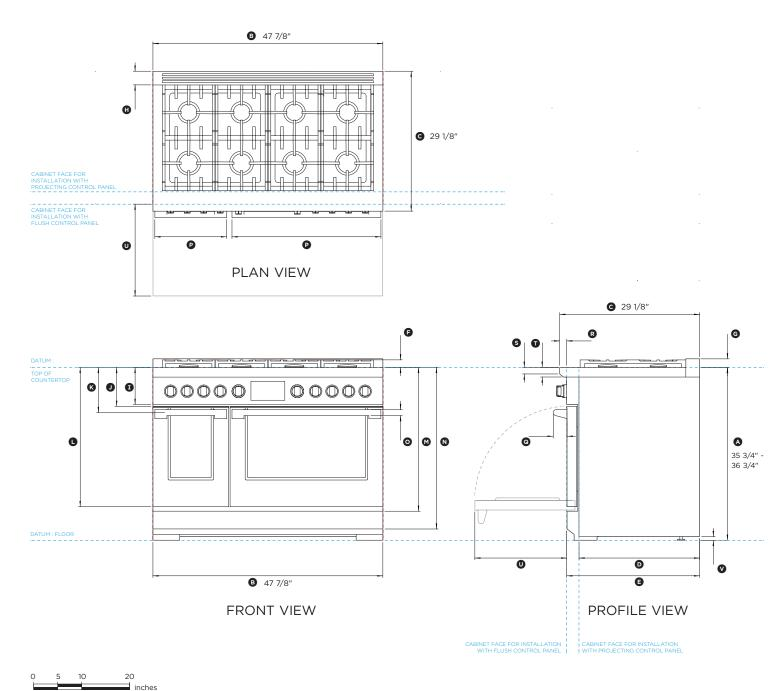
44 A



REAR OF CAVITY

DATE: 17.07.2020

PRODUCT & CAVITY DIMENSIONS 48" Professional Range - Dual Fuel



Model no: **RDV3-488**

Product Dimensions	in
A Height of range (from floor to cooktop, excluding grates and rear trim)	min 35 3/4" max 36 3/4"
Overall width of range	47 7/8"
© Overall depth of range (excluding handle and dials)	29 1/8"
Depth from rear of chassis to cabinetry face - projecting	25 3/8"
Depth from rear of chassis to cabinetry face - flush	27 11/16"
F Height from countertop to top of pan supports	1 9/16″
6 Height of rear trim	1 3/4"
Depth of rear trim	2 7/8"
 Height from countertop to bottom of control panel 	7 3/4"
 Height from countertop to top of door 	8 1/8"
Height from countertop to centre of handle A second s	9 7/16"
Height from countertop to bottom of door	29"
Height from countertop to top of lower panel	29 15/16"
8 Height from countertop to bottom of lower panel	33 5/8"
 Thickness of handle (not including standoffs) 	1 1/4"
 Width of handle (including standoffs) - right left 	31″ 14 15/16″
③ Depth of handle (measured from front of door)	2 7/8"
® Depth of front of cooktop to control panel	1 7/16"
Iteight of cooktop front face	1 3/8″
 Height from top of cooktop to control panel 	2"
 Depth of open door to cabinetry face - flush 	19 1/8"
Ø Adjustable feet height	min 1/2" max 1 1/2"
Cavity Dimensions	mm
Overall width of cavity	min 48'
Overall depth of cavity for projecting control panel	max 25 3/8'
Overall depth of cavity for flush control panel	max 27 11/16′
Overall height of cavity	35 3/4' 36 3/4'

IMPORTANT NOTE: For full installation and clearance details please refer to our installation manual.

INDICATES PRODUCT DATUM ----

DATE: 17.07.2020

in

48'

18''

12''

54''

36″

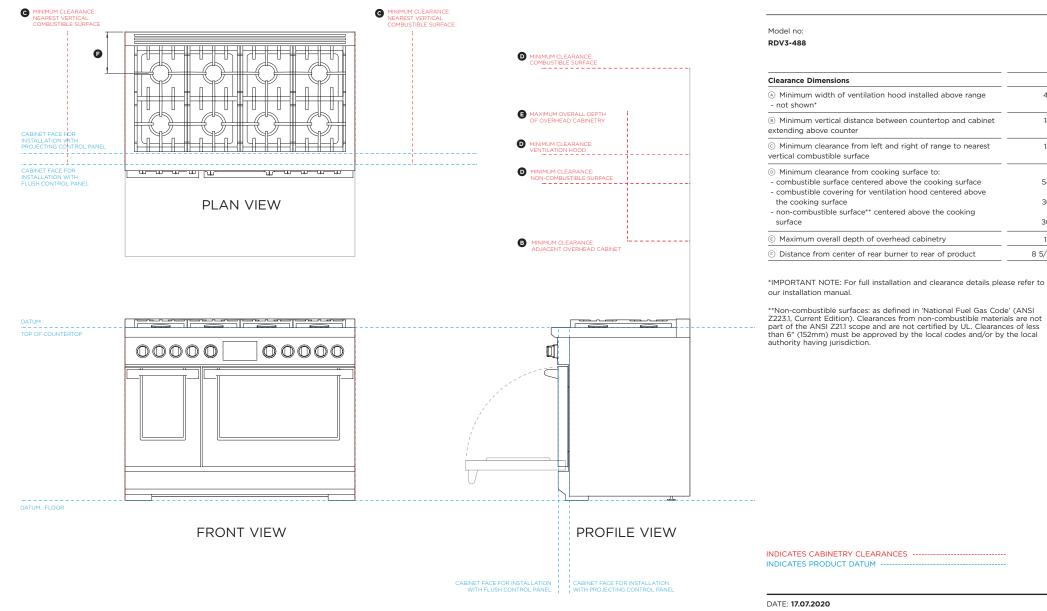
30″

13''

8 5/8"

CLEARANCE DIMENSIONS

48" Professional Range - Dual Fuel



20

inches

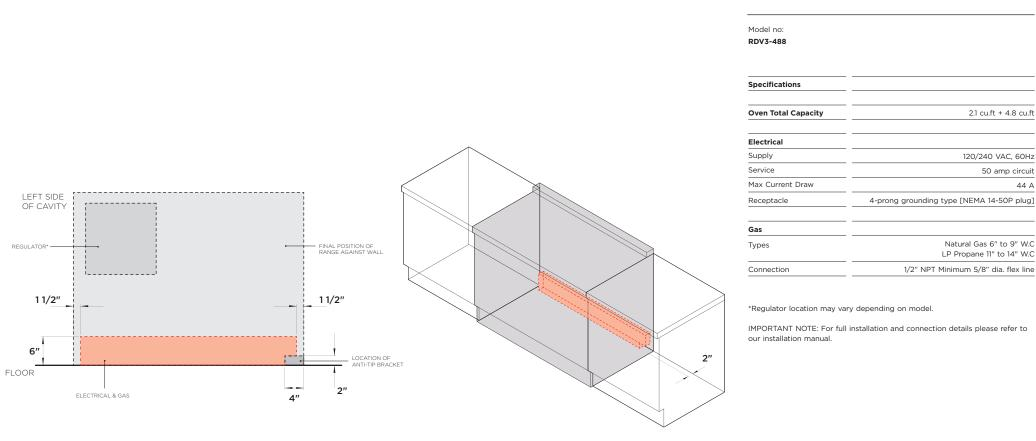
0

5 10

CAVITY PREPARATION

48" Professional Range - Dual Fuel


44 A



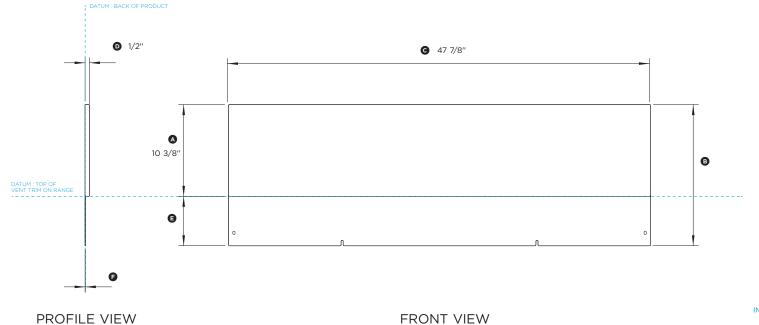
REAR OF CAVITY

DATE: 17.07.2020

PRODUCT DIMENSIONS 48" Professional Range Backguard



PLAN VIEW



10

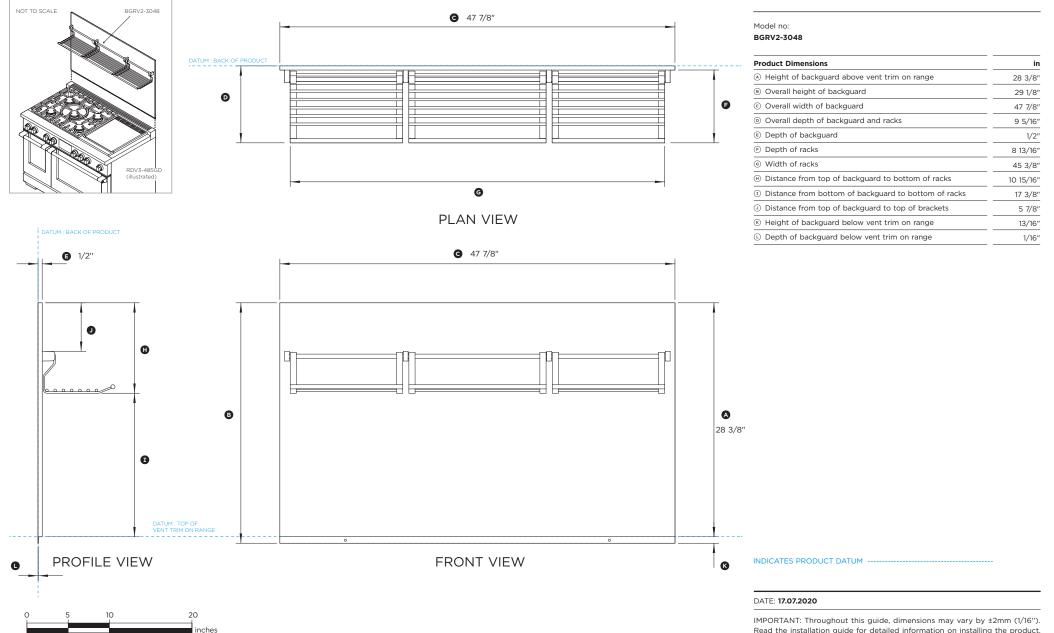
20

nches

INDICATES PRODUCT DATUM ------

DATE: 17.07.2020

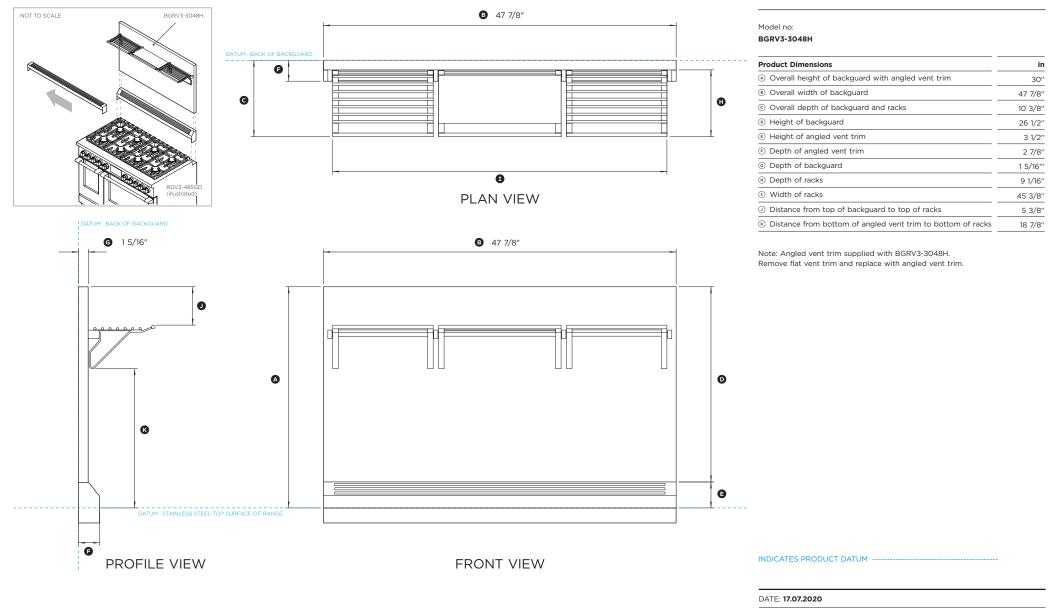
PRODUCT DIMENSIONS 48" Professional Range Backguard



Read the installation guide for detailed information on installing the product. For full installation instructions and specifications visit fisherpaykel.com

PRODUCT DIMENSIONS

48" Professional Range Backguard with Angled Vent Trim

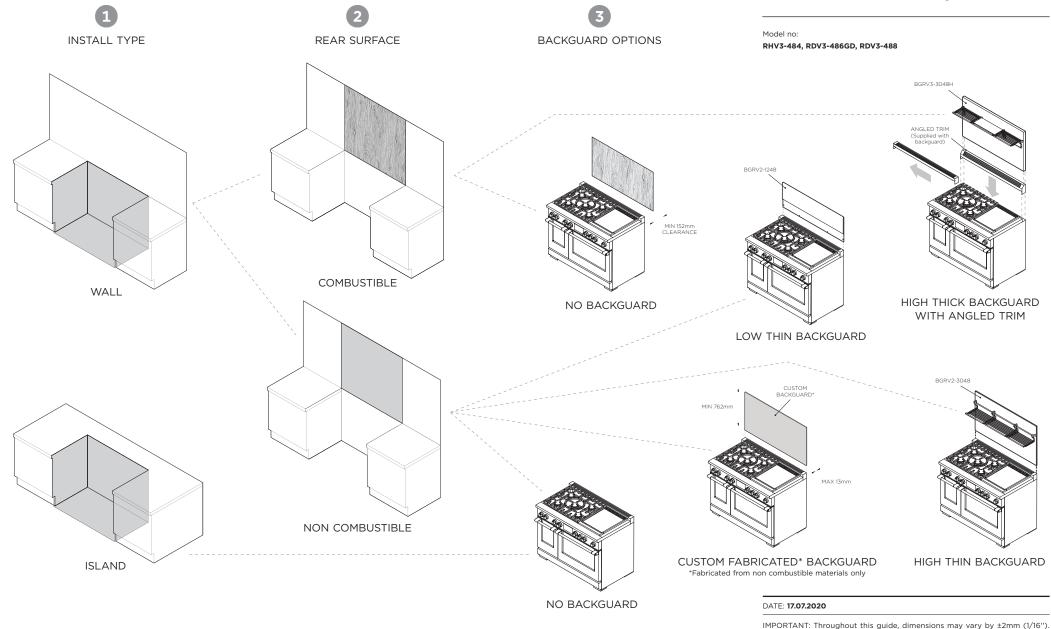






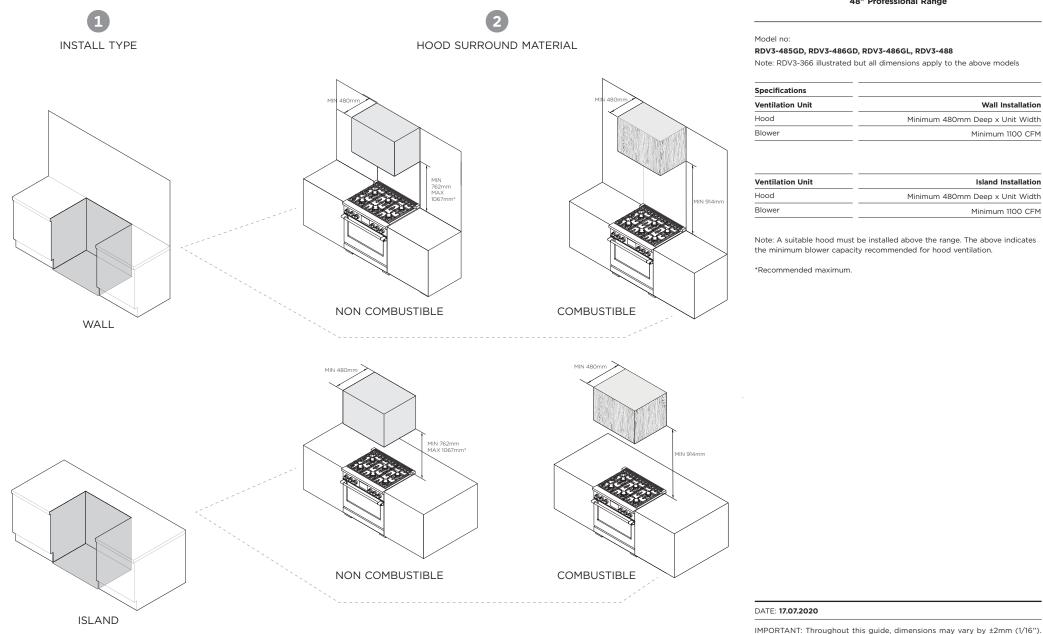
KEY DESIGN DECISIONS

48" Professional Range



VENTILATION REQUIREMENTS

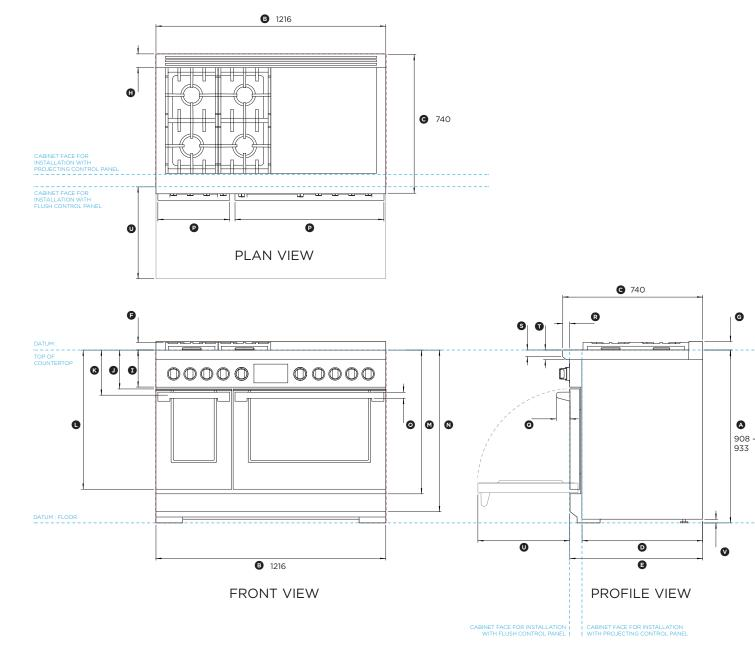
48" Professional Range



Read the installation guide for detailed information on installing the product. For full installation instructions and specifications visit fisherpaykel.com

PRODUCT & CAVITY DIMENSIONS 48" Professional Range - Dual Fuel/Induction

mm



(A) Height of range (from floor to cooktop, excluding grates and min 908 rear trim) max 933 B Overall width of range 1216 © Overall depth of range (excluding handle and dials) 740 Depth from rear of chassis to cabinetry face - projecting 644 © Depth from rear of chassis to cabinetry face - flush 703 (F) Height from countertop to top of pan supports 40 Height of rear trim 45 73 (ii) Depth of rear trim Height from countertop to bottom of control panel 196 ④ Height from countertop to top of door 206 (k) Height from countertop to centre of handle 239 (L) Height from countertop to bottom of door 737 (9) Height from countertop to top of lower panel 761 N Height from countertop to bottom of lower panel 855 Thickness of handle (not including standoffs) 32 P Width of handle (including standoffs) - right 788 - left 380 Output of handle (measured from front of door) 73 ® Depth of front of cooktop to control panel 37 (§) Height of cooktop front face 35 (7) Height from top of cooktop to control panel 51 () Depth of open door to cabinetry face - flush 486 ③ Adjustable feet height min 13 max 38 **Cavity Dimensions** mm Overall width of cavity min 1219 Overall depth of cavity for projecting control panel max 644 Overall depth of cavity for flush control panel max 703 Overall height of cavity 908 933

IMPORTANT NOTE: For full installation and clearance details please refer to our installation manual.

INDICATES PRODUCT DATUM ----

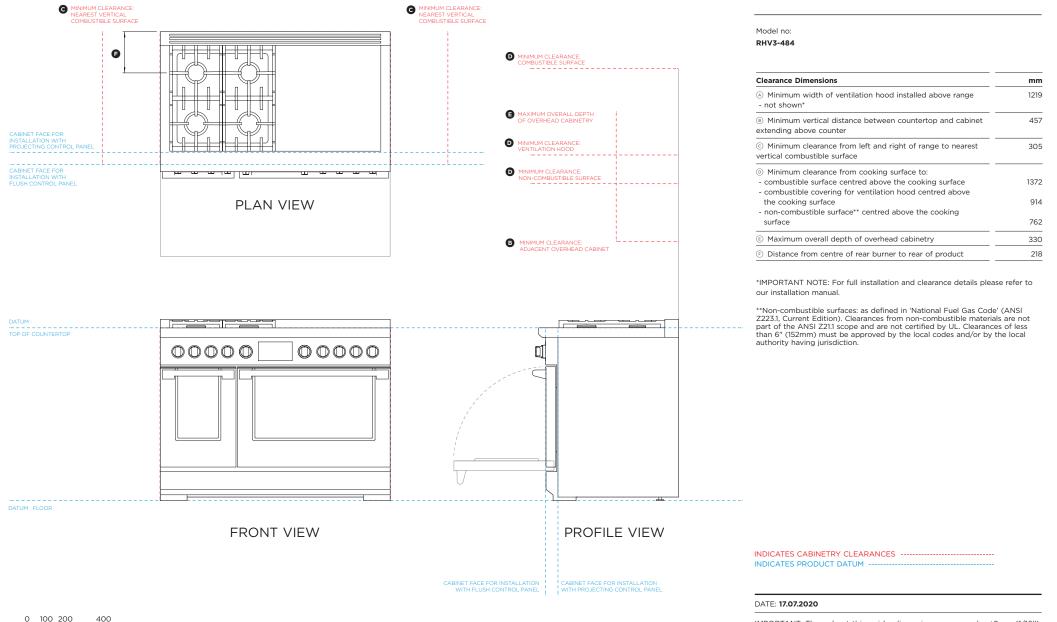
DATE: 17.07.2020

Model no: RHV3-484

Product Dimensions

CLEARANCE DIMENSIONS

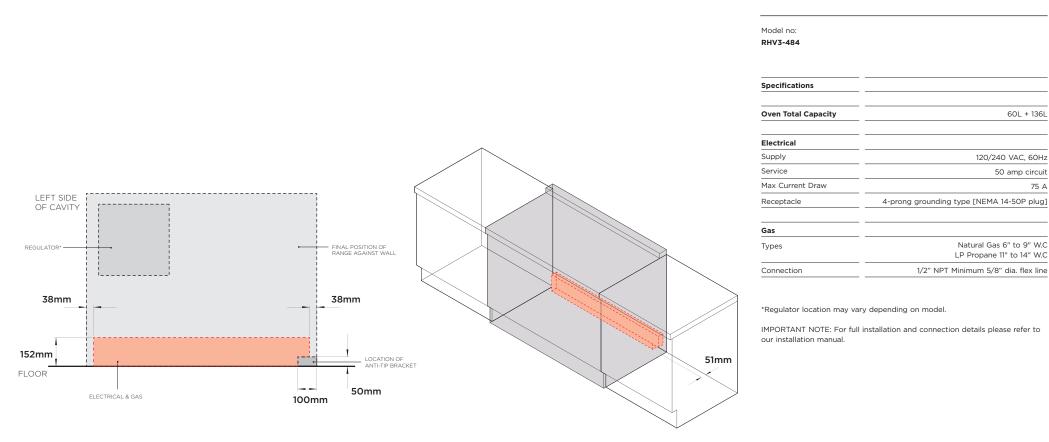
48" Professional Range - Dual Fuel/Induction



millimetres

CAVITY PREPARATION

48" Professional Range - Dual Fuel/Induction

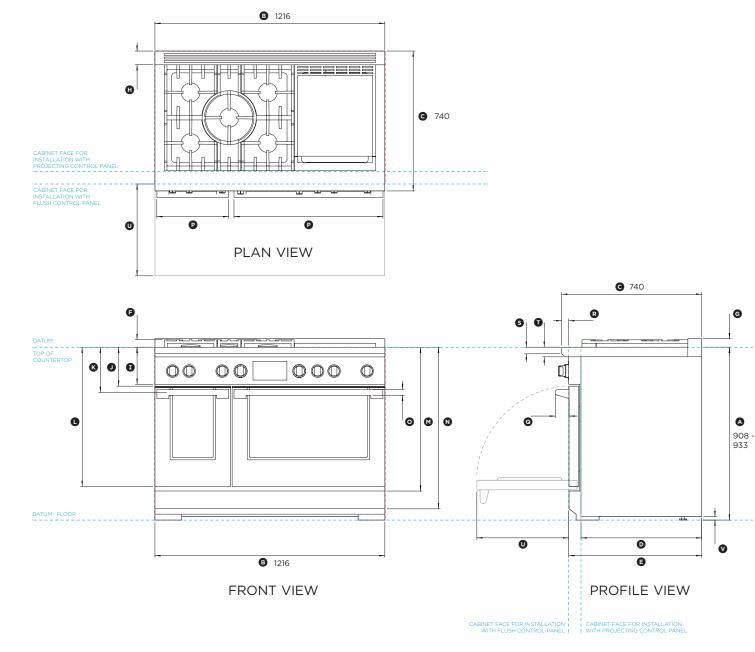


REAR OF CAVITY

DATE: 17.07.2020

PRODUCT & CAVITY DIMENSIONS 48" Professional Range - Dual Fuel

mm



Product Dimensions	mm
 A Height of range (from floor to cooktop, excluding grates and rear trim) 	min 908 max 933
Overall width of range	1216
© Overall depth of range (excluding handle and dials)	740
Depth from rear of chassis to cabinetry face - projecting	644
E Depth from rear of chassis to cabinetry face - flush	703
F Height from countertop to top of pan supports	40
⑥ Height of rear trim	45
Depth of rear trim	73
① Height from countertop to bottom of control panel	196
④ Height from countertop to top of door	206
® Height from countertop to centre of handle	239
Height from countertop to bottom of door	737
Height from countertop to top of lower panel	761
Height from countertop to bottom of lower panel	855
 Thickness of handle (not including standoffs) 	32
 Width of handle (including standoffs) - right left 	788 380
 Depth of handle (measured from front of door) 	73
B Depth of front of cooktop to control panel	37
 Iteight of cooktop front face 	35
① Height from top of cooktop to control panel	51
③ Depth of open door to cabinetry face - flush	486
Adjustable feet height	min 13 max 38
Cavity Dimensions	mm
Overall width of cavity	min 1219
Overall depth of cavity for projecting control panel	max 644
Overall depth of cavity for flush control panel	max 703
Overall height of cavity	908 933

IMPORTANT NOTE: For full installation and clearance details please refer to our installation manual.

INDICATES PRODUCT DATUM ------

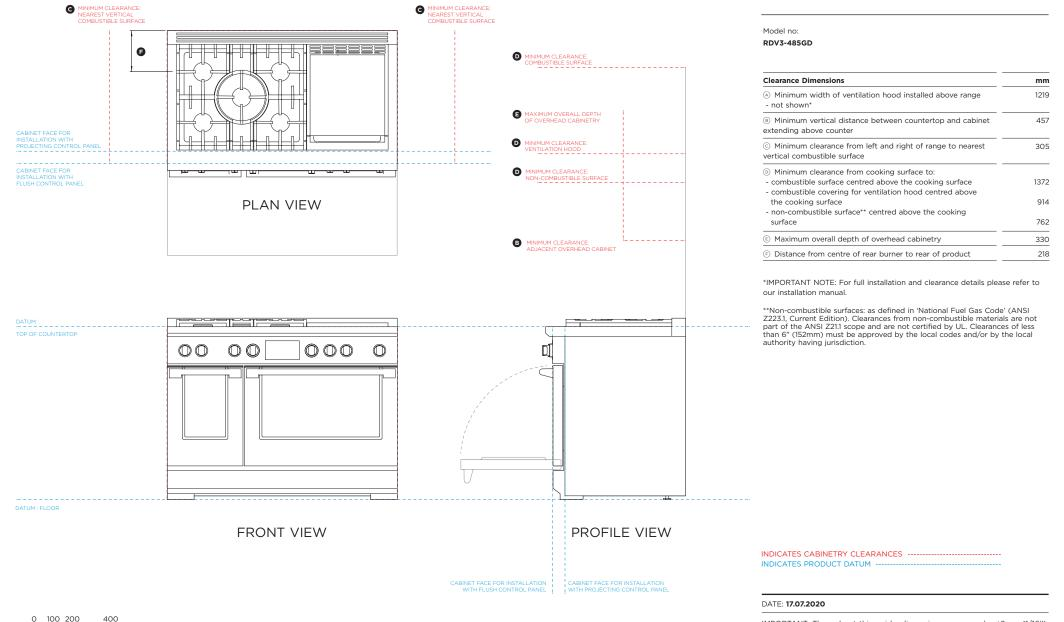
DATE: 17.07.2020

Model no: RDV3-485GD

Product Dimensions

CLEARANCE DIMENSIONS

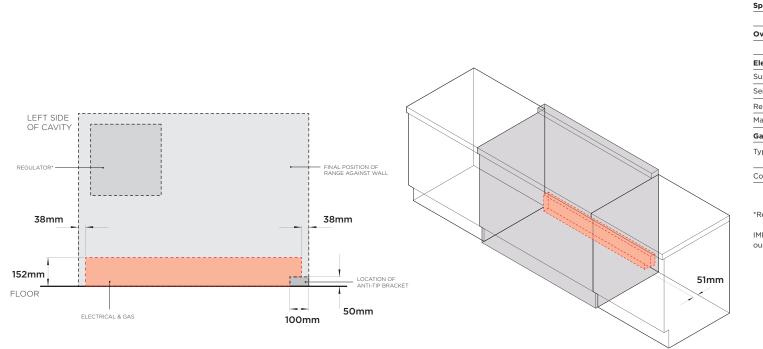
48" Professional Range - Dual Fuel



millimetres

CAVITY PREPARATION

48" Professional Range - Dual Fuel



REAR OF CAVITY

Model no: RDV3-485GD

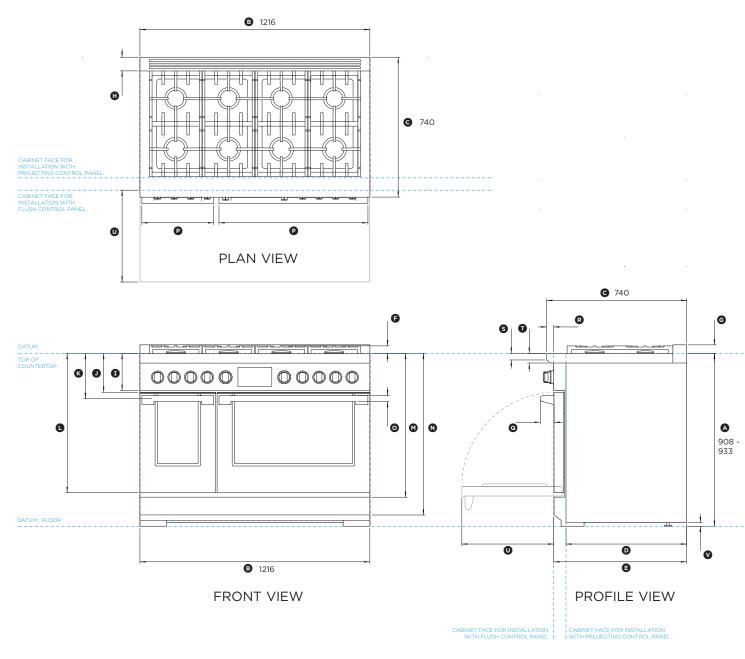
Specifications	
Oven Total Capacity	60L + 136L
Electrical	
Supply	120/240 VAC, 60Hz
Service	50 amp circuit
Receptacle	4-prong grounding type [NEMA 14-50P plug]
Max Current Draw	44 A
Gas	
Types	Natural Gas 6" to 9" W.C LP Propane 11" to 14" W.C
Connection	1/2" NPT Minimum 5/8" dia. flex line

*Regulator location may vary depending on model.

IMPORTANT NOTE: For full installation and connection details please refer to our installation manual.

DATE: 17.07.2020

PRODUCT & CAVITY DIMENSIONS 48" Professional Range - Dual Fuel



Model no: RDV3-488

Product Dimensions	mm
 Height of range (from floor to cooktop, excluding grates and rear trim) 	min 908 max 933
Overall width of range	1216
© Overall depth of range (excluding handle and dials)	740
Depth from rear of chassis to cabinetry face - projecting	644
© Depth from rear of chassis to cabinetry face - flush	703
F Height from countertop to top of pan supports	40
leight of rear trim	45
Depth of rear trim	73
 Height from countertop to bottom of control panel 	196
 Height from countertop to top of door 	206
Height from countertop to centre of handle	239
Height from countertop to bottom of door	737
Height from countertop to top of lower panel	761
N Height from countertop to bottom of lower panel	855
 Thickness of handle (not including standoffs) 	32
 Width of handle (including standoffs) - right left 	788 380
Depth of handle (measured from front of door)	73
B Depth of front of cooktop to control panel	37
Iteight of cooktop front face	35
① Height from top of cooktop to control panel	51
① Depth of open door to cabinetry face - flush	486
 Adjustable feet height 	min 13 max 38
Cavity Dimensions	mm
Overall width of cavity	min 1219
Overall depth of cavity for projecting control panel	max 644
Overall depth of cavity for flush control panel	max 703
Overall height of cavity	908 933

IMPORTANT NOTE: For full installation and clearance details please refer to our installation manual.

INDICATES PRODUCT DATUM ---

DATE: 17.07.2020

CLEARANCE DIMENSIONS

48" Professional Range - Dual Fuel

mm

1219

457

305

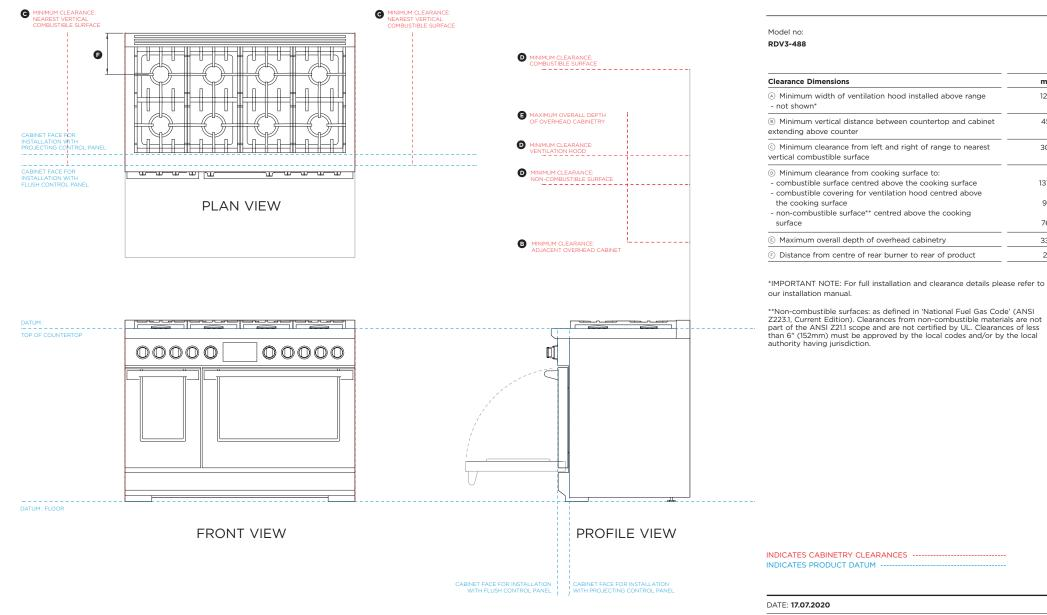
1372

914

762

330

218

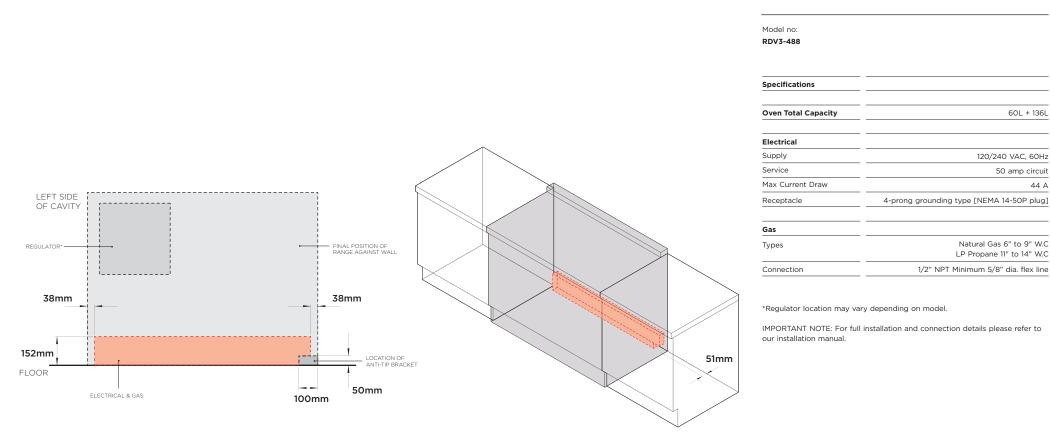


IMPORTANT: Throughout this guide, dimensions may vary by ±2mm (1/16"). Read the installation guide for detailed information on installing the product. For full installation instructions and specifications visit fisherpaykel.com

0 100 200 400 millimetres

CAVITY PREPARATION 48" Professional Range


44 A



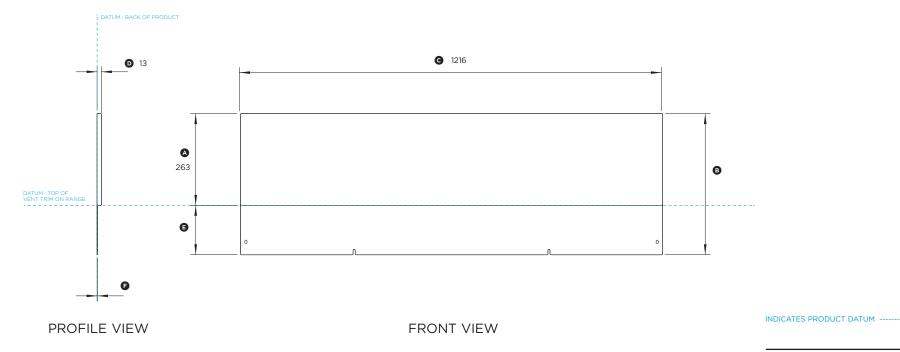
REAR OF CAVITY

DATE: 17.07.2020

PRODUCT DIMENSIONS 48" Professional Range Backguard







100

 \cap

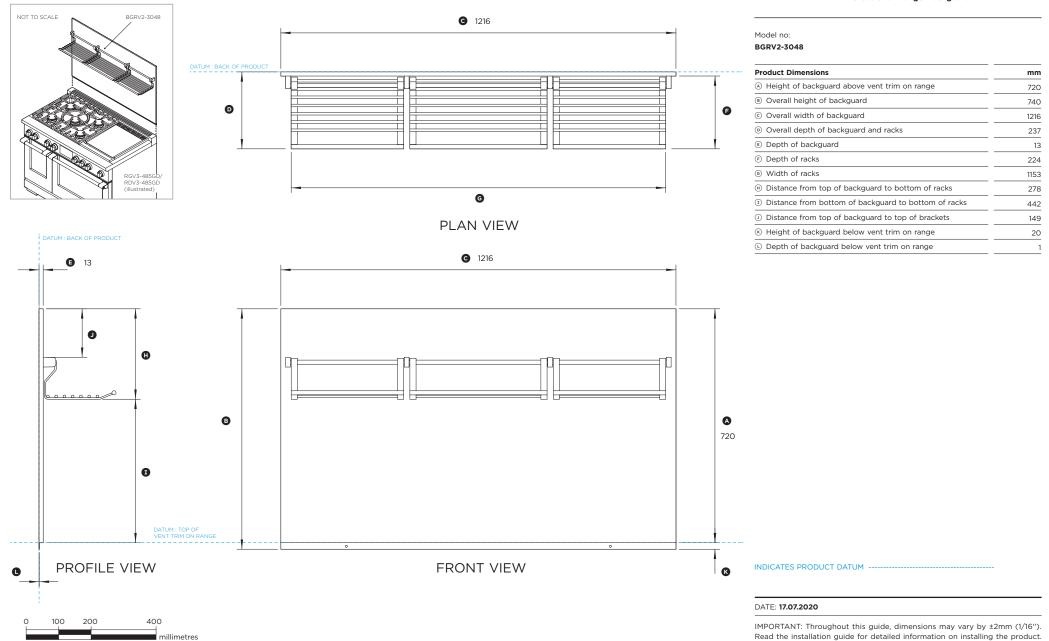
200

400

millimetres

DATE: 17.07.2020

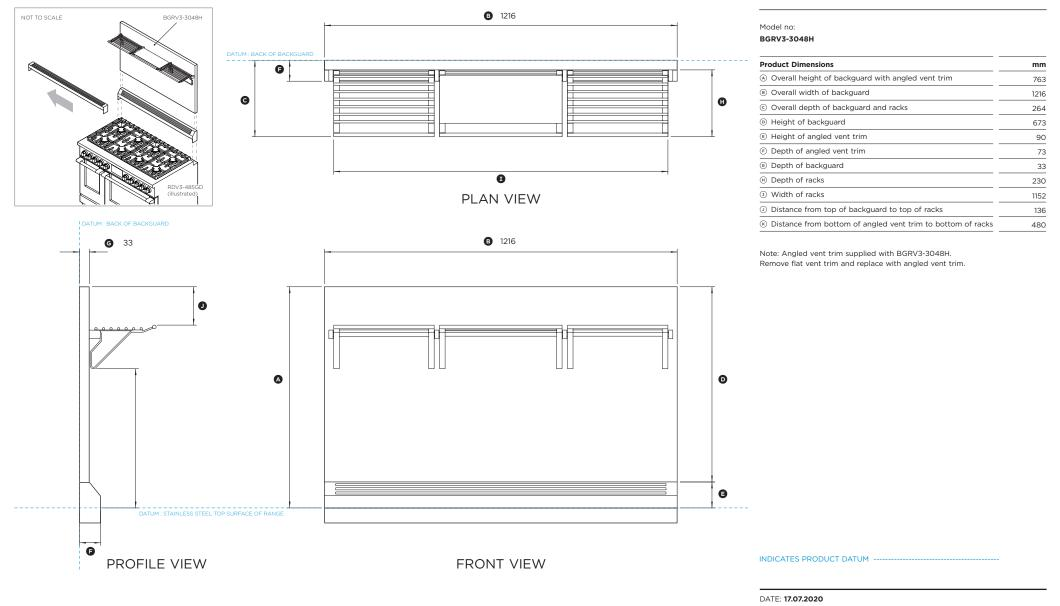
PRODUCT DIMENSIONS 48" Professional Range Backguard



Read the installation guide for detailed information on installing the product. For full installation instructions and specifications visit fisherpaykel.com

PRODUCT DIMENSIONS

48" Professional Range Backguard with Angled Vent Trim



0 100 200 400

IMPORTANT: The product dimensions and specifications apply at the date of issue. Under our policy of continuous product improvement, these dimensions and specifications may change at any time. Dimensions may vary by ±2mm (1/16"). Please read the installation guide for detailed information on installing the product or visit fisherpaykel.com.