

PLANNING GUIDE 457mm COLUMN FREEZER SINGLE PRODUCT INSTALL 10/10/2018 FISHER & PAYKEL

CONTENTS

457mm Integrated Column Freezer with Stainless Steel Door panels

Model Nos: Right Hinge Freezer RS4621FRJK1 Stainless Steel Door Panel RD4621R4D Handle AHD3-RD21 Stainless Steel Toekick Panel AKRS18041

Left Hinge Freezer RS4621FLJK1 Stainless Steel Door Panel RD4621L4D Handle AHD3-RD21 Stainless Steel Toekick Panel AKRS04610

	ķ
Product & Cavity Dimensions	
Door Opening & Clearance Dimensions	
Hinge Range of Movement	
Cavity Preparation	
Max Distance of Hose & Cord	
	. –

457mm Integrated Column Freezer for Custom Door panels

Model Nos: Right Hinge Freezer RS4621FRJK1 Left Hinge Freezer RS4621FLJK1

page

	page
Product & Cavity Dimensions	5
Door Opening & Clearance Dimensions	6
Hinge Range of Movement	7
Custom Panel Dimensions	8
Cavity Preparation	9
Custom Panel Preparation	11
Max Distance of Hose & Cord	12

Note: This guide shows specifications for right hinge models. For left hinge models, door related specifications are mirrored.

PRODUCT & CAVITY DIMENSIONS

457mm Integrated Column Freezer

B FRAMED G FLUSH WITH FRONT OF CABINETRY _ Ø PLAN VIEW Ø G A G r FRAMELESS 0 D A

O

Ø

B

FRONT VIEW

K

C

PROFILE VIEW

Model nos:

RS4621FRJK1

with Stainless Steel Door panel RD4621R4D, Handle AHD3-RD21 and Stainless Steel Toekick Panel AKRS04610

NOTE: Left hand hinge model is a mirrored version of image

shown. RS4621FLJK1

540211 LJK1

with Stainless Steel Door panel RD4621L4D, Handle AHD3-RD21 and Stainless Steel Toekick Panel AKRS04610

Cavity Dimensions	mm
Overall height of cavity	2134
Overall width of cavity	457
© Minimum overall depth (shallow) of cavity when services are located outside of cavity	635
Minimum overall depth (deep) of cavity when services are located at rear of cavity	650

Product Dimensions	
 Overall height of product 	2134
© Overall width of product	451
© Minimum cabinetry gap clearance from edge of door panel	3
© Overall depth of product (excl. door front panel)	610
Height of door front panel	2029
 Depth of door front panel (excludes handles) 	19
④ Height of toekick*	102
© Depth of toekick (excl. door front and toekick panels)	68 - 101

*Standard toe kick height is 102mm with the optional stainless door panel.

INDICATES CAVITY CLEARANCES

DATE: 10.10.2018

A

DOOR OPENING CLEARANCE DIMENSIONS

457mm Integrated Column Freezer

Model nos:

RS4621FRJK1

with Stainless Steel Door panel RD4621R10D

and Handle AHD3-RD21

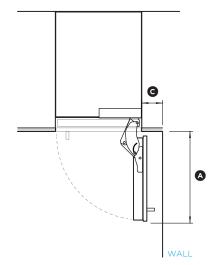
NOTE: Left hand hinge model is a mirrored version of image shown.

RS1884FLJK1

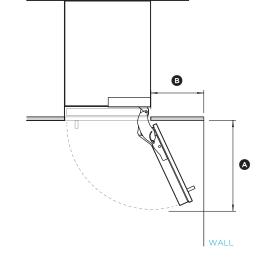
with Stainless Steel Door panel RD4621L10D and Handle AHD3-RD21

Door Opening & Clearance Dimensions	mm
\circledast Depth of door (90° open) measured from front of door	508
 Minimum door clearance to adjacent wall* (115° - full internal access) 	292
© Minimum door clearance to adjacent wall* (90° - full internal access)	110

* Measured from front cabinetry edge.







115° DOOR OPENING [FULL ROTATION]

DATE: 10.10.2018

PRODUCT & CAVITY DIMENSIONS

457mm Integrated Column Freezer

Model nos: RS4621FRJK1

NOTE: Left hand hinge model is a mirrored version of image shown.

RS4621FLJK1

Cavity Dimensions	mm
Overall height of cavity	2134
Overall width of cavity	457
 Minimum overall depth (shallow) of cavity when services are located outside of cavity* 	635
Minimum overall depth (deep) of cavity when services are located at rear of cavity*	650

* Assumes a door panel thickness of 19mm.

Total front panel width with required gaps at sides = 457mm (Refer custom panel dimensions - panel width + 2 x (F) cabinetry gaps).

Product Dimensions	mm
 Overall height of product 	2134
© Overall width of product	451
© Minimum cabinetry gap clearance from edge of custom panels**	3
© Overall depth of product (excl. door front panel)	610
Height of toekick**	50 - 152
③ Width of toekick**	454
Depth of toekick** (excl. door front and toekick panels)	68 - 101

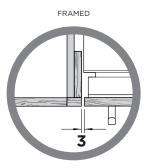
** For custom panel dimensions refer to page 8. Door panel and custom toekick panel to be manufactured and fitted by cabinetmaker. Door panel thickness min 16mm - max 25mm.

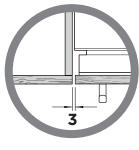
INDICATES CAVITY CLEARANCES

DATE: 10.10.2018

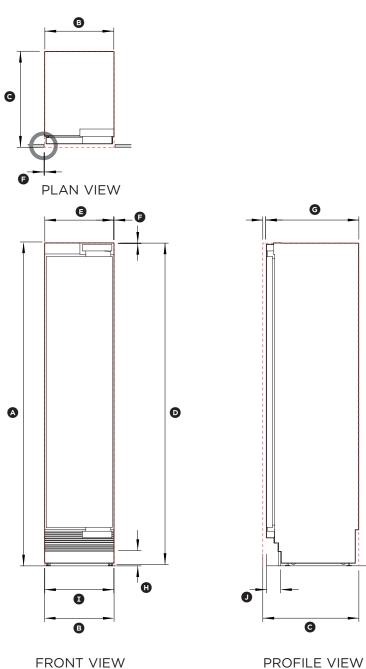
A

IMPORTANT NOTE: Throughout this guide, dimensions may vary by ±2mm (1/16"). Please read the installation manual for detailed information on installing the product. For full installation instructions & specifications visit fisherpaykel.com





FRAMELESS



FRONT VIEW

DOOR OPENING CLEARANCE DIMENSIONS

457mm Integrated Column Freezer

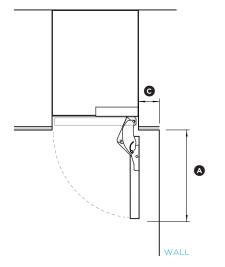
Model nos: RS4621FRJK1

NOTE: Left hand hinge model is a mirrored version of image shown. RS4621FLJK1

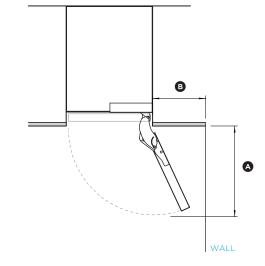
Door Opening & Clearance Dimensions	mm
Depth of door (90° open) measured from front of door	508
 Minimum door clearance** to adjacent wall* (115° - full internal access) 	292
© Minimum door clearance** to adjacent wall* (90° - full internal access)*	110

* Does not include the custom door panels or handles to be manufactured and fitted by cabinetmaker.

** Measured from front cabinetry edge.

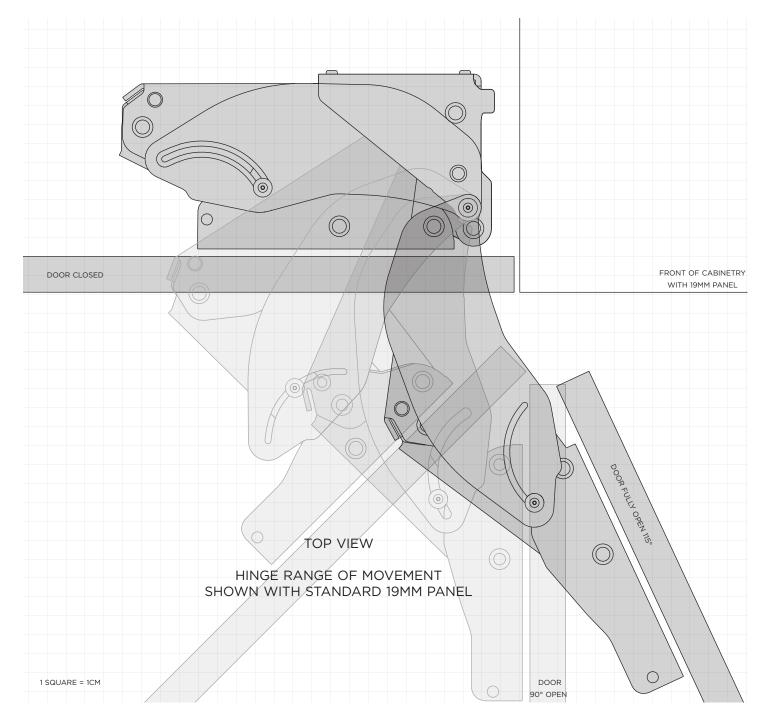






115° DOOR OPENING [FULL ROTATION]

DATE: 10.10.2018



CUSTOM PANEL PREPARATION - HINGE 457mm Integrated Column Freezer

Model nos:

RS4621FRJK1 NOTE: Left hand hinge model is a mirrored version of image shown. RS4621FLJK1

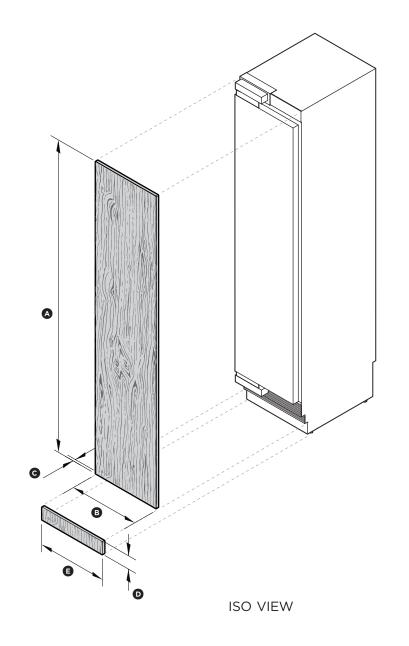
Dwg & Dxf Files

Dwg and Dxf files of the panel preparation are available within the download folder for this product and can be found on http://thekitchentools.fisherpaykel.com

Door Hinge - Hettich K05

DATE: 10.10.2018

CUSTOM PANEL DIMENSIONS 457mm Integrated Column Freezer



Model nos:

RS4621FLJK1 NOTE: Right hand hinge model is a mirrored version of image shown. RS4621FRJK1

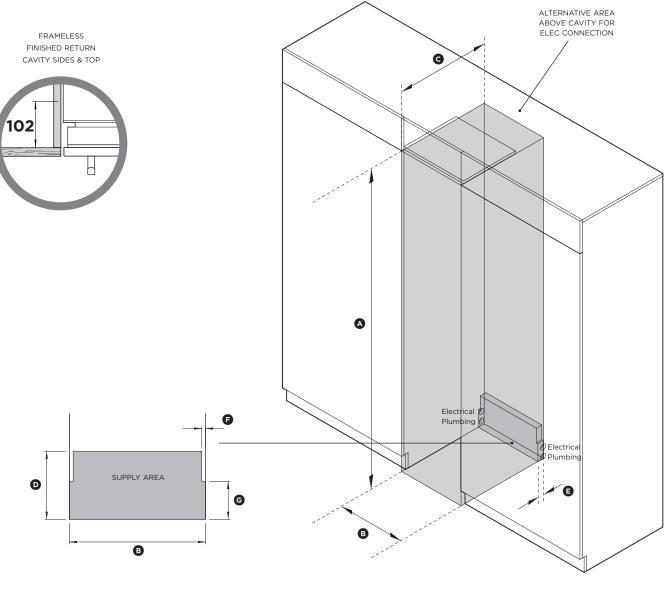
Custom Panel Dimensions*	mm
A Height of door panel	1978 - 2080
 Width of door panel - single install Width of door panel - dual install 	45 ⁻ 452.5
ⓒ Maximum depth of custom panel	min 16 max 25
I Height of toekick panel**	50 - 152
Width of toekick panel	454
Maximum weight of door panel***	20kc

* Custom door panels, toekick and handles to be manufactured / fitted by cabinetmaker.

** The bottom grille can be reduced to allow for a higher toekick. Adjust the height of the door panel accordingly.

*** Includes weight of handle.

DATE: 10.10.2018



ISO VIEW OF CAVITY

FISHER & PAYKEL

CAVITY PREPARATION - FRAMELESS 457mm Integrated Column Freezer

45/mm integrated Column Free

Model nos:

RS4621FRJK1

NOTE: Left hand hinge model is a mirrored version of image shown. RS4621FLJK1

IMPORTANT! For ease of installation, ensure cavity has consistent dimensions top to bottom and left to right.

Minimum Cavity Dimensions	
Overall height of cavity	2134
Overall width of cavity	457
 Minimum overall depth (shallow) of cavity when services are located outside of cavity* 	635
Minimum overall depth (deep) of cavity when services are located at rear of cavity*	650
Minimum required finished return	102

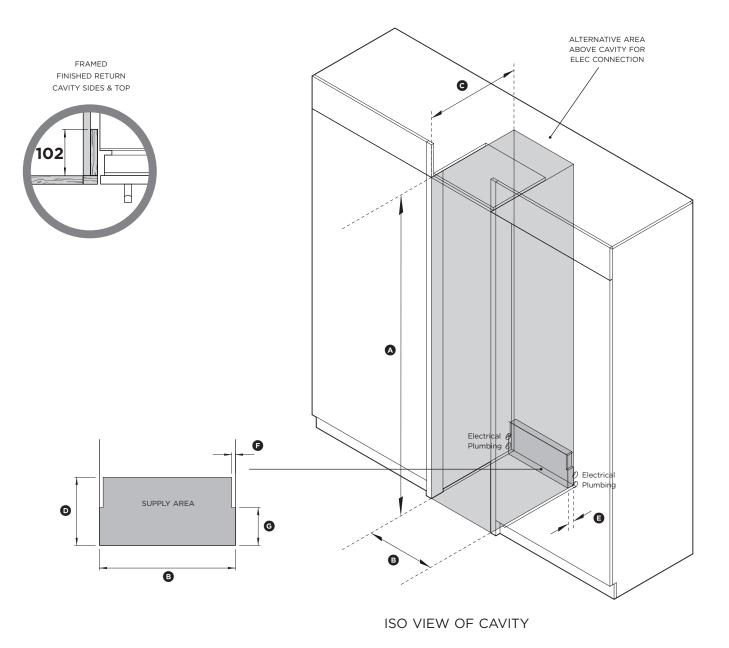
*Assumes a door panel depth of 19mm.

Electrical / Plumbing Supply Dimensions	
 Overall height of supply area 	229
© Overall depth of supply area	25
🖲 Width of notch in supply area (both sides)	13
© Height of sides of supply area (both sides)	127

Specifications	
Electrical	
Supply	115 VAC, 60 Hz
Service	10 amp circuit
Plumbing	
Supply	1/4" (6mm) comp. stainless steel braided hose with adaptor
Pressure	min 150 kPa (22 psi) max 827 kPa (120 psi) @ 20°C (68°F)

NOTE: Connections may be located in an adjacent cabinet to either side of the fridge.

DATE: 10.10.2018



CAVITY PREPARATION - FRAMED 457mm Integrated Column Freezer

Model nos:

RS4621FRJK1

NOTE: Left hand hinge model is a mirrored version of image shown. RS4621FLJK1

IMPORTANT!

For ease of installation, ensure cavity has consistent dimensions top to bottom and left to right.

Minimum Cavity Dimensions		
Overall height of cavity	2134	
Overall width of cavity	457	
 Minimum overall depth (shallow) of cavity when services are located outside of cavity* 	635	
Minimum overall depth (deep) of cavity when services are located at rear of cavity*	650	
Minimum required finished return	102	

*Assumes a door panel depth of 19mm.

Electrical / Plumbing Supply Dimensions	mm	
 Overall height of supply area 	229	
Overall depth of supply area	25	
F Width of notch in supply area (both sides)	13	
© Height of sides of supply area (both sides)	127	

Specifications	
Electrical	
Supply	115 VAC, 60 Hz
Service	10 amp circuit
Plumbing	
Supply	1/4" (6mm) comp. stainless steel braided hose with adaptor
Pressure	min 150 kPa (22 psi) max 827 kPa (120 psi) @ 20°C (68°F)

NOTE: Connections may be located in an adjacent cabinet to either side of the fridge.

DATE: 10.10.2018

457MM COLUMN DOOR PANEL 225 REAR VIEW 51 127 508 18 x Ø2 50 PILOT HOLES ONLY. DO NOT PENETRATE FRONT SURFACE DO NOT PLACE 1270 50 HANDLE HOLES IN THESE LOCATIONS 1778 2029 20 06 50 60 20 FOR 152MM TOEKICK, MAKE DOOR LENGTH 50MM SHORTER FOR 50MM TOEKICK, MAKE DOOR LENGTH 52MM LONGER 33

451

FISHER & PAYKEL

CUSTOM PANEL PREPARATION 457mm Integrated Column Freezer

Model nos:

RS4621FRJK1 NOTE: Left hand hinge model is a mirrored version of image shown. RS4621FLJK1

Custom Panel Preparation

Dimensions are shown in millimetres (mm) Dimensions apply for the preparation and installation of custom panels

Handles

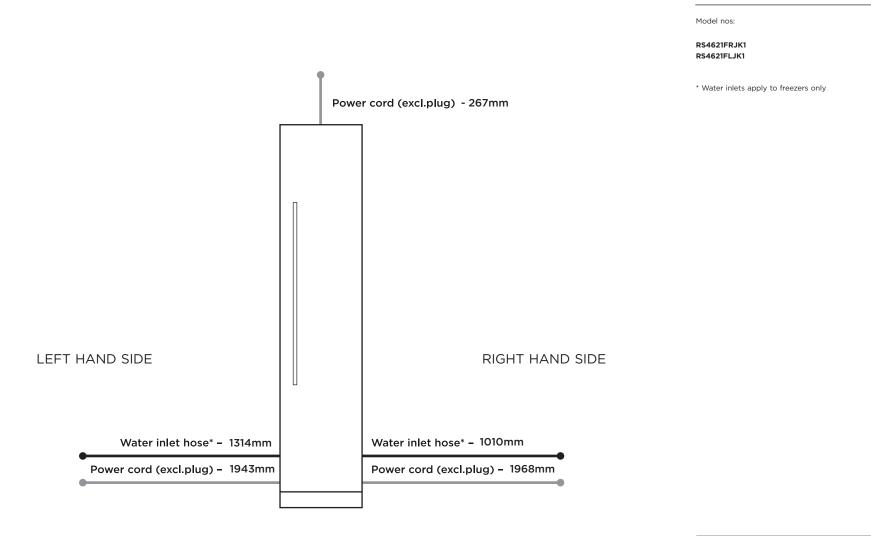
Ensure handle screw heads are countersunk into back of panel to avoid interfering with hanging bracket, and clear of side brackets as indicated.

Dwg & Dxf Files

Dwg and Dxf files of the panel preparation are available within the download folder for this product and can be found on http://thekitchentools.fisherpaykel.com

DATE: 10.10.2018

POWER AND WATER CONNECTIONS 457mm Integrated Column Freezer



DATE: 10.10.2018