# Top Loader Washing Machine, 7.5kg

Series 7 | Top Load


White

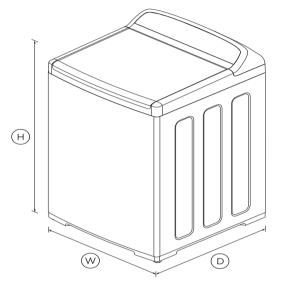


Running on SmartDrive<sup>™</sup> technology for a quicker, quieter wash, you'll have plenty of room for a generous wash load.

- Six wash cycles including Quick, Wool and Delicate
- Energy saving with Eco-Active™
- 4 star energy and 3.5 star water rating

## DIMENSIONS





# **FEATURES & BENEFITS**

Easy To Use

This machine has a cycle to suit every type of load including Delicate, Allergy and Wool. Select a cycle with easy-to-use SmartTouch™ controls.

#### Easy Installation

Self-levelling feet make installation easy and ensure the washer stays level, to reduce vibration and keep noise to a minimum.

Eco-Active™ Wash

# FISHER & PAYKEL

Eco-Active<sup>™</sup> recirculates water and detergent through clothes so less hot water is used to remove stains, dirt and bacteria.

#### **Cares for clothes**

The flexible finned agitator ensures less tangling for superior clothes care.

#### Quicker drying

Drying times are reduced due to a fast spin speed of 1100RPM, which helps remove more water.

#### Soft-Close Lid

The robust plastic lid has a soft close mechanism that makes it family safe, avoids slamming and allows for hands-free operation.

### SPECIFICATIONS

Consumption			
Energy rating	4 star		
Energy usage	289kWh/year		
In-use energy carbon	188.3kgCO2e/year		
Water consumption per cycle	92L		
Water efficiency	3.5 star (WELS)		

#### Features

Adjustable alert beeps	•
Agitator	Flexible finned
Auto out of balance correction	•
Automatic water level	•
Child/Keylock	•
Controlled cold	•
Delay start	•
Detergent dispenser	•
Eco rinse	•

#### QUICK REFERENCE GUIDE > WA7560E1

Fabric softener dispenser	•
Lid lock	•
Manual water levels	5
No spin / Spin Hold	•
Rinse options	3
Spin speeds	3
Stainless steel drum	•
Water temperature controls	5

#### Performance

Auto-Lint disposal	•
Detergent	Regular
Load sensing	•
Maximum spin speed	1100rpm
Number of spin speeds	3
SmartDrive™ technology	•


#### Product dimensions

Depth	600mm
Height	1045mm
Height (Lid open)	1350 - 1380mm
Width	600mm
Warranty	
Parts and labour	2 years
Parts only SmartDrive™ Motor	10 years

#### Wash Cycles

Allergy

Delicate



The product dimensions and specifications in this page apply to the specific product and model. Under our policy of continuous improvement, these dimensions and specifications may change at any time. You should therefore check with Fisher & Paykel's Customer Care Centre to ensure this page correctly describes the model currently available. Fisher & Paykel Appliances Ltd 2020

#### Where applicable:

All appliances use energy, and energy usage typically generates carbon emissions. **Fisher & Paykel Appliances' In-use Energy Carbon Emissions Estimate** indicates carbon emissions from a product's in-use energy. This is calculated either annually or per cycle, using the product's market-specific energy label energy consumption data multiplied by the carbon emissions factor for energy in your country or region.

Our In-use Energy Carbon Emissions Estimate is designed to assist customers in making informed purchasing decisions when comparing different Fisher & Paykel products. For example, a heat pump dryer typically has a lower In-use Energy Carbon Emissions Estimate than a vented dryer.

#### Date: 02.05.2024 > 2

#### Other product downloads available at fisherpaykel.com

User Guide
Service & Warranty
Energy & Water Label
Installation Guide



#### A PEACE OF MIND SALE

24 Hours 7 Days a Week Customer Support

T 1300 650 590 Wwww.fisherpaykel.com