FABRIC CARE SOLUTION

PLANNING GUIDE

WH1160H1 | WH1160HG1 | DH9060H1 | DH9060HG1 | DH9060HL1 | DH9060HLG1 | FC1260H1 | FC1260HG1

FM2060SG1 | FM2060SG1

This comprehensive Planning Guide provides you with the framework and tools to achieve your desired design outcome with Fisher & Paykel appliances. In this guide, you will find a range of conceptual, detailed, and dimensional product information to bring your ideas to life and create spaces that truly reflect your vision.

CONCEPT DESIGN	PAGE
Design Choices	
Product Overview	4
Multiple Configurations Options	5
Specification Guide	
Fabric Care Solutions	7

DEVELOPED AND DETAILED DESIGN		
Data Sheets		
Washing Machine - Display	14	
Heat Pump Dryer - Display-free	15	
Fabric Care Cabinet	17	
Storage Plinth	18	
Gap Considerations	19	
Flush & Proud Installation	21	
Multiple Installation		
Stacked	26	
Stacked with Plinth	27	
Side by Side with Fabric Care Cabinet	28	
Side by Side with Plinth and Fabric Care Cabinet	29	
Stacked with Plinth and Fabric Care Cabinet	30	
Stacked with Plinth and 2x Fabric Care Cabinet	31	

DEVELOPED AND DETAILED DESIGN	PAGE
Door Opening & Door Swing	32
Services	
Washing Machine	36
Heat Pump Dryer	37
Fabric Care Cabinet	38
Side By Side Plumbing	39
Side By Side Electrical and Communication	40
Stacked Plumbing	41
Stacked Electrical and Communication	42

DESIGN CHOICES

PRODUCT OVERVIEW

WH1160HG1 (Graphite), WH1160H1 (White)

Front Loader Washing Machine, 11kg, ActiveIntelligence™, Steam Care

2 DH9060HG1 (Graphite), DH9060H1 (White)

With Display

Heat Pump Dryer, 9kg, Steam Care, Reversible Door

3 DH9060HLG1 (Graphite), DH9060HL1 (White)

Display-free*

Heat Pump Dryer, 9kg, Steam Care, Reversible Door

*Heat pump dryer controlled through washer interface

4 FC1260HG1 (Graphite), FC1260H1 (White)

Fabric Care Cabinet

99373 (Graphite), 428159 (White)

Stacking Kit

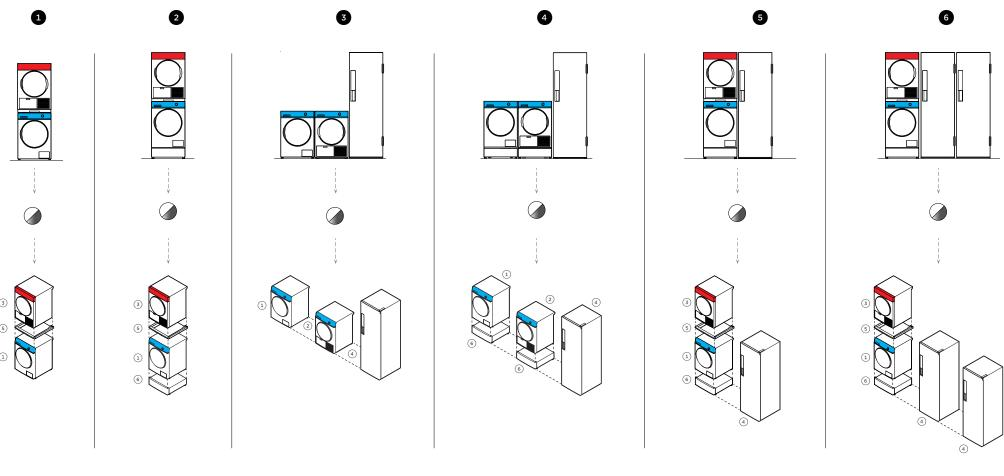
6 FM2060SG1 (Graphite), FM2060S1 (White)

Storage Plinth

The models shown in this Planning Guide may not be available in all markets and are subject to change at any time. Product specifications may vary from those shown. This Planning Guide should not be used as installation guidance for any product. Further information is required to safely and correctly install the products featured here. Specific installation guidance will be available on our website fisherpaykel.com

0


Multiple Configuration Options



MODELS	HINGE	⊘ GRAPHITE	WHITE
Front Load Washing Machine	 Left Hinge	WH1160HG1	WH1160H1
Heat Pump Dryer - With Display	Left/Right Hinge	DH9060HG1	DH9060H1
Heat Pump Dryer - Display-free	Left/Right Hinge	DH9060HLG1	DH9060HL1
4 Fabric Care Cabinet	Right Hinge	FC1260HG1	FC1260H1
Stacking Kit		99373	428159
Storage Plinth		FM2060SG1	FM2060S1

SPECIFICATION GUIDE

SPECIFICATION GUIDE | FABRIC CARE SOLUTIONS



OVERVIEW

Care for every corner of the wardrobe with an ecosystem of fabric care products that combine diverse functions to deliver exceptional results. From precision sensing to autonomous technologies, the fabric care suite removes the guesswork, delivering the perfect balance across each product to ensure optimal care for every garment.

FEATURES

- With multiple configurations from compact to large, this modular fabric care solution is designed to work for every space of the evolving home.
- ② From delicates to durables, and everyday to occasional, there is a specialist cycle that ensures optimal care for every type of garment.
- 3 Featuring a range of specialised environments and cycles, designed to lengthen the life of a garment and care for them with minimal environmental impact.
- Timeless in design, the fabric care suite is engineered with premium materials and precise manufacturing, enabling long-lasting care for both product and garment.



PRODUCTS

FC1260HG1 (Graphite), FC1260H1 (White)

Fabric Care Cabinet

WH1160HG1 (Graphite), WH1160H1 (White)

Front Loader Washing Machine, 11kg, ActiveIntelligence™, Steam Care

DH9060HG1 (Graphite), DH9060H1 (White) with display, Heat Pump Dryer, 9kg, Steam Care, Reversible Door DH9060HLG1 (Graphite), DH9060HL1 (White) Display-free, Heat Pump Dryer, 9kg, Steam Care, Reversible Door

ACCESSORIES

FM2060SG1 (Graphite), FM2060S1 (White)

Storage Plinth

99373 (Graphite), 428159 (White)

Stacking Kit

SPECIFICATION GUIDE | FABRIC CARE CABINET





OVERVIEW

Enjoy ready-to-wear convenience with the luxury Fabric Care Cabinet, designed to bring tailored care to all corners of the modern wardrobe. Its unique features include gentle refreshing, deodorising, sanitising and drying, making it suitable for delicate fabrics like silk, wool and leather.

PRODUCTS

FC1260HG1 (Graphite) FC1260H1 (White)

Fabric Care Cabinet



ACCESSORIES

Shoe Rack (included)

Five hangers (included)

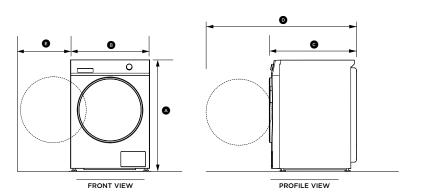
FEATURES

- Designed to help change laundry habits with four core functions for refreshing, drying, deodorising or sanitising special items.
- 2 Pair with our Front Loader Washing Machine and Heat Pump Dryer, for a cohesive fabric care ecosystem.
- 3 Choose from a sleek Graphite or classic White finish for a clean, considered laundry.
- ④ Connected Home and Wi-Fi enabled. The cabinet connects with the Fisher & Paykel SmartHQ™ app for seamless control.
- S Non-plumbed design makes it adaptable to various spaces within the home.
- Specialised care for structured garments, including leather, woollen coats, delicate fabrics and outerwear.
- Help extend the life of delicate silks, woollens and cottons by reducing their frequency of washing.
- Spacious capacity with multiple loading configurations, and four adjustable folding racks.
- ① Dedicated shoe care cycle, coupled with a shoe rack, provides a convenient and hygienic way to care for footwear.
- Designed to minimise energy and water usage by reducing the reliance on traditional washing methods.

SPECIFICATIONS

Model No.	WH1160H1, WH1160HG1
Dimensions	H 850mm W 600mm D 665mm
Weight	82kg
Electrical	
Supply	220-240V, 50Hz
Service	10 Amps
Outlet	3-prong grounding-type
Plumbing	
Supply	Hose set provided
Pressure	Max. 1MPa (150psi); Min. 50KPa (7psi); Min 6 litres/min

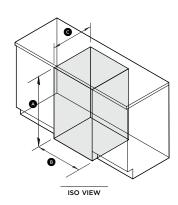
PRODUCT DIMENSIONS



	mm
Overall height	850
Height of adjustable mounted feet	min -5 max +10
Overall width	600
© Overall depth*	665
Depth with the door open	1080
© Door clearance to adjacent wall	min 355

^{*}Includes dial and door when closed

CAVITY DIMENSIONS: STANDARD INSTALLATION

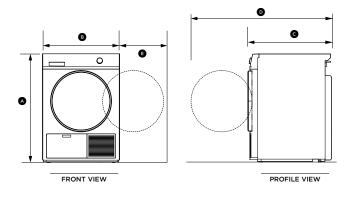


	mm
Minimum height	862
Minimum width	624
© Minimum overall cavity depth	
 Flush with front panel of the product 	665
• In cupboard	725
Minimum gap clearance to adjacent product or cabinetry*	12

^{*}Applies to sides and top

SPECIFICATIONS Model No. DH9060H1, DH9060HG1 Dimensions **H** 850mm **W** 600mm **D** 655mm Weight 53kg **Electrical** Supply 220 - 240V. 50Hz 10 Amps Service Outlet 3-prong grounding-type Plumbing Supply Hose set provided Max. 1MPa (150psi); Min. 50KPa Pressure (7psi); Min 6 litres/min

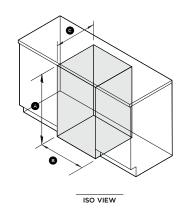
PRODUCT DIMENSIONS



	mm
Overall height	850
Height of adjustable mounted feet	min -5 max +5
Overall width	600
© Overall depth*	655
D Depth with the door open**	1080
© Door clearance to adjacent wall**	min 344

^{*} Includes dial and door when closed

CAVITY DIMENSIONS: STANDARD INSTALLATION



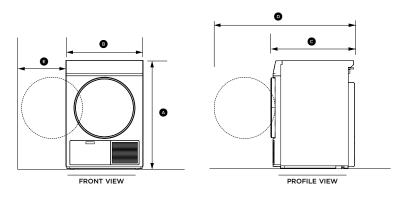
	mm
Minimum height	862
Overall width	624
© Overall cavity depth	
 Flush with front panel of the product 	665
• In cupboard	715
Minimum gap clearance to adjacent product or cabinetry*	12

^{*} Applies to sides and top

^{**}Left hinge and right hinge capable

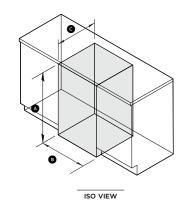
SPECIFICATIONS

Model No.	DH9060HL1, DH9060HLG11
Dimensions	H 850mm W 600mm D 655mm
Weight	53kg
Electrical	
Supply	220 - 240V, 50Hz
Service	10 Amps
Outlet	3-prong grounding-type
Plumbing	
Supply	Hose set provided
Pressure	Max. 1MPa (150psi); Min. 50KPa (7psi); Min 6 litres/min
*Heat Pump controll	ed through Washer interface



PRODUCT DIMENSIONS

CAVITY DIMENSIONS: STANDARD INSTALLATION



	mm_
Overall height	850
Height of adjustable mounted feet	min -5 max +5
Overall width	600
© Overall depth*	655
Depth with the door open**	1080
E Door clearance to adjacent wall**	min 344

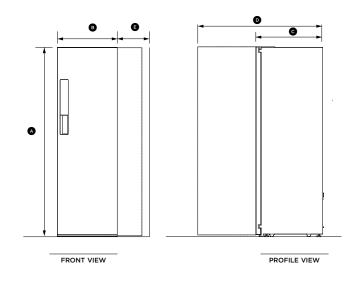
^{*} Includes door when closed

mm
862
624
665
715
12

^{*} Applies to sides and top

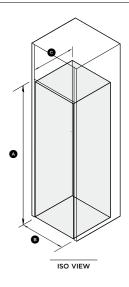
^{**}Left hinge and right hinge capable

PRODUCT DIMENSIONS



	mm
Overall height	1900
Height of adjustable mounted feet	min -5 max +5
Overall width	600
© Overall depth	700
Depth with the door open	1285
© Door clearance to adjacent wall	min 235
with 90° hinge pin installed	min 50

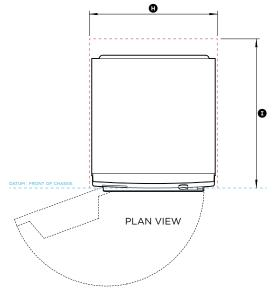
CAVITY DIMENSIONS: STANDARD INSTALLATION

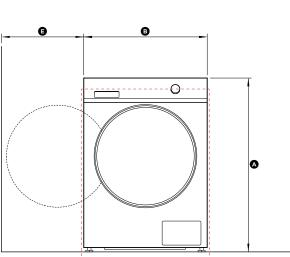


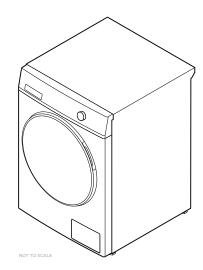
	mm
Minimum height	1920
Overall width	640
© Overall cavity depth	700
Minimum gap clearance to adjacent product or cabinetry*	20

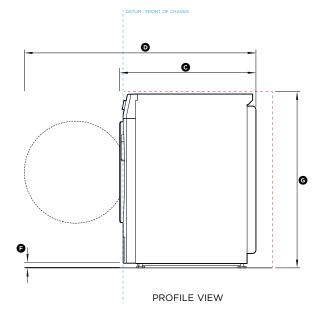
^{*} Applies to sides and top

DATA SHEETS









Front Loader Washing Machine, White - WH1160H1 Front Loader Washing Machine, Graphite - WH1160HG1

Product Dimensions	mm
Overall height*	850
Overall width	600
© Overall depth	665
Depth with the door open	1080
© Door clearance to adjacent wall	min 355
© Height of adjustable mounted feet	min -5 max 10

* Includes dial and door when closed

Cavity Dimensions: Standard Installation	mm
© Overall height of cavity*	862
Minimum width	624
Minimum overall cavity depth Flush with front panel of the product	665
Minimum gap clearance to adjacent product or cabinetry**	12

* Depends on feet adjustment

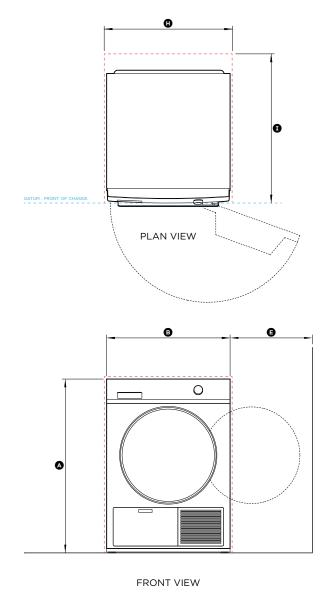
** Applies to sides and top

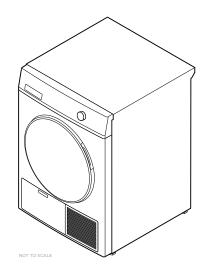
INDICATES CABINETRY / PRODUCT DATUM ------INDICATES CABINETRY CLEARANCES ------

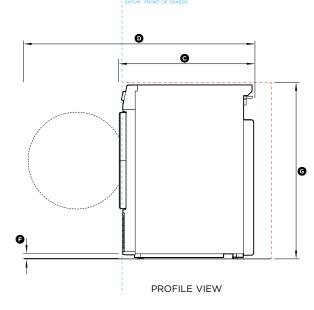
IMPORTANT NOTE: Throughout this guide, dimensions may vary by $\pm 2 \text{mm}$ (1/16"). Please read the Installation Guide for detailed information on installing the product. For full installation instructions visit fisherpaykel.com



FRONT VIEW







Heat Pump Dryer, Display, White - DH9060H1 Heat Pump Dryer, Display, Graphite - DH9060HG1

Product Dimensions	mm
Overall height*	850
® Overall width	600
© Overall depth	655
Depth with the door open	1080
© Door clearance to adjacent wall**	min 344
© Height of adjustable mounted feet	min -5 max 5

* Includes dial and door when closed

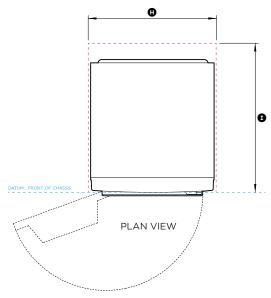
^{**}Left hinge and right hinge capable

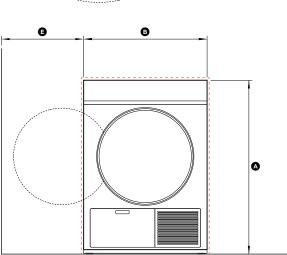
Cavity Dimensions: Standard Installation	mm
© Overall height of cavity*	862
Minimum width	624
Minimum overall cavity depth Flush with front panel of the product	665
Minimum gap clearance to adjacent product or cabinetry**	12

* Depends on feet adjustment

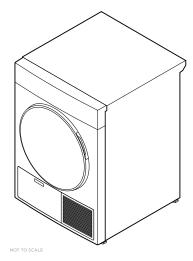
** Applies to sides and top

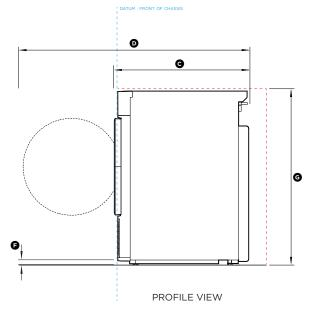
INDICATES CABINETRY / PRODUCT DATUM ------INDICATES CABINETRY CLEARANCES ------











Heat Pump Dryer, Display-free, White - DH9060HL1 Heat Pump Dryer, Display-free, Graphite - DH9060HLG1

*Heat Pump controlled through Washer interface

Product Dimensions	mm
Overall height*	850
® Overall width	600
© Overall depth	665
Depth with the door open	1080
© Door clearance to adjacent wall**	min 344
© Height of adjustable mounted feet	min -5 max 5
	

* Includes dial and door when closed

**Left hinge and right hinge capable

Cavity Dimensions: Standard Installation	mm
© Overall height of cavity*	862
Minimum width	624
Minimum overall cavity depth Flush with front panel of the product	665
Minimum gap clearance to adjacent product or cabinetry**	12

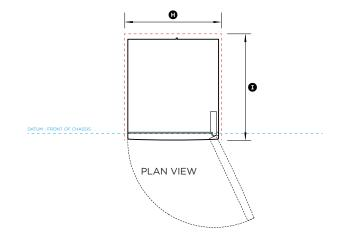
* Depends on feet adjustment

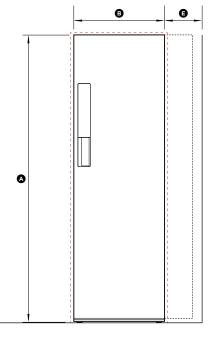
** Applies to sides and top

INDICATES CABINETRY / PRODUCT DATUM ------INDICATES CABINETRY CLEARANCES ------

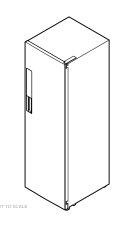
IMPORTANT NOTE: Throughout this guide, dimensions may vary by ±2mm (1/16"). Please read the Installation Guide for detailed information on installing the product. For full installation instructions visit fisherpaykel.com

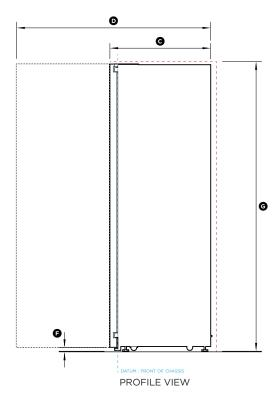
FRONT VIEW











Fabric Care Cabinet, White - FC1260H1 Fabric Care Cabinet, Graphite - FC1260HG1

Product Dimensions	mm
Overall height	1900
Overall width	600
© Overall depth	700
Depth with the door open	1285
© Door clearance to adjacent wall	min 235
with 90° hinge pin included	min 50
© Height of adjustable mounted feet	min -5 max 5

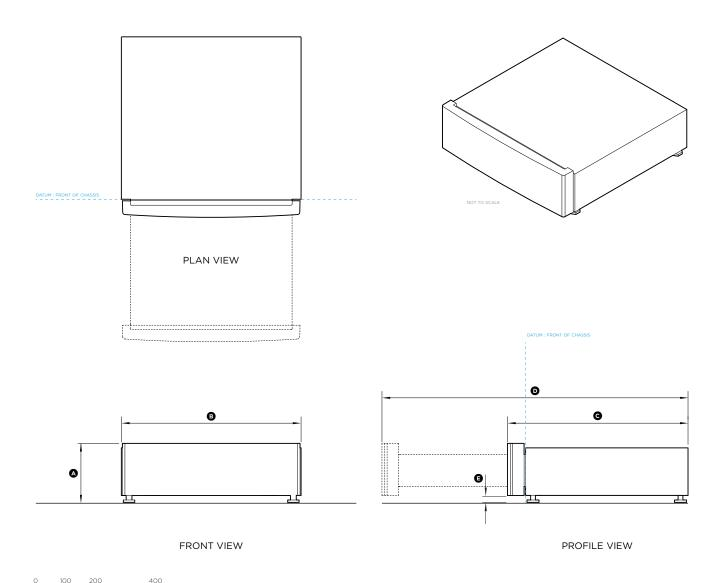
mm
1920
640
700
20

* Depends on feet adjustment ** Applies to sides and top

Applies to sides and top

INDICATES CABINETRY / PRODUCT DATUM ------INDICATES CABINETRY CLEARANCES ------

DATA SHEET | **STORAGE PLINTH** FM2060SG1



Model no:

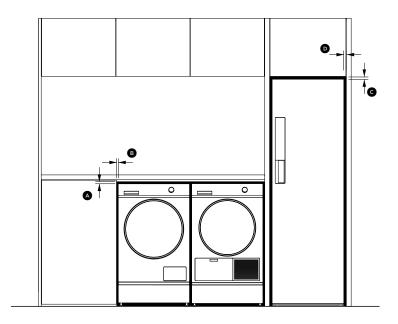
Storage Plinth, Graphite - FM2060SG1 Storage Plinth, White - FM2060S1

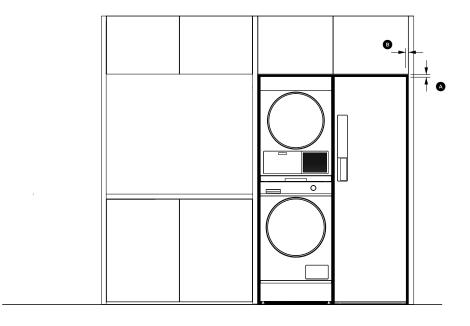
Product Dimensions	mm
Overall height	200
® Overall width	600
© Overall depth	605
Depth with the drawer open	1040
© Height of adjustable mounted feet	min -5 max 10

 $\label{thm:eq:manual} \ensuremath{\mathsf{IMPORTANT}}\xspace \ensuremath{\mathsf{NOTE}}\xspace: For installation instructions please refer to our installation manual.$

INDICATES CABINETRY / PRODUCT DATUM ------INDICATES CABINETRY CLEARANCES ------

GAP CONSIDERATIONS





GAP CONSIDERATIONS FABRIC CARE CABINET AND LAUNDRY IN SEPARATE CABINETS

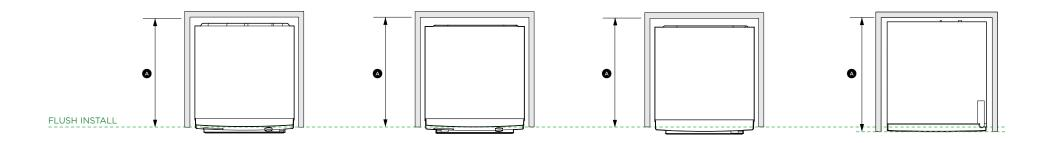
Ø	Horizontal gap Washing Machine and Heat Pump Dryer	12
₿	Vertical gap Washing Machine and Heat Pump Dryer	12
G	Horizontal gap Fabric Care Cabinet	20
0	Vertical gap Fabric Care Cabinet	20

GAP CONSIDERATIONS FABRIC CARE CABINET AND LAUNDRY IN JOINED CABINET

A Horizontal gap Washing Machine and Heat Pump Dryer	20
and Fabric Care Cabinet	
Vertical gap Washing Machine and Heat Pump Dryer	20
and Fabric Care Cabinet	

FLUSH & PROUD INSTALLATION

FLUSH & PROUD INSTALLATION | FABRIC CARE SOLUTIONS



Front Load Washing Machine

WH1160H1, WH1160HG1

Installation Depth	mm
Flush install cabinet depth	725

Heat Pump Dryer With Display

DH9060H1, DH9060HG1

Ins	tallation Depth	mm
A	Flush install cabinet depth	725

Heat Pump Dryer - Display-free

DH9060HL1, DH9060HLG1

Installation Depth	mm
Flush install cabinet depth	725

IMPORTANT NOTE

A Flush install cabinet depth

Installation Depth

Fabric Care Cabinet

FC1260HG1, FC1260H1*

This version of our Fabric Care Cabinet uses steam to treat the clothes. Some steam will escape the cabinet. It was designed to to have good ventilation around itself, as in a laundry space so moisture will not build up.

If installed within a wardrobe, ventilation (similar to the requirement for laundry spaces) must be ensured mainly when in operation.

The Fabric Care Cabinet should not be operated from behind a closed door.

IMPORTANT NOTE

Dryers must not be installed behind a lockable door, a sliding door or a door with the hinge on the opposite side to that of the tumble dryer, in such a way that a full opening of the tumble dryer door is restricted.

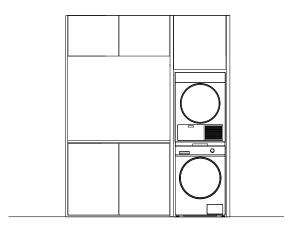
If installing behind a cabinetry door, it must be hinged on the same side as the dryer. There must be a minimum clearance of 40mm from the front of the dryer door to the internal face of the cabinetry door for the product to operate safely.

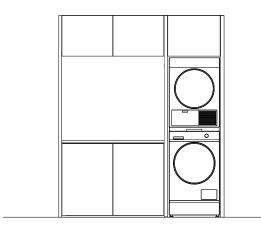
The enclosed space must be provided with sufficient ventilation to meet local building code requirements or the door must be open while the product is operating.

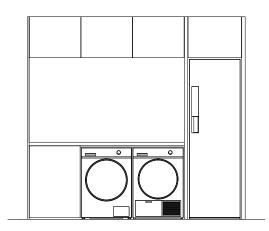
mm

700

MULTIPLE INSTALLATION









WH1160HG1, WH1160H1

Front Loader Washing Machine

DH9060HLG1, DH9060HL1 (Display-free*)

Heat Pump Dryer

99373, 428159

Stacking Kit

*Heat Pump controlled through Washer interface

2 STACKED WITH PLINTH

WH1160HG1, WH1160H1

Front Loader Washing Machine

DH9060HLG1, DH9060HL1 (Display-free*)

Heat Pump Dryer

FM2060SG1, FM2060S1

Storage Plinth

99373, 428159

Stacking Kit

3 SIDE BY SIDE WITH FABRIC CARE CABINET

WH1160HG1, WH1160H1

Front Loader Washing Machine

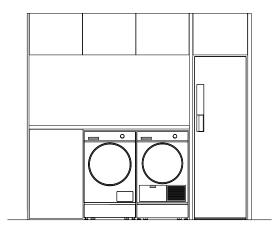
DH9060HG1, DH9060H1 (With Display)

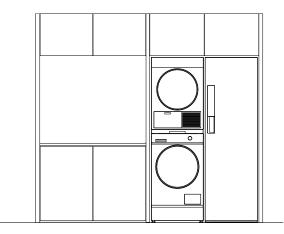
Heat Pump Dryer

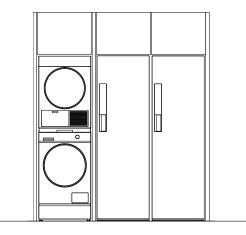
FC1260HG1, FC1260H1

Fabric Care Cabinet

^{*}Heat Pump controlled through Washer interface







4 SIDE BY SIDE WITH PLINTHS AND FABRIC CARE CABINET

WH1160HG1, WH1160H1

Front Loader Washing Machine

DH9060HG1, DH9060H1 (Display)

Heat Pump Dryer

FC1260HG1, FC1260H1

Fabric Care Cabinet

FM2060SG1, FM2060S1

Storage Plinths x 2

5 STACKED WITH PLINTH AND FABRIC CARE CABINET

WH1160HG1, WH1160H1

Front Loader Washing Machine

DH9060HLG1, DH9060HL1 (Display-free*)

Heat Pump Dryer

FC1260HG1, FC1260H1

Fabric Care Cabinet

FM2060SG1, FM2060S1

Storage Plinth

99373, 428159

Stacking Kit

*Heat Pump controlled through Washer interface

6 STACKED WITH PLINTH AND 2X FABRIC CARE CABINETS

WH1160HG1, WH1160H1

Front Loader Washing Machine

DH9060HLG1, DH9060HL1 (Display-free*)

Heat Pump Dryer

FC1260HG1, FC1260H1

Fabric Care Cabinets x 2

FM2060SG1, FM2060S1

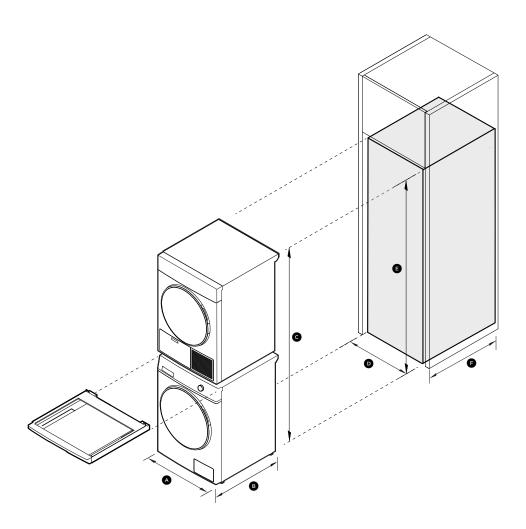
Storage Plinth

99373, 428159

Stacking Kit

*Heat Pump controlled through Washer interface





Model nos:

Front Loader Washing Machine - WH1160HG1/WH1160H1 Heat Pump Dryer - DH9060HG1/DH9060H1 Stacking Kit - CA99373/CA428159

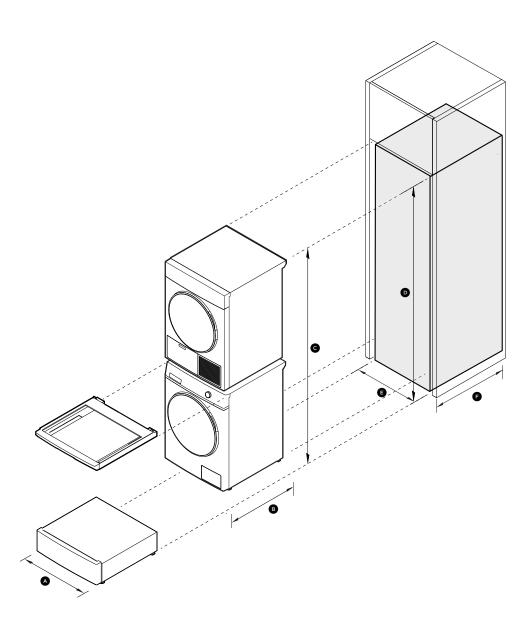
IMPORTANT

For ease of installation, ensure cavity has consistent dimensions top to bottom and left to right.

Pro	oduct Dimensions	mm
A	Overall width Washer, Dryer and Stacking Kit	600
В	Overall height Washer, Dryer and Stacking Kit	1730
©	Overall depth Washer, Dryer and Stacking Kit	665

Cavity Dimensions Washer + Dryer + Stacking Kit (Flush Installation)	mm
Overall width*	624
© Overall height*	1742
Overall depth	665

^{*}Includes 12mm surrounding gap



Model nos:

Front Loader Washing Machine - WH1160HG1/WH1160H1 Heat Pump Dryer - DH9060HG1/DH9060H1 Stacking Kit - 99373/428159

Storage Plinth - FM2060SG1/FM2060S1

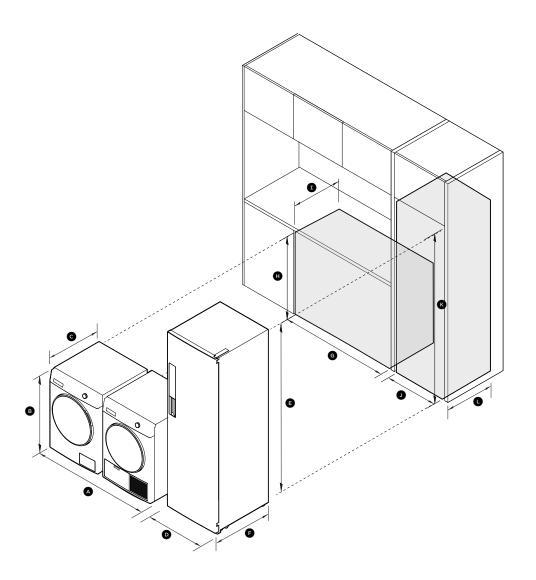
MPORTANT

For ease of installation, ensure cavity has consistent dimensions top to bottom and left to right.

Pro	oduct Dimensions	mm
A	Overall width Washer, Dryer, Plinth and Stacking Kit	600
В	Overall height Washer, Dryer, Plinth and Stacking Kit	1900
©	Overall depth Washer, Dryer, Plinth and Stacking Kit	665

Cavity Dimensions Washer + Dryer + Storage Plinth + Stacking Kit (Flush Installation)	mn
© Overall width*	62
Overall height*	191
① Overall depth	66

^{*}Includes 12 mm surrounding gap



Model nos:

Front Loader Washing Machine - WH1160HG1/WH1160H1 Heat Pump Dryer - DH9060HG1/DH9060H1 Fabric Care Cabinet - FC1260HG1/FC1260H1

IMPORTANT

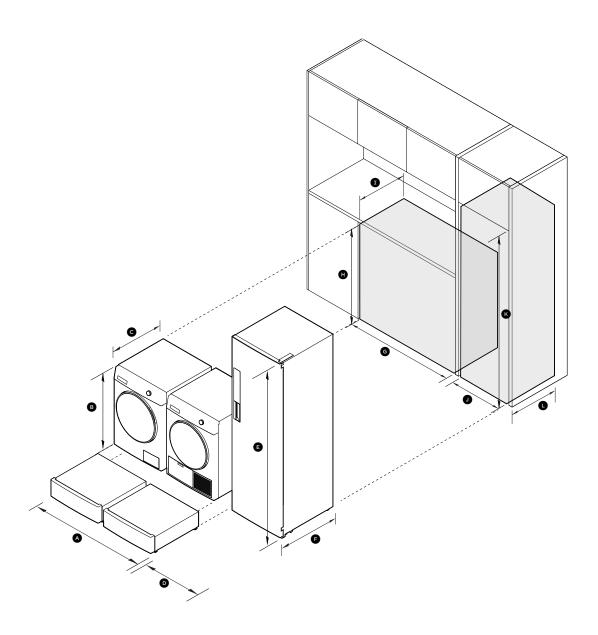
For ease of installation, ensure cavity has consistent dimensions top to bottom and left to right.

Product Dimensions	mm
Overall width Washer and Dryer	1212
Overall height Washer and Dryer	850
© Overall depth Washer and Dryer	665
Overall width Fabric Care Cabinet	600
© Overall height Fabric Care Cabinet	1900
© Overall depth Fabric Care Cabinet	700

Cavity Dimensions Washer + Dryer (Flush Installation)	mm
© Overall width*	1236
Overall height*	862
① Overall depth	665
*Includes 12 mm surrounding gap	

Cavity Dimensions Fabric Care Cabinet (Flush Installation)	mm
Overall width*	640
© Overall height*	1920
© Overall depth	700

*Includes 20 mm surrounding gap



Model nos:

Front Loader Washing Machine - WH1160HG1/WH1160H1 Heat Pump Dryer - DH9060HG1/DH9060H1 Fabric Care Cabinet - FC1260HG1/FC1260H1 Storage Plinth - FM2060SG1/FM2060S1

IMPORTANT

For ease of installation, ensure cavity has consistent dimensions top to bottom and left to right.

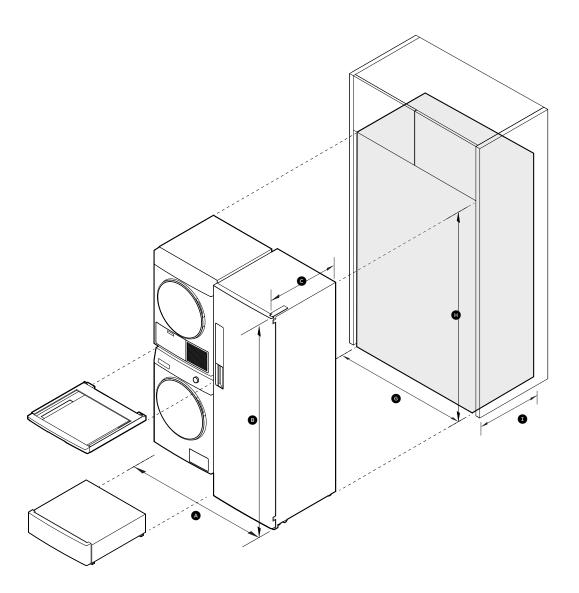
Product Dimensions	mm
Overall width Washer, Dryer and Storage Plinth	1212
Overall height Washer, Dryer and Storage Plinth	1030
© Overall depth Washer, Dryer and Storage Plinth	665
Overall width Fabric Care Cabinet	600
© Overall height Fabric Care Cabinet	1900
Overall depth Fabric Care Cabinet	700

Cavity Dimensions Washer + Dryer + Storage Plinth (Flush Installation)	mm
© Overall width*	1236
Overall height*	1042
Overall depth	700
*Includes 12 mm surrounding gap	

Cavity Dimensions Fabric Care Cabinet (Flush Installation)	mm
Overall width*	640
© Overall height*	1920
© Overall depth	700

^{*}Includes 20 mm surrounding gap





Front Loader Washing Machine - WH1160HG1/WH1160H1 Heat Pump Dryer - DH9060HG1/DH9060H1 Fabric Care Cabinet - FC1260HG1/FC1260H1 Stacking Kit - 99373/428159 Storage Plinth - FM2060SG1/FM2060S1

IMPORTANT

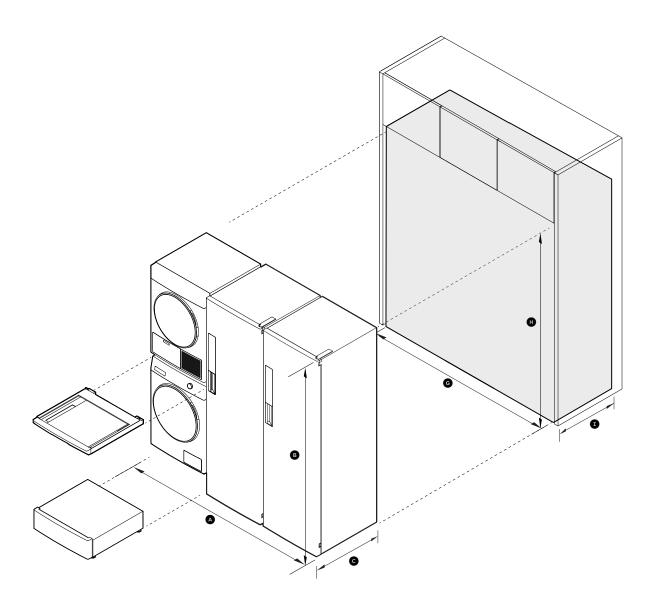
For ease of installation, ensure cavity has consistent dimensions top to bottom and left to right.

Product Dimensions	mm
Overall width Washer, Dryer, Plinth, Stacking Kit and Fabric Care Cabinet	1220
Overall height Washer, Dryer, Plinth, Stacking Kit and Fabric Care Cabinet	1900
© Overall depth Washer, Dryer, Plinth,Stacking Kit and Fabric Care Cabinet	700

	vity Dimensions Washer + Dryer + Plinth + Stacking Kit + oric Care Cabinet (Flush Installation)	mm
<u></u>	Overall width*	1260
Н	Overall height*	1920
I	Overall depth	700

^{*}Includes 20mm surrounding gap





Model nos:

Front Loader Washing Machine - WH1160HG1/WH1160H1 Heat Pump Dryer - DH9060HG1/DH9060H1 2x Fabric Care Cabinets - FC1260HG1/FC1260H1 Stacking Kit - 99373/428159 Storage Plinth - FM2060SG1/FM2060S1

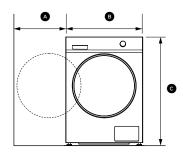
IMPORTANT

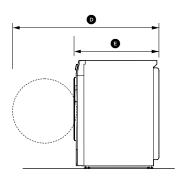
For ease of installation, ensure cavity has consistent dimensions top to bottom and left to right.


Product Dimensions	mm
Overall width Washer, Dryer, Plinth, Stacking Kit and 2x Fabric Care Cabinets	1840
Overall height Washer, Dryer, Plinth, Stacking Kit and 2x Fabric Care Cabinets	1900
© Overall depth Washer, Dryer, Plinth,Stacking Kit and Fabric Care Cabinet	700

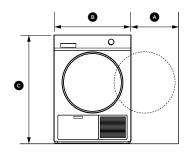
Cavity Dimensions Washer + Dryer + Plinth + Stacking Kit + 2x Fabric Care Cabinets (Flush Installation)	mm
© Overall width*	1880
Overall height*	1920
① Overall depth	700
*Includes 20mm surrounding gap	

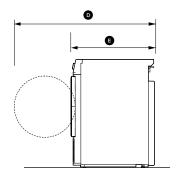
DOOR OPENING & DOOR SWING



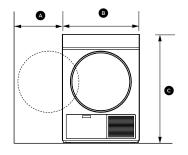


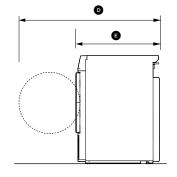




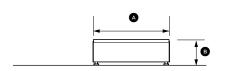


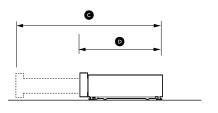
Door opening clearance Heat Pump Dryer - Display DH9060H1. DH9060HG1	
	mm
Overall width	600
B Door clearance to adjacent wall	min. 344
© Overall height	850
Depth with door open	1080
© Overall depth	655



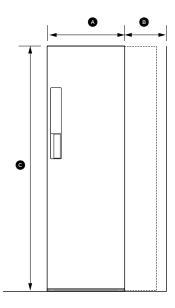


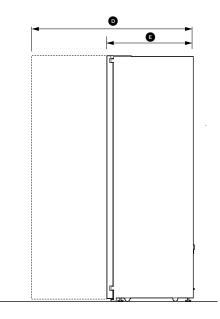
Door opening clearance Heat Pump Dryer - Display-free DH9060HL1, DH9060HLG1	
	mm
Overall width	600
B Door clearance to adjacent wall	min. 344
© Overall height	850
Depth with door open	1080
© Overall depth	655





Door opening clearance Storage Plinth FM2060S1, FM2060SG1	
	mm
Overall width	600
Overall height	200
© Depth with drawer open	1040
Overall depth	603

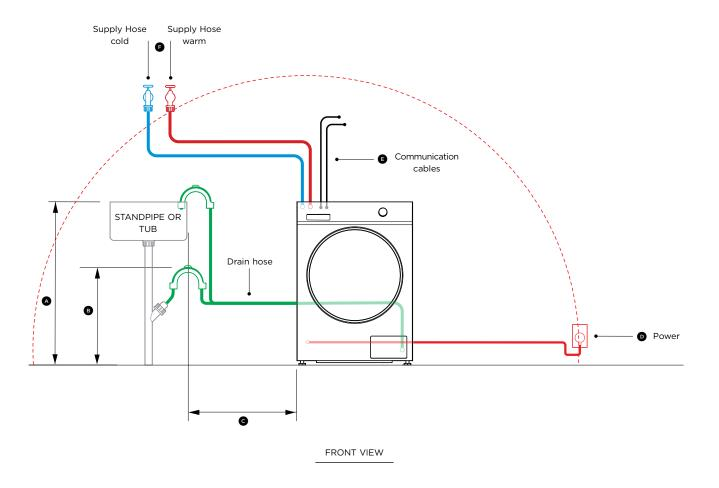




Door opening clearance	mm
Fabric Care Cabinet	
FC1260HG1, FC1260H1	
Fabric Care Cabinet width	600
B Door clearance to adjacent wall	min 235
Door clearance to adjacent wall with doorpin	50
© Fabric Care Cabinet height	1900
Depth with door open	1285
© Fabric Care Cabinet depth	700

SERVICES

LEFT-HAND SIDE



Maximum Distance of Hose and Cords

Model nos:

Front Loader Washing Machine - WH1160HG1/WH1160H1

Product Dimensions	mm
Maximum standpipe or tub height	1000
With storage plinth	1200
Minimum standpipe or tub height	600
With storage plinth	800
Maximum distance to standpipe when located on the left	400
Maximum distance to standpipe when located on the right	1000
Maximum power cord length from power outlet	1400
Maximum communication cable length between products	1300

220 - 240 VAC, 50 Hz
10 Amps
3-prong grounding - type
Hose set provided
Max. 1MPa (150psi)
Min. 50KPa (7psi); Min 6 litres/min

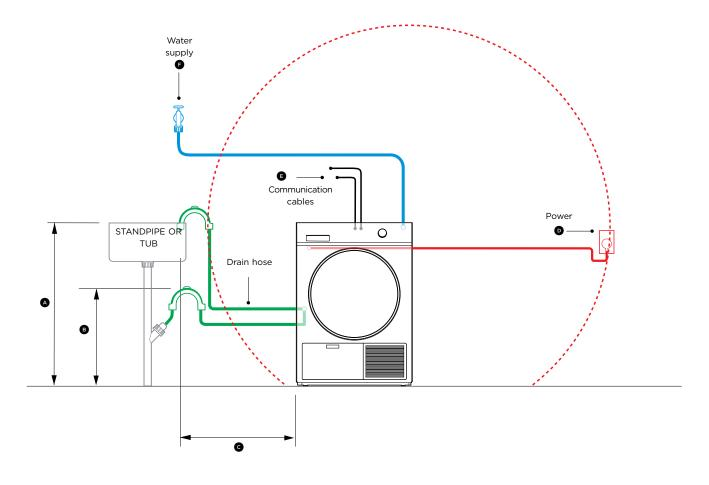
NOTES:

Connections may be located in an adjacent cabinet to either side of the washer Ensure power will remain accessible following install to allow access for any future product maintenance.

A washer and dryer without separate cold-water inlets shall be no more than 900mm apart in order to use steam cycles on the dryer.

Multiple product installation requires the design of water and power outlets according to local regulations.

LEFT-HAND SIDE



FRONT VIEW

Maximum Distance of Hose and Cords

Model nos:

Heat Pump Dryer with Display - DH9060HG1, DH9060H1

Product Dimensions	mm
Maximum standpipe or tub height	1000
with storage plinth	1200
Minimum standpipe or tub height	600
with storage plinth	800
© Maximum distance to standpipe when located on the left	1000
Maximum distance to standpipe when located on the right	400
Maximum power cord length from power outlet	1400
Maximum communication cable length between products	1300
Maximum length water supply	600

Specifications	
Electrical	
Supply	220 - 240 VAC, 50 Hz
Service	10 Amps
Outlet	3-prong grounding-type
Plumbing	
Supply	Hose set provided
Pressure	Max. 1MPa (150psi) Min. 50KPa (7psi); Min 6 litres/min

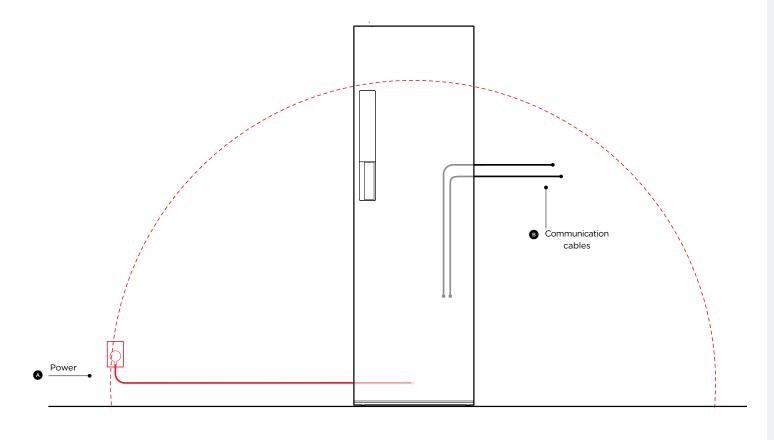
NOTES:

Connections may be located in an adjacent cabinet to either side of dryer

A washer and dryer without separate cold-water inlets shall be no more than 900mm apart.

Ensure power will remain accessible following install to allow access for any future product maintenance.

Multiple product installation requires the design of water and power outlets according to local regulations.



FRONT VIEW

Maximum Distance of Hose and Cords

Model nos:

Fabric Care Cabinet - FC1260HG1, FC1260H1

Product Dimensions		mm
A	Maximum power cord length from power outlet	1400
В	Maximum communication cable length between products	1300

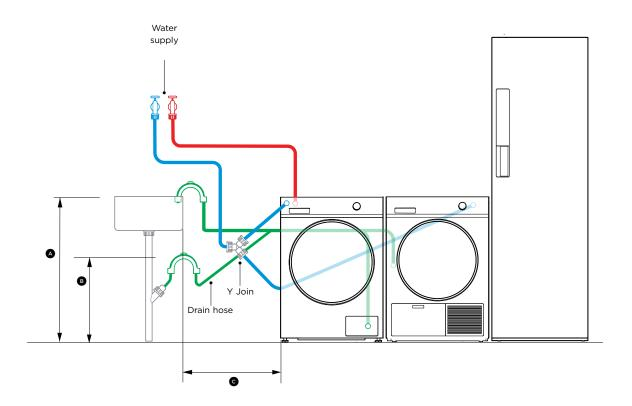
Specifications	
Electrical	
Supply	220 - 240 VAC, 50 Hz
Service	10 Amps
Outlet	3-prong grounding-type

NOTES

Connections may be located in an adjacent cabinet to either side of the cabinet $% \left(1\right) =\left(1\right) \left(1\right)$

Ensure power will remain accessible following install to allow access for any future product maintenance.

Multiple product installation requires the design of water and power outlets according to local regulations.



Maximum Distance of Water Supply and Drainage Hoses

Model nos:

Front Loader Washing Machine - WH1160HG1/WH1160H1 Heat Pump Dryer with Display - DH9060HG1, DH9060H1 Fabric Care Cabinet - FC1260HG1, FC1260H1

Product Dimensions	mm
Maximum standpipe or tub height	1000
with storage plinth	1200
Minimum standpipe or tub height	600
with storage plinth	800
© Maximum distance to standpipe from washer and dryer	400

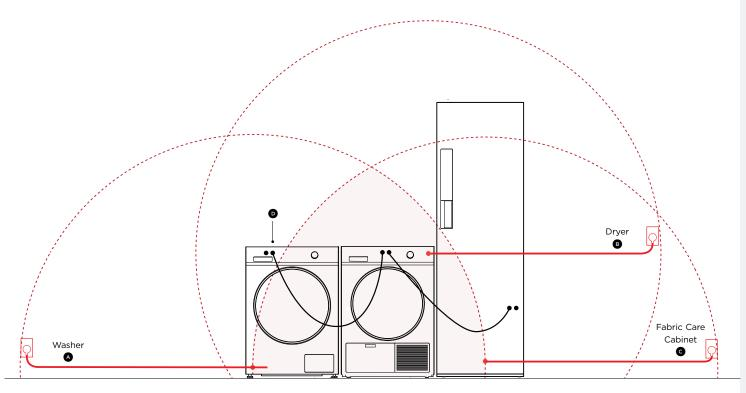
Specifications (per product)	
Electrical	
Supply	220 - 240 VAC, 50 Hz
Service	10 Amps
Outlet	3-prong grounding-type
Plumbing	
Supply	Hose set provided
Pressure	Max. 1MPa (150psi) Min. 50KPa (7psi); Min 6 litres/min

NOTES

Connections may be located in an adjacent cabinet to either side of dryer

A washer and dryer without separate cold-water inlets shall be no more than 900mm apart.

Multiple product installation requires the design of water and power outlets according to local regulations.



Maximum Distance of Power and Communication Cords

Model nos:

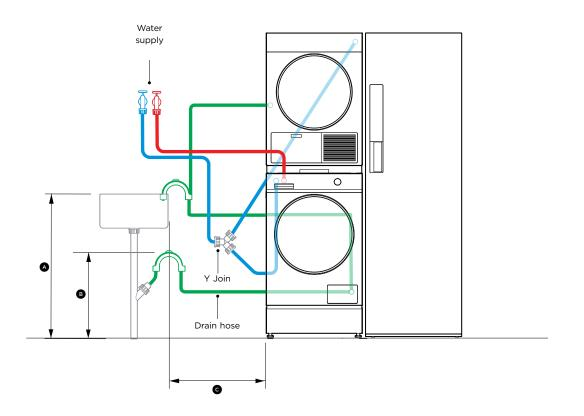
Front Loader Washing Machine - WH1160HG1/WH1160H1 Heat Pump Dryer with Display - DH9060HG1, DH9060H1 Fabric Care Cabinet - FC1260HG1, FC1260H1

Product Dimensions	mm
Maximum power cord length from power outlet	1400
Maximum power cord length from power outlet	1400
© Maximum power cord length from power outlet	1400
Maximum communication cable length between products	1300

NOTES:

Connections may be located in an adjacent cabinet to either side of dryer Ensure power will remain accessible following install to allow access for any future product maintenance.

Multiple product installation requires the design of water and power outlets according to local regulations.



Maximum Distance of Water Supply and Drainage Hoses

Model nos:

Front Loader Washing Machine - WH1160HG1/WH1160H1 Heat Pump Dryer Display-free - DH9060HLG1, DH9060HL1 Fabric Care Cabinet - FC1260HG1, FC1260H1 Stacking Kit - 99373/428159

Storage Plinth - FM2060SG1/FM2060S1

Product Dimensions	mm
Maximum standpipe or tub height	1000
with storage plinth	1200
Minimum standpipe or tub height	600
with storage plinth	800
© Maximum distance to standpipe from washer and dryer	400

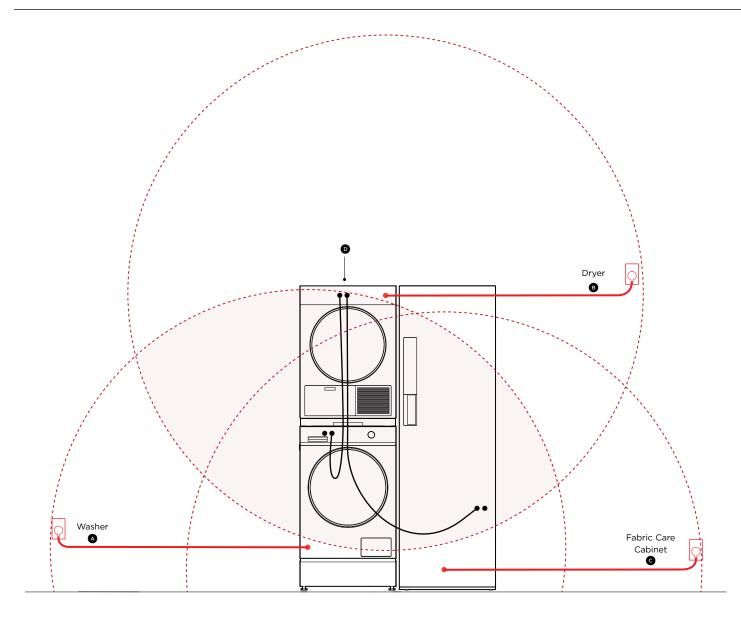
Specifications (per product)	
Electrical	
Supply	220 - 240 VAC, 50 Hz
Service	10 Amps
Outlet	3-prong grounding-type
Plumbing	
Supply	Hose set provided
Pressure	Max. 1MPa (150psi)
	Min. 50KPa (7psi);
	Min 6 litres/min

NOTES:

Connections may be located in an adjacent cabinet to either side of dryer

A washer and dryer without separate cold-water inlets shall be no more than 900mm apart.

Multiple product installation requires the design of water and power outlets according to local regulations.



Maximum Distance of Power and Communication Cords

Model nos:

Front Loader Washing Machine - WH1160HG1/WH1160H1 Heat Pump Dryer Display-free - DH9060HLG1, DH9060HL1 Fabric Care Cabinet - FC1260HG1, FC1260H1 Stacking Kit -99373/428159 Storage Plinth - FM2060SG1/FM2060S1

Maximum Cord Length	mm
Washer	1400
® Dryer	1400
© Fabric Care Cabinet	1400
© Communication Cables	1300

NOTES:

Connections may be located in an adjacent cabinet to either side of dryer Ensure power will remain accessible following install to allow access for any future product maintenance.

Multiple product installation requires the design of water and power outlets according to local regulations.